Volatile period

VN30 performance

The VN30 index formed the closing price at 1,107 pts. Relating to foreign trading activity, demand surged with net buy value was VND70bn, mainly driven by large buy orders on FPT, STB, and HPG.

VN30 Future chart: Retest 1,100 pts zone

Selling pressure is increasing, pushing the VN30F2311 to close below major MAs, retesting 1,100 pts zone and there is no place for the bullish swing to come back to the market. Major MAs are sloping downward, implying the active bearish momentum and the bullish move is completely ended. Selling pressure near 1,160 pts zone is active which needs time to fully consume, this area would be the solid congestion zone. The bullish swing is completely paused and long positions are not valid during this period. The current rebound phase is ended. Subsequent bearish candles have faded rebound phase and increase the risk for holding long positions. However, on Friday session, there is demand near MA200. Thus, traders should stay on the sidelines and wait for valid trading signal.

Technical strategy

The current rebound phase is ended. Subsequent bearish candles have faded rebound phase and increase the risk for holding long positions. However, on Friday session, there is demand near MA200. Thus, traders should stay on the sidelines and wait for valid trading signal.

Table 1. Future statistics (points, %, contraction)										
Close Price	% chg. Tra	ding Volume Op	en Interest	Fair Value	Expire Date					
1,106.9	(1.1)									
1,104.9	(1.1)	294,508	44,234	1,107	16/11/23					
1,105.9	(1.2)	737	1,067	1,109	21/12/23					
1,100.0	(1.2)	108	413	1,114	21/03/24					
1,093.4	(1.4)	35	41	1,120	20/06/24					
	Close Price 1,106.9 1,104.9 1,105.9 1,100.0	Close Price % chg. Trad 1,106.9 (1.1) 1,104.9 (1.1) 1,105.9 (1.2) 1,100.0 (1.2)	Close Price % chg. Trading Volume Op 1,106.9 (1.1) 1,104.9 (1.1) 294,508 1,105.9 (1.2) 737 1,100.0 (1.2) 108	Close Price % chg. Trading Volume Open Interest 1,106.9 (1.1) 1,104.9 (1.1) 294,508 44,234 1,105.9 (1.2) 737 1,067 1,100.0 (1.2) 108 413	Close Price % chg. Trading Volume Open Interest Fair Value 1,106.9 (1.1) 1,104.9 (1.1) 1,107 1,105.9 (1.2) 737 1,067 1,109 1,100.0 (1.2) 108 413 1,114					

Source: Bloomberg, KIS

Research Dept Researchdept@kisvn.vn

VN30 Future

Daily

24 Oct 2023

Figure 1. VN30 Generics hourly chart



Source: Bloomberg, KIS. Price is adjusted by Continuous Adjustment method

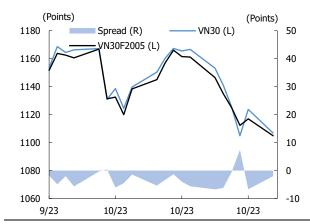


Figure 2. Basis spread

Source: Bloomberg, KIS

Figure 4. Open interest pattern

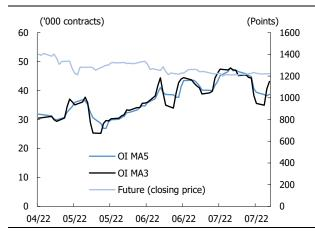
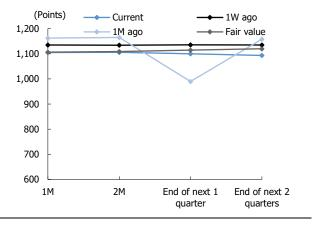


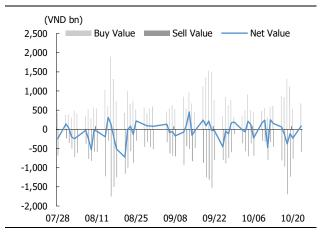


Figure 3. Future price curve



Source: Bloomberg, KIS

Figure 5. Daily foreign net buy / sell



Source: Bloomberg, KIS

Daily VN30 future

Table 2. VN30 constituent statistics

(VND bn, VND, %, x, '000 shares)

Quote	Name	Industry	Market Cap	Index Weight	Current Price	1D chg	PER	PBR	3M. Vol	Foreign Owned	52W High	52W Low
ACB	Asia Commercial Bank	Financials	84,672	6.43	21,800	(0.5)	5.9	1.35	8,097	30.0	24,400	15,565
BCM	Becamex IDC Corp.	Financials	65,826	0.24	63,600	(1.5)	191.4	3.89	239	2.3	86,000	61,700
BID	BIDV	Financials	203,859	0.73	40,300	(0.5)	10.0	1.86	1,413	17.2	49,500	29,300
BVH	Bao Viet Group	Financials	30,064	0.27	40,500	(1.2)	17.9	1.42	680	26.5	53,700	40,150
CTG	VietinBank	Information Technology	140,808	1.89	29,300	(0.3)	8.1	1.20	6,140	27.2	33,650	20,800
FPT	FPT Corp	Utilities	115,567	8.77	91,000	(2.0)	18.8	4.89	2,341	49.0	100,800	53,304
GAS	PetroVietnam Gas	Materials	185,117	0.83	80,600	(3.1)	14.5	2.80	653	2.4	100,000	76,333
GVR	Viet Nam Rubber Group	Financials	79,000	0.28	19,750	(3.7)	27.5	1.59	3,238	0.3	23,700	9,300
HDB	HDBank	Materials	50,620	3.16	17,500	(1.4)	6.3	1.31	5,811	19.8	18,050	11,348
HPG	Hoa Phat Group	Materials	139,555	6.85	24,000	(1.4)	7.1	1.43	26,474	24.9	29,400	11,800
MBB	MBBank	Financials	92,811	4.56	17,800	(0.8)	5.1	1.13	9,874	23.2	19,700	11,478
MSN	Masan Group	Consumer Staples	94,436	3.79	66,000	(4.3)	71.6	3.55	1,962	29.5	110,000	65,800
MWG	Mobile World Investment	Consumer Discretionary	62,890	4.21	43,000	(3.8)	40.3	2.71	7,373	47.6	59,300	35,250
PLX	Petrolimex	Real Estate	44,915	0.40	35,350	(0.1)	16.8	1.81	1,318	17.2	42,200	22,950
POW	PV Power	Real Estate	25,878	0.58	11,050	(1.3)	16.4	0.83	8,775	4.7	14,200	8,910
SAB	SABECO	Energy	86,958	0.85	67,800	(3.1)	19.8	3.59	537	61.9	101,500	67,500
SHB	SH Bank	Financials	37,275	2.66	10,300	(1.4)	8.1	0.78	18,783	6.2	13,600	6,072
SSB	SeABank	Utilities	60,852	3.26	24,800	1.4	17.7	2.20	1,335	0.1	31,300	23,075
SSI	SSI Securities Corp.	Consumer Staples	45,874	2.87	30,600	(2.2)	22.8	2.03	26,565	45	37,000	13,050
STB	Sacombank	Financials	55,991	5.00	29,700	(1.3)	8.2	1.34	21,812	23.3	33,700	14,050
тсв	Techcombank	Financials	108,683	6.31	30,900	(0.6)	6.1	0.90	5,299	22.5	36,150	19,300
ТРВ	TPBank	Financials	36,217	1.94	16,450	(0.3)	6.6	1.12	7,256	29.8	20,100	13,183
VCB	Vietcombank	Financials	472,278	4.64	84,500	(0.4)	14.6	3.11	1,248	23.5	93,700	55,716
VHM	Vinhomes	Financials	193,769	4.33	44,500	0.0	14.0	1.40	5,352	24.4	66,200	39,400
VIB	VIBBank	Real Estate	45,789	2.04	18,050	(1.6)	5.1	1.35	5,093	20.5	22,000	13,500
VIC	VinGroup	Real Estate	165,525	4.43	43,400	0.1	79.0	1.43	12,449	12.9	76,600	41,500
VJC	Vietjet Air	Industrials	56,057	2.50	103,500	(1.6)	30.1	3.77	990	17.5	118,000	92,900
VNM	Vinamilk	Consumer Staples	146,715	5.24	70,200	(2.9)	20.0	4.38	2,986	55.3	85,600	65,500
VPB	VPBank	Financials	141,949	8.83	21,050	(2.5)	13.7	1.35	17,437	13.8	23,150	13,650
VRE	Vincom Retail	Real Estate	59,080	2.11	26,000	(2.3)	16.2	1.67	5,291	33.4	32,000	21,400

Source: Bloomberg, KIS

Global Disclaimer

General

This research report and marketing materials for Vietnamese securities are originally prepared and issued by the Research Center of KIS Vietnam Securities Corp., an organization licensed with the State Securities Commission of Vietnam. The analyst(s) who participated in preparing and issuing this research report and marketing materials is/are licensed and regulated by the State Securities Commission of Vietnam in Vietnam only. This report and marketing materials are copyrighted and may not be copied, redistributed, forwarded or altered in any way without the consent of KIS Vietnam Securities Corp..

This research report and marketing materials are for information purposes only. They are not and should not be construed as an offer or solicitation of an offer to purchase or sell any securities or other financial instruments or to participate in any trading strategy. This research report and marketing materials do not provide individually tailored investment advice. This research report and marketing materials do not provide individually tailored investment advice. This research report and marketing materials do not take into account individual investor circumstances, objectives or needs, and are not intended as recommendations of particular securities, financial instruments or strategies to any particular investor. The securities and other financial instruments discussed in this research report and marketing materials may not be suitable for all investors. The recipient of this research report and marketing materials must make their own independent decisions regarding any securities or financial instruments mentioned herein and investors should seek the advice of a financial adviser. KIS Vietnam Securities Corp. does not undertake that investors will obtain any profits, nor will it share with investors any investment profits. KIS Vietnam Securities Corp., its affiliates, or their affiliates and directors, officers, employees or agents of each of them disclaim any and all responsibility or liability whatsoever for any loss (director consequential) or damage arising out of the use of all or any part of this report or its contents or otherwise arising in connection therewith. Information and opinions contained herein are subject to change without notice and may differ or be contrary to opinions expressed by other business areas or KIS Vietnam Securities Corp. The final investment decision is based on the client's judgment, and this research report and marketing materials cannot be used as evidence in any legal dispute related to investment decisions.

Country-specific disclaimer

United States: This report is distributed in the U.S. by Korea Investment & Securities America, Inc., a member of FINRA/SIPC, and is only intended for major U.S. institutional investors as defined in Rule 15a-6(a)(2) under the U.S. Securities Exchange Act of 1934. All U.S. persons that receive this document by their acceptance thereof represent and warrant that they are a major U.S. institutional investor and have not received this report under any express or implied understanding that they will direct commission income to Korea Investment & Securities, Co., Ltd. or its affiliates. Pursuant to Rule 15a-6(a)(3), any U.S. recipient of this document wishing to effect a transaction in any securities discussed herein should contact and place orders with Korea Investment & Securities America, Inc., which accepts responsibility for the contents of this report in the U.S. The securities described in this report may not have been registered under the U.S. Securities Act of 1933, as amended, and, in such case, may not be offered or sold in the U.S. or to U.S. person absent registration or an applicable exemption from the registration requirement.

United Kingdom: This report is not an invitation nor is it intended to be an inducement to engage in investment activity for the purpose of section 21 of the Financial Services and Markets Act 2000 of the United Kingdom ("FSMA"). To the extent that this report does constitute such an invitation or inducement, it is directed only at (i) persons who are investment professionals within the meaning of Article 19(5) of the Financial Services and Markets Act 2000 (Financial Promotion) Order 2005 (as amended) of the United Kingdom (the "Financial Promotion Order"); (ii) persons who fall within Articles 49(2)(a) to (d) ("high net worth companies, unincorporated associations etc.") of the Financial Promotion Order"; and (iii) any other persons to whom this report can, for the purposes of section 21 of FSMA, otherwise lawfully be made (all such persons to gether being referred to as "relevant persons"). Any investment or investment activity to which this report relates is available only to relevant persons who are not relevant persons must not act or rely on this report.

Hong Kong: This research report and marketing materials may be distributed in Hong Kong to institutional clients by Korea Investment & Securities Asia Limited (KISA), a Hong Kong representative subsidiary of Korea Investment & Securities Co., Ltd., and may not otherwise be distributed to any other party. KISA provides equity sales service to institutional clients in Hong Kong for Korean securities under its sole discretion, and is thus solely responsible for provision of the aforementioned equity selling activities in Hong Kong. All requests by and correspondence with Hong Kong investors involving securities discussed in this report and marketing materials must be effected through KISA, which is registered with The Securities & Futures Commission (SFC) of Hong Kong. Korea Investment & Securities Co., Ltd. is not a registered financial institution under Hong Kong SFC.

Singapore: This report is provided pursuant to the financial advisory licensing exemption under Regulation 27(1)(e) of the Financial Advisers Regulation of Singapore and accordingly may only be provided to persons in Singapore who are "institutional investors" as defined in Section 4A of the Securities and Futures Act, Chapter 289 of Singapore. This report is intended only for the person to whom Korea Investment & Securities Co., Ltd. has provided this report and such person may not send, forward or transmit in any way this report or any copy of this report to any other person. Please contact Korea Investment & Securities Singapore Pte Ltd in respect of any matters arising from, or in connection with, the analysis or report (Contact Number: 65 6501 5600).

Copyright © 2023 KIS Vietnam Securities Corp. All rights reserved. No part of this report may be reproduced or distributed in any manner without permission of KIS Vietnam Securities Corp.