Fund Flow Weekly 6 Jun 2023

Outflow keeps being active

Vietnam foreign flow

Selling pressure from foreign investors remained at a high level. The net selling value was USD54mn.

Particularly, foreign selling activity kept spreading to Financials and Consumer Staples sector due to large sell order on EIB, VPB, and VNM. Selling pressure also focused on Materials, HPG and NKG were divested the most. On the contrary, foreign demand was absorbed by Information Technology and Consumer Discretionary sector the most, thanks to the solid buying activity on FPT, DGW, and FRT.

South East Asia ETF flow

Outflow was active at SEA, net outflow was USD11mn. Particularly, the inflow was faded and outflow occurred due to the slowdown of demand across Malaysia's and Philippines's major ETFs while other countries such as Vietnam and Thailand experienced the divestment. On the other hand, demand reversed and increased strongly on major ETFs in Indonesia.

Selling pressure to withdraw capital increased in Vietnam with a net outflow of UDS9mn. The outflow was mainly driven by the divestment across VFMVN DIAMOND ETF (USD8mn). Besides, other funds such as SSIAM VNFIN LEAD ETF, MAFM VN30 ETF, and VFMVN30 ETF FUND were still experienced the outflow, but the divestment pressure has decreased significantly compared to last week. Other major ETFs such as X FTSE VIETNAM SWAP, VANECK VIETNAM ETF, PREMIA MSCI VIETNAM, FUBON FTSE VIETNAM ETF, and KIM GROWTH VN30 ETF kept experiencing a lack of interest or being divested. The flow of money across Vietnam is still weak and there is a high probability for outflow to continue or increase in upcoming weeks.

Table 1. Vietnam ETF net flow

Name	Turno	Total AUM NAV/share			% 1W chg % Premium		Net Fund Flow (USDmn)			
Name	Туре	(USDmn)	(USD)	(USD)			1W	1M	6M	1Y
X FTSE VIETNAM SWAP	Swap ETF	334.1	26.7	27.1	1.3	1.2	0.0	0.8	59.2	101.3
VFMVN30 ETF FUND	ETF	351.2	0.8	0.8	2.4	1.8	(0.8)	(16.2)	(2.8)	1.3
VANECK VIETNAM ETF	ETF	514.1	12.7	12.9	3.4	0.9	0.0	(3.0)	95.0	171.1
SSIAM VNX50 ETF	ETF	6.2	0.7	0.7	(2.7)	5.0	0.0	0.0	(2.3)	(3.3)
PREMIA MSCI VIETNAM	ETF	16.0	7.7	7.7	(0.2)	(0.2)	0.0	0.0	0.3	(1.1)
SSIAM VNFIN LEAD	ETF	166.6	0.7	0.7	3.5	3.2	(0.2)	(1.2)	5.6	38.3
VFMVN DIAMOND ETF	ETF	774.2	1.0	1.0	2.1	(1.1)	(8.0)	(17.2)	1.9	132.1
VINACAPITAL VN100 ETF	ETF	10.7	0.6	0.6	2.0	2.1	0.0	0.0	0.0	1.4
SSIAM VN30 ETF	ETF	4.1	0.6	0.6	(1.2)	(0.3)	0.0	0.1	1.1	1.1
MAFM VN30 ETF	ETF	16.3	0.5	0.5	2.2	3.0	(0.2)	(0.1)	(0.8)	(6.6)
FUBON FTSE VIETNAM ETF	ETF	826.1	0.4	0.4	0.6	(0.3)	0.0	1.1	158.2	455.7
KIM GROWTH VN30 ETF	ETF	13.0	0.3	0.3	2.0	1.9	0.0	0.0	(2.9)	11.7

Source: Bloomberg, KIS

Analysts who prepared this report are registered as research analysts in Vietnam but not in any other jurisdiction, including the U.S. PLEASE SEE ANALYST CERTIFICATIONS AND IMPORTANT DISCLOSURES & DISCLAIMERS AT THE END OF THIS REPORT.

Research Dept

Researchdept@kisvn.vn

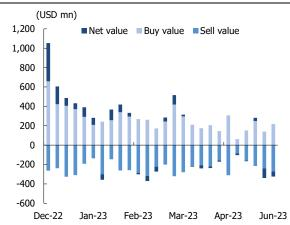
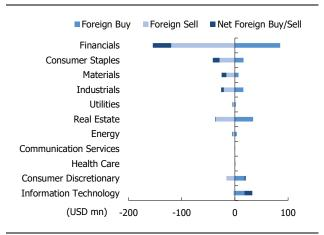


Figure 1. Weekly net foreign buy/sell

Source: FiinPro, KIS

Figure 3. Net buy/sell by sector

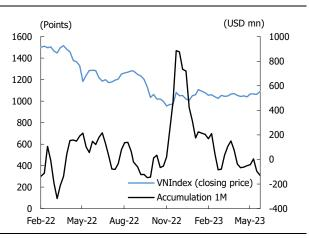


Source: Bloomberg, FiinPro, KIS

Table 2. Top 10 foreign net buys			(VND, %WoW, USD mn)			
Ticker	Sector	Price	% Chg	Buy	Sell	Net
FPT	IT	83,800	0.8	15.2	2.0	13.2
VIC	Real Estate	52,000	0.0	9.4	3.4	6.0
SSI	Financials	24,100	6.9	7.1	2.9	4.2
KBC	Real Estate	28,650	6.1	3.8	1.1	2.8
BID	Financials	44,700	3.0	5.8	3.7	2.1
FRT	Cons Discretionary	66,000	4.8	3.3	1.2	2.1
VCB	Financials	94,900	3.2	10.5	8.5	2.0
DGW	IT	37,350	12.8	2.5	0.8	1.7
VND	Financials	18,300	14.7	3.8	2.3	1.5
VCI	Financials	35,000	2.9	1.7	0.5	1.2

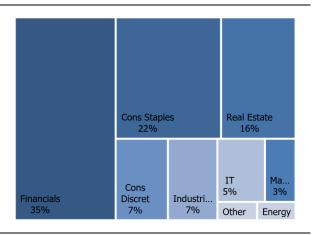
Source: FiinPro, KIS





Source: FiinPro, KIS

Figure 4. Foreign holdings by sector



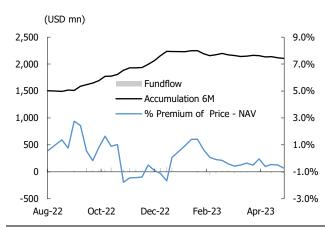
Source: Bloomberg, FiinPro, KIS

Table 3. Top 10 foreign net sells (VND, %WoW, USD mn)

Ticker	Sector	Price	% Chg	Buy	Sell	Net
EIB	Financials	21,200	8.4	3.0	38.1	(35.2)
VNM	Cons Staples	65,900	(1.8)	9.0	17.6	(8.6)
VPB	Financials	19,850	3.7	0.5	6.3	(5.9)
NVL	Real Estate	13,850	6.9	2.0	6.9	(4.9)
VRE	Real Estate	27,100	(2.2)	7.0	10.6	(3.6)
NLG	Real Estate	32,450	2.0	1.0	4.4	(3.3)
HPG	Materials	21,600	2.4	4.1	7.4	(3.2)
NKG	Materials	15,850	7.8	0.2	3.1	(2.9)
НАН	Industrials	40,050	2.2	0.0	2.8	(2.8)
FUEVFVND		22,820	2.3	6.5	9.3	(2.8)

Source: FiinPro, KIS

Figure 5. Weekly ETF net flow to SEA



Source: Bloomberg. Note: SEA includes Indonesia, Malaysia, Philippines, Singapore, Thailand and Vietnam

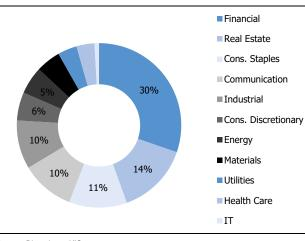


Figure 7. ETF focus by sector

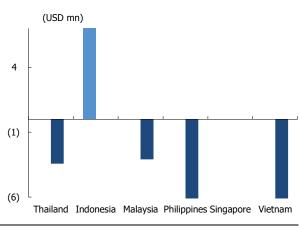


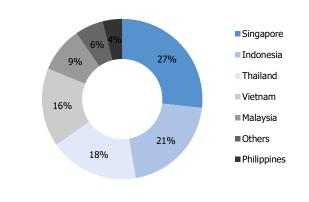
Figure 6. ETF net flow by country

Source: Bloomberg, KIS

Source: Bloomberg, KIS

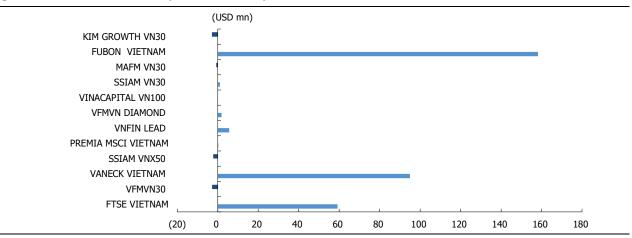


Figure 8. ETF focus by country



Source: Bloomberg, KIS

Figure 9. Vietnam ETF net flow (6M accumulated)



Source: Bloomberg, KIS

Weekly fund flow

Table 4. ETFs investing in Southeast Asia markets

(USD mn)

Ticker	Name	AUM	Fund focus	
1 2810 HK Equity	Premia Dow Jones Emerging Asea	50	ASEAN Countries	
2 9810 HK Equity	Premia Dow Jones Emerging Asea	50	ASEAN Countries	
3 ASEA US Equity	Global X FTSE Southeast Asia E	46	ASEAN Countries	
4 ASEAN SP Equity	CIMB FTSE ASEAN 40	8	ASEAN Countries	
5 3099 HK Equity	Xtrackers MSCI Indonesia Swap	90	Indonesia	
6 EIDO US Equity	iShares MSCI Indonesia ETF	525	Indonesia	
7 H4ZT GR Equity	HSBC MSCI INDONESIA UCITS ETF		Indonesia	
8 IDX US Equity	VanEck Vectors Indonesia Index		Indonesia	
9 INDO FP Equity	Lyxor MSCI Indonesia UCITS ETF		Indonesia	
10 R/LQ45X IJ Equity	Premier ETF LQ-45		Indonesia	
	Premier ETF Indonesia Consumer		Indonesia	
	Premier ETF Indonesia Financia		Indonesia	
2 XIIF IJ Equity				
13 XIIT IJ Equity	Premier ETF IDX30		Indonesia	
14 XIJI IJ Equity	Premier ETF Syariah JII		Indonesia	
5 XISC IJ Equity	Premier ETF Indonesia State-Ow		Indonesia	
6 XISI IJ Equity	Premier ETF SMINFRA18		Indonesia	
7 XISR IJ Equity	Premier ETF Sri Kehati	56	Indonesia	
18 XMID LN Equity	Xtrackers MSCI Indonesia Swap	72	Indonesia	
19 XPDV IJ Equity	Pinnacle CORE High Dividend ET	1	Indonesia	
20 XPLC IJ Equity	Pinnacle Indonesia Large-Cap E	1	Indonesia	
21 XPLQ IJ Equity	Pinnacle Enhanced Liquid ETF	3	Indonesia	
2 1560 JP Equity	NEXT FUNDS FTSE Bursa Malaysia	4	Malaysia	
3 3082 HK Equity	Xtrackers MSCI Malaysia UCITS	41	Malaysia	
4 EWM US Equity	iShares MSCI Malaysia ETF	216	Malaysia	
25 FBM30 MK Equity	FTSE BURSA MALAYSIA KLCI ETF F		Malaysia	
6 H4ZV GR Equity	HSBC MSCI MALAYSIA UCITS ETF		Malaysia	
7 MAL FP Equity	Lyxor MSCI Malaysia UCITS ETF		Malaysia	
8 XCS3 GR Equity	Xtrackers MSCI Malaysia UCITS		Malaysia	
9 3016 HK Equity	Xtrackers MSCI Philippines UCI		Philippines	
80 EPHE US Equity	iShares MSCI Philippines ETF		Philippines	
31 FMETF PM Equity	First Metro Philippine Equity		Philippines	
32 XPQP GR Equity	Xtrackers MSCI Philippines UCI		Philippines	
33 3065 HK Equity	Xtrackers MSCI Singapore UCITS		Singapore	
34 316300 KS Equity	KIM KINDEX Singapore REITs ETF		Singapore	
5 342140 KS Equity	KIM KINDEX Morningstar Singapo	2	Singapore	
6 DBSSTI SP Equity	Nikko AM Singapore STI ETF	29	Singapore	
7 EWS US Equity	iShares MSCI Singapore ETF	494	Singapore	
8 SINGINC SP Equity	Phillip SING Income ETF	45	Singapore	
9 SREITS SP Equity	Lion-Phillip S-REIT ETF	237	Singapore	
0 STTF SP Equity	SPDR Straits Times Index ETF	1,107	Singapore	
1 XBAS GR Equity	Xtrackers MSCI Singapore UCITS	42	Singapore	
2 1559 JP Equity	NEXT FUNDS Thai Equity SET50 E	5	Thailand	
3 1DIV TB Equity	ThaiDEX SET High Dividend ETF		Thailand	
4 3092 HK Equity	Xtrackers MSCI Thailand UCITS		Thailand	
5 BMSCG TB Equity	BCAP Mid Small CG ETF		Thailand	
6 BSET100 TB Equity	BCAP SET100 ETF		Thailand	
7 BMSCITH TB Equity	BCAP MSCI Thailand ETF		Thailand	
1, 2			Thailand	
8 EBANK TB Equity	KTAM SET Banking ETF Tracker			
9 ECOMM TB Equity	KTAM SET Commerce ETF Tracker		Thailand	
50 EFOOD TB Equity	KTAM SET Food and Beverage ETF		Thailand	
51 EICT TB Equity	KTAM SET ICT ETF Tracker		Thailand	
52 ENGY TB Equity	MTrack Energy ETF		Thailand	
53 ENY TB Equity	KTAM SET Energy ETF Tracker	1	Thailand	
54 ESET50 TB Equity	KTAM SET50 ETF Tracker	0	Thailand	
55 TDEX TB Equity	ThaiDEX SET50 ETF	107	Thailand	
56 TH100 TB Equity	ThaiDEX SET100 ETF	0	Thailand	
57 THA FP Equity	Lyxor MSCI Thailand UCITS ETF	17	Thailand	

Weekly fund flow

59 XCS4 GR Equity	Xtrackers MSCI Thailand UCITS	77	Thailand
60 2804 HK Equity	Premia MSCI Vietnam ETF	16	Vietnam
61 E1VFVN30 VN Equity	VFMVN30 ETF Fund	351	Vietnam
62 FUESSV50 VN Equity	SSIAM VNX50 ETF	6	Vietnam
63 VNM US Equity	VanEck Vectors Vietnam ETF	514	Vietnam
64 XFVT GR Equity	Xtrackers FTSE Vietnam Swap UC	334	Vietnam
65 FUESSVFL VN Equity	SSIAM VNFIN LEAD ETF	167	Vietnam
66 FUEVFVND VN Equity	VFMVN DIAMOND ETF	774	Vietnam
67 FUEVN100 VN Equity	VINACAPITAL VN100 ETF	11	Vietnam
68 FUESSV30 VN Equity	SSIAM VN30 ETF	4	Vietnam
69 FUEMAV30 VN Equity	MAFM VN30 ETF	16	Vietnam
70 00885 TT Equity	FUBON FTSE VIETNAM ETF	826	Vietnam
71 FUEKIV30 VN EQUITY	KIM GROWTH VN30 ETF	13	Vietnam

Source: Bloomberg, KIS

Global Disclaimer

General

This research report and marketing materials for Vietnamese securities are originally prepared and issued by the Research Center of KIS Vietnam Securities Corp., an organization licensed with the State Securities Commission of Vietnam. The analyst(s) who participated in preparing and issuing this research report and marketing materials is/are licensed and regulated by the State Securities Commission of Vietnam in Vietnam only. This report and marketing materials are copyrighted and may not be copied, redistributed, forwarded or altered in any way without the consent of KIS Vietnam Securities Corp..

This research report and marketing materials are for information purposes only. They are not and should not be construed as an offer or solicitation of an offer to purchase or sell any securities or other financial instruments or to participate in any trading strategy. This research report and marketing materials do not provide individually tailored investment advice. This research report and marketing materials do not take into account individual investor circumstances, objectives or needs, and are not intended as recommendations of particular securities, financial instruments or strategies to any particular investor. The securities and other financial instruments discussed in this research report and marketing materials may not be suitable for all investors. The recipient of this research report and marketing materials must make their own independent decisions regarding any securities or financial instruments mentioned herein and investors should seek the advice of a financial adviser. KIS Vietnam Securities Corp. does not undertake that investors will obtain any profits, nor will it share with investors any investment profits. KIS Vietnam Securities Corp., its affiliates, or their affiliates and directors, officers, employees or agents of each of them disclaim any and all responsibility or liability whatsoever for any loss (director consequential) or damage arising out of the use of all or any part of this report or its contents or otherwise arising in connection therewith. Information and opinions contained herein are subject to change without notice and may differ or be contrary to opinions expressed by other business areas or KIS Vietnam Securities Corp. The final investment decision is based on the client's judgment, and this research report and marketing materials cannot be used as evidence in any legal dispute related to investment decisions.

Country-specific disclaimer

United States: This report is distributed in the U.S. by Korea Investment & Securities America, Inc., a member of FINRA/SIPC, and is only intended for major U.S. institutional investors as defined in Rule 15a-6(a)(2) under the U.S. Securities Exchange Act of 1934. All U.S. persons that receive this document by their acceptance thereof represent and warrant that they are a major U.S. institutional investor and have not received this report under any express or implied understanding that they will direct commission income to Korea Investment & Securities, Co., Ltd. or its affiliates. Pursuant to Rule 15a-6(a)(3), any U.S. recipient of this document wishing to effect a transaction in any securities discussed herein should contact and place orders with Korea Investment & Securities America, Inc., which accepts responsibility for the contents of this report in the U.S. The securities described in this report may not have been registered under the U.S. Securities Act of 1933, as amended, and, in such case, may not be offered or sold in the U.S. or to U.S. person absent registration or an applicable exemption from the registration requirement.

United Kingdom: This report is not an invitation nor is it intended to be an inducement to engage in investment activity for the purpose of section 21 of the Financial Services and Markets Act 2000 of the United Kingdom ("FSMA"). To the extent that this report does constitute such an invitation or inducement, it is directed only at (i) persons who are investment professionals within the meaning of Article 19(5) of the Financial Services and Markets Act 2000 (Financial Promotion) Order 2005 (as amended) of the United Kingdom (the "Financial Promotion Order"); (ii) persons who fall within Articles 49(2)(a) to (d) ("high net worth companies, unincorporated associations etc.") of the Financial Promotion Order"; (iii) any other persons to whom this report can, for the purposes of section 21 of FSMA, otherwise lawfully be made (all such persons to gether being referred to as "relevant persons"). Any investment or investment activity to which this report relates is available only to relevant persons who are not relevant persons must not act or rely on this report.

Hong Kong: This research report and marketing materials may be distributed in Hong Kong to institutional clients by Korea Investment & Securities Asia Limited (KISA), a Hong Kong representative subsidiary of Korea Investment & Securities Co., Ltd., and may not otherwise be distributed to any other party. KISA provides equity sales service to institutional clients in Hong Kong for Korean securities under its sole discretion, and is thus solely responsible for provision of the aforementioned equity selling activities in Hong Kong. All requests by and correspondence with Hong Kong investors involving securities discussed in this report and marketing materials must be effected through KISA, which is registered with The Securities & Futures Commission (SFC) of Hong Kong. Korea Investment & Securities Co., Ltd. is not a registered financial institution under Hong Kong's SFC.

Singapore: This report is provided pursuant to the financial advisory licensing exemption under Regulation 27(1)(e) of the Financial Advisers Regulation of Singapore and accordingly may only be provided to persons in Singapore who are "institutional investors" as defined in Section 4A of the Securities and Futures Act, Chapter 289 of Singapore. This report is intended only for the person to whom Korea Investment & Securities Co., Ltd. has provided this report and such person may not send, forward or transmit in any way this report or any copy of this report to any other person. Please contact Korea Investment & Securities Singapore Pte Ltd in respect of any matters arising from, or in connection with, the analysis or report (Contact Number: 65 6501 5600).

Copyright © 2023 KIS Vietnam Securities Corp. All rights reserved. No part of this report may be reproduced or distributed in any manner without permission of KIS Vietnam Securities Corp.