

Covered warrant

4 Apr 2023

Covered warrant market is more active

Market overview

Last week, trading volume dropped, recording at 60mn shares, down 20% WoW. However, trading value remained at high level, recording at VND38bn due to the active rebound phase across the major market. With trading value by underlying asset, covered warrants which have STB, HPG, and VPB attracted the most of trading interest, recording nearly 60% of total trading volume. By tickers, CSTB2225 (+11.9%), CVPB2214 (-2.1%), and CHPG2225 (+1.5%) attracted the most trading interest.

Foreign trading activity

With foreign trading activity, supply faded demand with net sell value was VND1.0bn. By underlying asset, covered warrants which have VRE as the underlying asset absorbed the highest trading value from foreigners, accounting for 66% of foreign trading volume, followed by HPG and POW.

By tickers, CMWG2205 (+1.7%), CFPT2213, and CMWG2214 attracted most of foreign demand whilst large sell orders were placed on CVRE2219 (+15.4%), CHPG2227 (+2.5%), and CVIB2201 (+5.3%).

Note: The covered warrant market is commonly used for short-term trading which means volatility level is extremely high. Notably, covered warrant has the positive correlation with its underlying, the short-term fluctuation in the underlying price could lead to the big move in covered warrant.

Figure 1. CW trading value by underlying asset

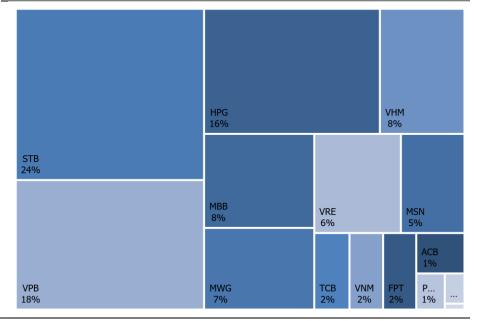


Table 1. Weekly market overview

Number of CW	62
Trading volume (share mn)	60
Trading value (VND bn)	38
Increasing CW	31
Decreasing CW	9
Unchanged CW	7

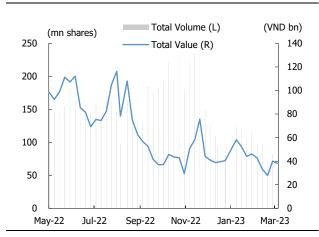
Source: Fiinpro, KIS

Source: FiinPro, KIS

KIS Research

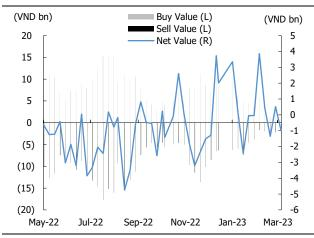
Researchdept@kisvn.vn

Figure 2. CW trading value and volume



Source: FiinPro, KIS

Figure 3. Weekly net foreign buy/sell



Source: FiinPro, KIS

Table 3. Top 10 foreign net buys

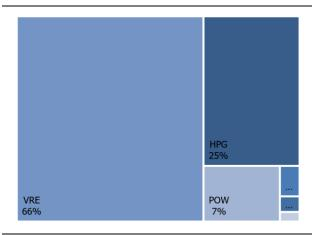
Ticker	Last Trading Date	Price	% Chg	Buy	Sell	Net
CMWG2215	01/11/2023	590	1.7	1.2	-	1.2
CFPT2213	05/09/2023	1,220	-	1.0	-	1.0
CMWG2214	05/09/2023	380	-	0.4	-	0.4

 Table 2. Top 10 trading value
 (VND, %WoW, VND bn)

Ticker	Last Trading Date	Price	% Chg	Trading value
CSTB2225	01/11/2023	4,030	11.9	5.3
CVPB2214	05/09/2023	1,410	(2.1)	4.1
CHPG2225	06/06/2023	1,360	1.5	2.9
CSTB2224	05/09/2023	3,950	11.6	2.7
CHPG2227	01/11/2023	2,050	2.5	2.1
CMSN2215	05/09/2023	410	(4.7)	1.6
CVPB2212	31/08/2023	440	(4.3)	1.2
CMBB2214	05/09/2023	1,670	5.7	1.0
CVHM2216	31/08/2023	260	36.8	1.0
CMBB2213	06/06/2023	790	5.3	0.9

Source: FiinPro, KIS

Figure 4. Foreign trading by underlying asset



Source: FiinPro, KIS

(VND, %WoW, VND bn)

Table 4. Top 10 foreign net sells

(VND, %WoW, VND bn)

Ticker	Last Trading Date	Price	% Chg	Buy	Sell	Net
CVRE2219	06/06/2023	600	15.4	27	174	(147)
CHPG2227	01/11/2023	2,050	2.5	-	75	(75)
CVIB2201	05/09/2023	2,380	5.3	-	11	(11)
CPOW2209	10/04/2023	20	0.0	10	13	(3)
CMBB2214	05/09/2023	1,670	5.7	-	2	(2)

Source: FiinPro, KIS Source: FiinPro, KIS

Table 5. Covered warrant statistic by VN30 constituent

(VND bn, %, Shares)

Underlying asset	Name	Industry	Market Cap	Foreign ownership	CW number	CW market cap	CW trading value	CW trading volume
ACB	Asia Commercial Bank	Financials	84,436	30.0	3	17	0.5	925,200
BCM	Becamex IDC Corp.	Real Estate	85,802	2.8	-	-	-	-
BID	BIDV	Financials	233,704	17.3	-	-	-	-
BVH	Bao Viet Group	Financials	35,966	27.4	-	-	-	-
CTG	VietinBank	Financials	140,328	28.1	-	-	-	-
FPT	FPT Corp	Information Technology	86,775	49.0	8	37	0.6	1,193,100
GAS	PetroVietnam Gas	Utilities	195,223	3.0	-	-	-	-
GVR	Viet Nam Rubber Group	Materials	62,000	0.5	-	-	-	-
HDB	HDBank	Financials	48,419	19.0	-	-	-	-
HPG	Hoa Phat Group	Materials	120,948	23.6	9	80	5.6	3,702,900
MBB	MBBank	Financials	82,745	23.2	8	44	2.6	3,665,392
MSN	Masan Group	Consumer Staples	110,766	30.4	2	4	1.6	3,955,900
MWG	Mobile World Investment	Consumer Discretionary	56,413	49.0	6	8	2.3	7,471,700
NVL	Novaland	Real Estate	24,766	6.1	-	-	-	-
PDR	Phat Dat Real Estate	Real Estate	8,396	3.0	-	-	-	-
PLX	Petrolimex	Energy	47,584	17.8	-	-	-	-
POW	PV Power	Utilities	30,913	7.8	2	2	0.3	2,794,800
SAB	SABECO	Consumer Staples	118,445	62.6	-	-	-	-
SSI	SSI Securities Corp.	Financials	32,231	44.3	-	-	-	-
STB	Sacombank	Financials	49,393	28.1	5	103	8.1	2,369,700
ТСВ	Techcombank	Financials	99,714	22.5	6	32	0.7	1,212,000
ТРВ	TPBank	Financials	35,115	30.0	1	3	0.0	45,000
VCB	Vietcombank	Financials	432,552	23.6	-	-	-	-
VHM	Vinhomes	Real Estate	224,250	24.3	5	22	2.7	8,838,100
VIB	VIBBank	Financials	45,104	20.5	2	19	0.2	76,900
VIC	VinGroup	Real Estate	209,766	12.8	-	-	-	-
VJC	Vietjet Air	Industrials	56,923	17.5	-	-	-	-
VNM	Vinamilk	Consumer Staples	155,493	55.7	2	16	0.7	518,500
VPB	VPBank	Financials	141,313	17.6	5	22	6.2	9,339,900
VRE	Vincom Retail	Real Estate	67,147	33.1	6	23	2.2	4,515,800

Source: Bloomberg, Fiinpro, KIS

CW: Covered warrant

Table 6. Trading Covered warrant on HSX

(VND, %)

	Covered	Warran			Underlyi	Underlying asset			Time to	Last Trading
lo CW Code	Executive ratio	Issue price	Closing price	Underlying	Exercise price	Breakeven	_	% Premium	maturity	Date
1 CVNM2211	5.89460 : 1	2,500	1,550	VNM	66,806	75,943	74,400	(1.74)	44	02/06/2023
2 CHPG2225	3.00000 : 1	1,550	1,410	HPG	17,000	21,230	20,800	(1.93)	44	02/06/2023
3 CFPT2212	10.00000 : 1	1,870	1,190	FPT	70,000	81,900	79,100	(2.98)	44	02/06/2023
4 CVRE2219	3.00000 : 1	1,050	620	VRE	29,000	30,860	29,550	(4.37)	44	02/06/2023
5 CPOW2210	1.00000 : 1	1,870	960	POW	13,000	13,960	13,200	(5.09)	44	02/06/2023
6 CMBB2213	3.00000 : 1	1,550	820	MBB	17,000	19,460	18,250	(5.96)	44	02/06/2023
7 CTCB2214	3.00000 : 1	2,470	1,050	TCB	27,000	30,150	28,350	(6.53)	44	02/06/2023
8 CVPB2214	4.00000 : 1	1,100	1,420	VPB	17,000	22,680	21,050	(7.36)	109	01/09/2023
9 CSTB2303	2.00000 : 1	4,500	3,120	STB	22,000	28,240	26,200	(8.14)	156	07/11/2023
10 CSTB2224	2.00000 : 1	2,700	4,150	STB	20,000	28,300	26,200	(8.34)	109	01/09/2023
11 CFPT2213	10.00000 : 1	1,800	1,300	FPT	74,500	87,500	79,100	(9.19)	109	01/09/2023
12 CACB2208	4.00000 : 1	1,400	1,440	ACB	21,500	27,260	25,000	(9.24)	109	01/09/2023
13 CMBB2301	4.00000 : 1	1,170	1,010	MBB	16,300	20,340	18,250	(10.03)	59	23/06/2023
14 CHPG2301	2.00000 : 1	1,970	2,080	HPG	19,000	23,160	20,800	(10.10)	59	23/06/2023
15 CSTB2225	2.00000 : 1	2,900	4,270	STB	20,500	29,040	26,200	(10.68)	150	30/10/2023
16 CHPG2306	3.00000 : 1	1,380	1,110	HPG	20,000	23,330	20,800	(10.76)	156	07/11/2023
17 CMBB2214	2.00000 : 1	2,400	1,800	MBB	17,000	20,600	18,250	(11.17)	109	01/09/2023
18 CVHM2218	6.00000 : 1	1,650	380	VHM	54,000	56,280	51,500	(11.17)	44	02/06/2023
19 CHPG2226	2.00000 : 1	2,300	2,040	HPG	19,500	23,580	20,800	(11.70)	109	01/09/2023
20 CTPB2301	2.70360 : 1	1,000	680	TPB	23,431	25,269	22,200	, ,	89	04/08/2023
			1,460	FPT				(12.27)		
21 CFPT2214	10.00000 : 1	1,900	,		76,000	90,600	79,100	(12.30)	150	30/10/2023
22 CVRE2216	4.00000 : 1	1,650	670	VRE	31,000	33,680	29,550	(12.38)	106	29/08/2023
23 CVIB2201	1.91380 : 1	2,400	2,500	VIB	19,616	24,401	21,400	(12.42)	109	01/09/2023
24 CVPB2302	2.00000 : 1	2,400	2,710	VPB	18,600	24,020	21,050	(12.53)	95	14/08/2023
25 CMBB2302	2.00000 : 1	1,350	890	MBB	19,400	21,180	18,250	(13.60)	59	23/06/2023
26 CVRE2220	4.00000 : 1	2,100	1,050	VRE	30,000	34,200	29,550	(13.71)	109	01/09/2023
27 CTCB2215	4.00000 : 1	1,700	1,540	TCB	26,500	32,660	28,350	(13.72)	109	01/09/2023
28 CVNM2212	7.85950 : 1	2,200	820	VNM	80,560	87,005	74,400	(14.23)	109	01/09/2023
29 CVPB2301	4.00000 : 1	1,000	1,180	VPB	19,800	24,520	21,050	(14.31)	125	25/09/2023
30 CACB2301	2.00000 : 1	1,300	620	ACB	27,700	28,940	25,000	(14.51)	89	04/08/2023
31 CFPT2301	6.00000 : 1	2,240	1,520	FPT	84,000	93,120	79,100	(14.67)	59	23/06/2023
32 CMBB2215	2.00000 : 1	2,500	1,800	MBB	18,000	21,600	18,250	(15.28)	150	30/10/2023
33 CFPT2303	10.00000 : 1	1,510	780	FPT	86,000	93,800	79,100	(15.29)	156	07/11/2023
34 CSTB2302	2.00000 : 1	1,700	1,250	STB	28,200	30,700	26,200	(15.50)	89	04/08/2023
35 CMBB2303	2.00000 : 1	1,100	450	MBB	20,800	21,700	18,250	(15.67)	89	04/08/2023
36 CHPG2227	2.00000 : 1	2,400	2,110	HPG	20,500	24,720	20,800	(15.78)	150	30/10/2023
37 CFPT2210	10.00000 : 1	2,350	470	FPT	90,000	94,700	79,100	(16.09)	106	29/08/2023
38 CHPG2302	2.00000 : 1	2,120	2,420	HPG	20,000	24,840	20,800	(16.18)	125	25/09/2023
39 CVRE2301	4.00000 : 1	1,900	1,410	VRE	29,700	35,340	29,550	(16.50)	74	14/07/2023
40 CHPG2305	2.00000 : 1	1,700	870	HPG	23,200	24,940	20,800	(16.52)	89	04/08/2023
41 CTCB2216	4.00000 : 1	1,800	1,610	TCB	27,500	33,940	28,350	(16.97)	150	30/10/2023
42 CSTB2301	3.00000 : 1	2,500	1,740	STB	26,400	31,620	26,200	(17.96)	74	14/07/2023
43 CVIB2301	1.91380 : 1	1,700	700	VIB	24,841	26,181	21,400	(18.37)	89	04/08/2023
44 CVPB2212	2.66420 : 1	1,700	450	VPB	24,644	25,843	21,050	(18.70)	106	29/08/2023
45 CFPT2302	10.00000 : 1	2,300	1,300	FPT	85,000	98,000	79,100	(18.92)	95	14/08/2023
46 CPOW2209	4.00000 : 1	1,000	10	POW	16,333	16,373	13,200	(19.07)	4	07/04/2023
47 CHPG2304	2.00000 : 1	2,700	1,430	HPG	23,000	25,860	20,800	(19.49)	95	14/08/2023

Weekly covered warrant										red warrant
48 CVRE2221	4.00000 : 1	2,100	1,060	VRE	32,500	36,740	29,550	(19.68)	150	30/10/2023
49 CVHM2219	5.00000 : 1	2,800	1,290	VHM	56,000	62,450	51,500	(20.05)	109	01/09/2023
50 CHPG2303	1.00000 : 1	2,800	2,170	HPG	23,900	26,070	20,800	(20.14)	73	13/07/2023
51 CTCB2301	3.00000 : 1	2,500	1,810	TCB	30,000	35,430	28,350	(20.46)	95	14/08/2023
52 CVHM2216	8.00000 : 1	1,900	310	VHM	62,000	64,480	51,500	(22.57)	106	29/08/2023
53 CMWG2214	10.00000 : 1	1,100	400	MWG	46,500	50,500	38,550	(23.19)	109	01/09/2023
54 CVHM2220	5.00000 : 1	3,000	1,430	VHM	58,000	65,150	51,500	(23.36)	150	30/10/2023
55 CMWG2301	7.00000 : 1	1,800	630	MWG	46,300	50,710	38,550	(23.51)	74	14/07/2023
56 CMSN2214	10.00000 : 1	1,640	210	MSN	100,000	102,100	77,800	(23.57)	44	02/06/2023
57 CMWG2215	10.00000 : 1	1,300	590	MWG	45,000	50,900	38,550	(23.79)	150	30/10/2023
58 CMWG2302	6.00000 : 1	1,350	310	MWG	50,000	51,860	38,550	(25.20)	156	07/11/2023
59 CMSN2215	10.00000 : 1	2,600	380	MSN	102,000	105,800	77,800	(26.24)	109	01/09/2023
60 CMWG2213	6.00000 : 1	2,760	130	MWG	54,000	54,780	38,550	(29.19)	44	02/06/2023
61 CMBB2211	4.00000 : 1	1,200	150	MBB	27,000	27,600	18,250	(33.70)	106	29/08/2023
62 CTCB2212	4.00000 : 1	2,100	150	TCB	44,000	44,600	28,350	(36.82)	106	29/08/2023

Source: Bloomberg, Fiinpro, KIS CW: Covered warrant, Sort by % Premium

Global Disclaimer

■General

This research report and marketing materials for Vietnamese securities are originally prepared and issued by the Research Center of KIS Vietnam Securities Corp., an organization licensed with the State Securities Commission of Vietnam. The analyst(s) who participated in preparing and issuing this research report and marketing materials is/are licensed and regulated by the State Securities Commission of Vietnam in Vietnam only. This report and marketing materials are copyrighted and may not be copied, redistributed, forwarded or altered in any way without the consent of KIS Vietnam Securities Corp..

This research report and marketing materials are for information purposes only. They are not and should not be construed as an offer or solicitation of an offer to purchase or sell any securities or other financial instruments or to participate in any trading strategy. This research report and marketing materials do not provide individually tailored investment advice. This research report and marketing materials do not take into account individual investor circumstances, objectives or needs, and are not intended as recommendations of particular securities, financial instruments or strategies to any particular investor. The securities and other financial instruments discussed in this research report and marketing materials must make their own independent decisions regarding any securities or financial instruments mentioned herein and investors should seek the advice of a financial adviser. KIS Vietnam Securities Corp. does not undertake that investors will obtain any profits, nor will it share with investors any investment profits. KIS Vietnam Securities Corp., its affiliates, or their affiliates and directors, officers, employees or agents of each of them disclaim any and all responsibility or liability whatsoever for any loss (director consequential) or damage arising out of the use of all or any part of this report or its contents or otherwise arising in connection therewith. Information and opinions contained herein are subject to change without notice and may differ or be contrary to opinions expressed by other business areas or KIS Vietnam Securities Corp. The final investment decision is based on the client's judgment, and this research report and marketing materials cannot be used as evidence in any legal dispute related to investment decisions

■ Country-specific disclaimer

United States: This report is distributed in the U.S. by Korea Investment & Securities America, Inc., a member of FINRA/SIPC, and is only intended for major U.S. institutional investors as defined in Rule 15a-6(a)(2) under the U.S. Securities Exchange Act of 1934. All U.S. persons that receive this document by their acceptance thereof represent and warrant that they are a major U.S. institutional investor and have not received this report under any express or implied understanding that they will direct commission income to Korea Investment & Securities, Co., Ltd. or its affiliates. Pursuant to Rule 15a-6(a)(3), any U.S. recipient of this document wishing to effect a transaction in any securities discussed herein should contact and place orders with Korea Investment & Securities America, Inc., which accepts responsibility for the contents of this report in the U.S. The securities described in this report may not have been registered under the U.S. Securities Act of 1933, as amended, and, in such case, may not be offered or sold in the U.S. or to U.S. person absent registration or an applicable exemption from the registration requirement.

United Kingdom: This report is not an invitation nor is it intended to be an inducement to engage in investment activity for the purpose of section 21 of the Financial Services and Markets Act 2000 of the United Kingdom ("FSMA"). To the extent that this report does constitute such an invitation or inducement, it is directed only at (i) persons who are investment professionals within the meaning of Article 19(5) of the Financial Services and Markets Act 2000 (Financial Promotion) Order 2005 (as amended) of the United Kingdom (the "Financial Promotion Order"); (ii) persons who fall within Articles 49(2)(a) to (d) ("high net worth companies, unincorporated associations etc.") of the Financial Promotion Order and (iii) any other persons to whom this report can, for the purposes of section 21 of FSMA, otherwise lawfully be made (all such persons together being referred to as "relevant persons"). Any investment or investment activity to which this report relates is available only to relevant persons and will be engaged in only with relevant persons. Persons who are not relevant persons must not act or rely on this report.

Hong Kong: This research report and marketing materials may be distributed in Hong Kong to institutional clients by Korea Investment & Securities Asia Limited (KISA), a Hong Kong representative subsidiary of Korea Investment & Securities Co., Ltd., and may not otherwise be distributed to any other party. KISA provides equity sales service to institutional clients in Hong Kong for Korean securities under its sole discretion, and is thus solely responsible for provision of the aforementioned equity selling activities in Hong Kong. All requests by and correspondence with Hong Kong investors involving securities discussed in this report and marketing materials must be effected through KISA, which is registered with The Securities & Futures Commission (SFC) of Hong Kong. Korea Investment & Securities Co., Ltd. is not a registered financial institution under Hong Kong's SFC.

Singapore: This report is provided pursuant to the financial advisory licensing exemption under Regulation 27(1)(e) of the Financial Advisers Regulation of Singapore and accordingly may only be provided to persons in Singapore who are "institutional investors" as defined in Section 4A of the Securities and Futures Act, Chapter 289 of Singapore. This report is intended only for the person to whom Korea Investment & Securities Co., Ltd. has provided this report and such person may not send, forward or transmit in any way this report or any copy of this report to any other person. Please contact Korea Investment & Securities Singapore Pte Ltd in respect of any matters arising from, or in connection with, the analysis or report (Contact Number: 65 6501 5600).

Copyright © 2023 KIS Vietnam Securities Corp. All rights reserved. No part of this report may be reproduced or distributed in any manner without permission of KIS Vietnam Securities Corp.