# Fund Flow Weekly

14 Mar 2023

# Inflow stays at low level

### Vietnam foreign flow

Foreign demand came back, supply remained at 3-week average (USD230mn) and pushing the market to end up to be net bought. Net buy value was USD42mn.

Particularly, foreign demand was mainly absorbed by Financials and Materials, focusing on SSI, HDB, CTG, HSG, and HPG. Besides, Utilities also attracted solid buying activity, thanks to POW and GAS. On the contrary, foreign selling activity continued to focus on Real Estate (NVL, DXG, and KBC). IT became the most divested sector due to large sell orders on DGW.

### **South East Asia ETF flow**

Last week, strong divestment remained across SEA, net outflow was USD37mn. Particularly, the strong outflow was mainly driven by the strong divestment across Indonesia (USD13mn) and Singapore (USD29mn). However, inflow has come back to Vietnam, partially faded the outflow in this region.

The inflow come back across Vietnam, but demand is still weak. Inflow was USD5mn. Inflow was still active across foreign ETFs such as FTSE Vietnam and VanEck Vietnam as well as there was no remarkable outflow across Fubon ETF Notably, major ETFs which attracted the inflow during the last 6 months has started to be divested or experience the slowdown in inflow, such as VFMVN Diamond, VNFin Lead, VFMVN30 ETF, and KIM Growth VN30 ETF. In this case, there is still not a good sign for the stable inflow.

### Table 1. Vietnam ETF net flow

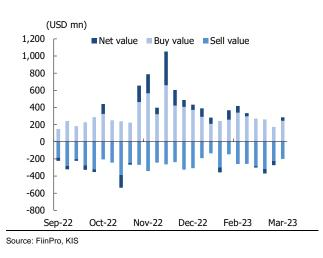
Name	Туре	Total AUM	NAV/share		% 1W chq %	Bromium		und Fl	low (US	SDmn)
Name	туре	(USDmn)	(USD)	(USD)		Freimum	1W	1M	6M	1Y
X FTSE VIETNAM SWAP	Swap ETF	321.1	25.7	25.6	2.0	(0.4)	3.7	16.4	79.4	81.9
VFMVN30 ETF FUND	ETF	351.2	0.8	0.8	3.4	0.1	0.1	(4.1)	42.1	20.3
VANECK VIETNAM ETF	ETF	499.9	11.7	11.7	0.8	(0.2)	4.0	5.7	216.3	171.4
SSIAM VNX50 ETF	ETF	5.9	0.6	0.7	(1.9)	6.3	0.0	0.0	(3.3)	(3.3)
PREMIA MSCI VIETNAM	ETF	15.5	7.6	7.6	2.1	(0.2)	0.0	0.0	(2.6)	(1.9)
SSIAM VNFIN LEAD	ETF	161	0.7	0.6	4.4	(1.3)	(0.7)	(2.0)	30.4	44.1
VFMVN DIAMOND ETF	ETF	783	0.9	0.9	1.8	(0.4)	(1.1)	(7.0)	111.9	248.7
VINACAPITAL VN100 ETF	ETF	10	0.6	0.6	2.6	(0.2)	0.0	0.0	0.0	3.4
SSIAM VN30 ETF	ETF	3	0.5	0.5	2.9	(1.6)	0.0	0.0	0.4	(0.3)
MAFM VN30 ETF	ETF	16	0.5	0.5	3.3	2.3	0.0	0.0	(7.8)	(15.6)
FUBON FTSE VIETNAM ETF	ETF	720.8	0.4	0.4	0.0	0.8	0.0	0.0	293.4	492.9
KIM GROWTH VN30 ETF	ETF	14	0.3	0.3	2.6	(1.1)	(1.4)	(4.0)	1.8	14.4

Source: Bloomberg, KIS

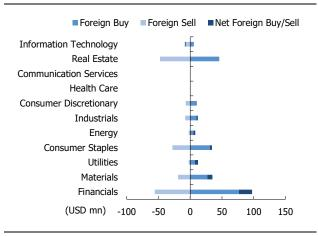
## Research Dept

Researchdept@kisvn.vn

Figure 1. Weekly net foreign buy/sell





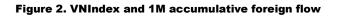


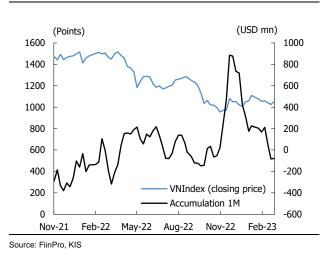
Source: Bloomberg, FiinPro, KIS

#### Table 2. Top 10 foreign net buys (VND, %WoW, USD mn)

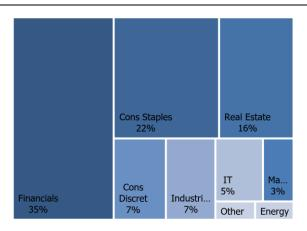
Ticker	Sector	Price	% Chg	Buy	Sell	Net
HSG	Materials	16,400	7.2	7.9	0.4	7.5
SSI	Financials	19,800	7.3	10.0	3.0	6.9
POW	Utilities	12,950	4.9	4.3	0.1	4.2
HDB	Financials	18,500	3.9	7.8	3.6	4.2
CTG	Financials	29,200	5.0	7.7	3.7	4.0
HPG	Materials	21,300	4.7	14.6	10.6	4.0
VND	Financials	14,500	6.6	6.3	3.0	3.3
VNM	Cons Staples	76,900	1.2	9.8	6.9	2.9
VRE	Real Estate	28,000	7.7	21.7	19.3	2.5
GAS	Utilities	107,000	2.4	2.5	0.5	2.1

Source: FiinPro, KIS









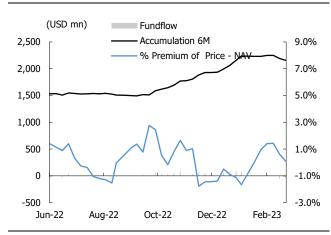
Source: Bloomberg, FiinPro, KIS

#### Table 3. Top 10 foreign net sells (VND, %WoW, USD mn)

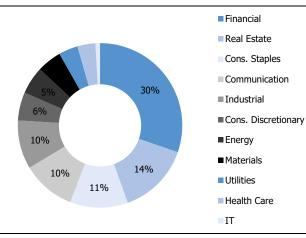
	-	-				
Ticker	Sector	Price	% Chg	Buy	Sell	Net
DCM	Materials	23,750	0.6	0.2	4.3	(4.1)
NVL	Real Estate	10,650	2.9	0.5	3.7	(3.2)
DXG	Real Estate	11,250	11.4	0.5	3.6	(3.1)
VCB	Financials	92,100	1.3	6.6	8.8	(2.2)
KDC	Cons Staples	53,900	(2.5)	0.0	2.1	(2.1)
DGW	IT	37,000	0.5	0.7	2.4	(1.7)
SAB	Cons Staples	185,600	(0.7)	5.5	7.0	(1.5)
NT2	Utilities	29,600	(1.2)	0.1	1.4	(1.3)
KBC	Real Estate	22,500	4.7	0.3	1.5	(1.3)
NLG	Real Estate	25,300	1.2	1.3	2.1	(0.8)

Source: FiinPro, KIS

Figure 5. Weekly ETF net flow to SEA

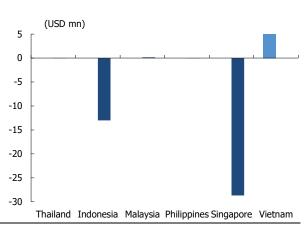


Source: Bloomberg. Note: SEA includes Indonesia, Malaysia, Philippines, Singapore, Thailand and Vietnam





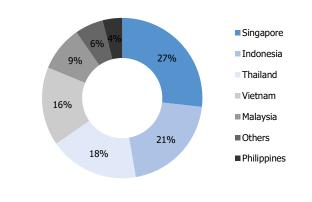




Source: Bloomberg, KIS

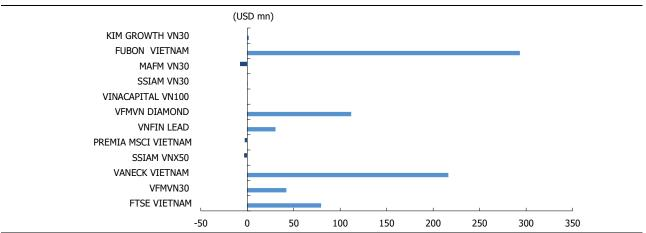
Source: Bloomberg, KIS





Source: Bloomberg, KIS





Source: Bloomberg, KIS

# Weekly fund flow

### Table 4. ETFs investing in Southeast Asia markets

(USD mn)

Ticker	Name	AUM	Fund focus
1 2810 HK Equity	Premia Dow Jones Emerging Asea	50	ASEAN Countries
2 9810 HK Equity	Premia Dow Jones Emerging Asea	50	ASEAN Countries
3 ASEA US Equity	Global X FTSE Southeast Asia E	45	ASEAN Countries
4 ASEAN SP Equity	CIMB FTSE ASEAN 40	7	ASEAN Countries
5 3099 HK Equity	Xtrackers MSCI Indonesia Swap	90	Indonesia
6 EIDO US Equity	iShares MSCI Indonesia ETF		Indonesia
7 H4ZT GR Equity	HSBC MSCI INDONESIA UCITS ETF		Indonesia
8 IDX US Equity	VanEck Vectors Indonesia Index		Indonesia
9 INDO FP Equity	Lyxor MSCI Indonesia UCITS ETF		Indonesia
10 R/LQ45X IJ Equity	Premier ETF LQ-45		Indonesia
11 XIIC IJ Equity	Premier ETF Indonesia Consumer		Indonesia
12 XIIF IJ Equity	Premier ETF Indonesia Financia		Indonesia
13 XIIT IJ Equity	Premier ETF IDX30		Indonesia
14 XIJI IJ Equity	Premier ETF Syariah JII		Indonesia
15 XISC IJ Equity	Premier ETF Indonesia State-Ow	41	Indonesia
16 XISI IJ Equity	Premier ETF SMINFRA18	4	Indonesia
17 XISR IJ Equity	Premier ETF Sri Kehati	96	Indonesia
18 XMID LN Equity	Xtrackers MSCI Indonesia Swap	66	Indonesia
19 XPDV IJ Equity	Pinnacle CORE High Dividend ET	1	Indonesia
20 XPLC IJ Equity	Pinnacle Indonesia Large-Cap E	1	Indonesia
21 XPLQ IJ Equity	Pinnacle Enhanced Liquid ETF	3	Indonesia
22 1560 JP Equity	NEXT FUNDS FTSE Bursa Malaysia	4	Malaysia
23 3082 HK Equity	Xtrackers MSCI Malaysia UCITS	41	Malaysia
24 EWM US Equity	iShares MSCI Malaysia ETF		Malaysia
25 FBM30 MK Equity	FTSE BURSA MALAYSIA KLCI ETF F		Malaysia
26 H4ZV GR Equity	HSBC MSCI MALAYSIA UCITS ETF		Malaysia
27 MAL FP Equity	Lyxor MSCI Malaysia UCITS ETF		Malaysia
28 XCS3 GR Equity	Xtrackers MSCI Malaysia UCITS		Malaysia
	-		-
29 3016 HK Equity	Xtrackers MSCI Philippines UCI		Philippines
30 EPHE US Equity	iShares MSCI Philippines ETF		Philippines
31 FMETF PM Equity	First Metro Philippine Equity		Philippines
32 XPQP GR Equity	Xtrackers MSCI Philippines UCI		Philippines
33 3065 HK Equity	Xtrackers MSCI Singapore UCITS	50	Singapore
34 316300 KS Equity	KIM KINDEX Singapore REITs ETF	7	Singapore
35 342140 KS Equity	KIM KINDEX Morningstar Singapo	4	Singapore
36 DBSSTI SP Equity	Nikko AM Singapore STI ETF	28	Singapore
37 EWS US Equity	iShares MSCI Singapore ETF	509	Singapore
38 SINGINC SP Equity	Phillip SING Income ETF	44	Singapore
39 SREITS SP Equity	Lion-Phillip S-REIT ETF		Singapore
40 STTF SP Equity	SPDR Straits Times Index ETF	1,100	Singapore
41 XBAS GR Equity	Xtrackers MSCI Singapore UCITS	43	Singapore
12 1559 JP Equity	NEXT FUNDS Thai Equity SET50 E		Thailand
43 1DIV TB Equity	ThaiDEX SET High Dividend ETF		Thailand
44 3092 HK Equity	Xtrackers MSCI Thailand UCITS		Thailand
45 BMSCG TB Equity	BCAP Mid Small CG ETF		Thailand
46 BSET100 TB Equit			Thailand
			Thailand
47 BMSCITH TB Equit			
48 EBANK TB Equity	KTAM SET Banking ETF Tracker		Thailand
49 ECOMM TB Equity	KTAM SET Commerce ETF Tracker		Thailand
50 EFOOD TB Equity	KTAM SET Food and Beverage ETF		Thailand
51 EICT TB Equity	KTAM SET ICT ETF Tracker		Thailand
52 ENGY TB Equity	MTrack Energy ETF	2	Thailand
53 ENY TB Equity	KTAM SET Energy ETF Tracker	2	Thailand
54 ESET50 TB Equity	KTAM SET50 ETF Tracker	0	Thailand
55 TDEX TB Equity	ThaiDEX SET50 ETF	102	Thailand
56 TH100 TB Equity	ThaiDEX SET100 ETF	0	Thailand
57 THA FP Equity	Lyxor MSCI Thailand UCITS ETF	17	Thailand

## Weekly fund flow

59 XCS4 GR Equity	Xtrackers MSCI Thailand UCITS	79 Thailand
60 2804 HK Equity	Premia MSCI Vietnam ETF	16 Vietnam
61 E1VFVN30 VN Equity	VFMVN30 ETF Fund	351 Vietnam
62 FUESSV50 VN Equity	SSIAM VNX50 ETF	6 Vietnam
63 VNM US Equity	VanEck Vectors Vietnam ETF	500 Vietnam
64 XFVT GR Equity	Xtrackers FTSE Vietnam Swap UC	321 Vietnam
65 FUESSVFL VN Equity	SSIAM VNFIN LEAD ETF	161 Vietnam
66 FUEVFVND VN Equity	VFMVN DIAMOND ETF	783 Vietnam
67 FUEVN100 VN Equity	VINACAPITAL VN100 ETF	10 Vietnam
68 FUESSV30 VN Equity	SSIAM VN30 ETF	3 Vietnam
69 FUEMAV30 VN Equity	MAFM VN30 ETF	16 Vietnam
70 00885 TT Equity	FUBON FTSE VIETNAM ETF	721 Vietnam
71 FUEKIV30 VN EQUITY	KIM GROWTH VN30 ETF	19 Vietnam

Source: Bloomberg, KIS

### **Global Disclaimer**

### General

This research report and marketing materials for Vietnamese securities are originally prepared and issued by the Research Center of KIS Vietnam Securities Corp., an organization licensed with the State Securities Commission of Vietnam. The analyst(s) who participated in preparing and issuing this research report and marketing materials is/are licensed and regulated by the State Securities Commission of Vietnam in Vietnam only. This report and marketing materials are copyrighted and may not be copied, redistributed, forwarded or altered in any way without the consent of KIS Vietnam Securities Corp..

This research report and marketing materials are for information purposes only. They are not and should not be construed as an offer or solicitation of an offer to purchase or sell any securities or other financial instruments or to participate in any trading strategy. This research report and marketing materials do not provide individually tailored investment advice. This research report and marketing materials do not take into account individual investor circumstances, objectives or needs, and are not intended as recommendations of particular securities, financial instruments or strategies to any particular investor. The securities and other financial instruments discussed in this research report and marketing materials may not be suitable for all investors. The recipient of this research report and marketing materials must make their own independent decisions regarding any securities or financial instruments mentioned herein and investors should seek the advice of a financial adviser. KIS Vietnam Securities Corp. does not undertake that investors will obtain any profits, nor will it share with investors any investment profits. KIS Vietnam Securities Corp., its affiliates, or their affiliates and directors, officers, employees or agents of each of them disclaim any and all responsibility or liability whatsoever for any loss (director consequential) or damage arising out of the use of all or any part of this report or its contents or otherwise arising in connection therewith. Information and opinions contained herein are subject to change without notice and may differ or be contrary to opinions expressed by other business areas or KIS Vietnam Securities Corp. The final investment decision is based on the client's judgment, and this research report and marketing materials cannot be used as evidence in any legal dispute related to investment decisions.

### Country-specific disclaimer

United States: This report is distributed in the U.S. by Korea Investment & Securities America, Inc., a member of FINRA/SIPC, and is only intended for major U.S. institutional investors as defined in Rule 15a-6(a)(2) under the U.S. Securities Exchange Act of 1934. All U.S. persons that receive this document by their acceptance thereof represent and warrant that they are a major U.S. institutional investor and have not received this report under any express or implied understanding that they will direct commission income to Korea Investment & Securities, Co., Ltd. or its affiliates. Pursuant to Rule 15a-6(a)(3), any U.S. recipient of this document wishing to effect a transaction in any securities discussed herein should contact and place orders with Korea Investment & Securities America, Inc., which accepts responsibility for the contents of this report in the U.S. The securities described in this report may not have been registered under the U.S. Securities Act of 1933, as amended, and, in such case, may not be offered or sold in the U.S. or to U.S. person absent registration or an applicable exemption from the registration requirement.

United Kingdom: This report is not an invitation nor is it intended to be an inducement to engage in investment activity for the purpose of section 21 of the Financial Services and Markets Act 2000 of the United Kingdom ("FSMA"). To the extent that this report does constitute such an invitation or inducement, it is directed only at (i) persons who are investment professionals within the meaning of Article 19(5) of the Financial Services and Markets Act 2000 (Financial Promotion) Order 2005 (as amended) of the United Kingdom (the "Financial Promotion Order"); (ii) persons who fall within Articles 49(2)(a) to (d) ("high net worth companies, unincorporated associations etc.") of the Financial Promotion Order"; (iii) any other persons to whom this report can, for the purposes of section 21 of FSMA, otherwise lawfully be made (all such persons to gether being referred to as "relevant persons"). Any investment or investment activity to which this report relates is available only to relevant persons who are not relevant persons must not act or rely on this report.

Hong Kong: This research report and marketing materials may be distributed in Hong Kong to institutional clients by Korea Investment & Securities Asia Limited (KISA), a Hong Kong representative subsidiary of Korea Investment & Securities Co., Ltd., and may not otherwise be distributed to any other party. KISA provides equity sales service to institutional clients in Hong Kong for Korean securities under its sole discretion, and is thus solely responsible for provision of the aforementioned equity selling activities in Hong Kong. All requests by and correspondence with Hong Kong investors involving securities discussed in this report and marketing materials must be effected through KISA, which is registered with The Securities & Futures Commission (SFC) of Hong Kong. Korea Investment & Securities Co., Ltd. is not a registered financial institution under Hong Kong's SFC.

Singapore: This report is provided pursuant to the financial advisory licensing exemption under Regulation 27(1)(e) of the Financial Advisers Regulation of Singapore and accordingly may only be provided to persons in Singapore who are "institutional investors" as defined in Section 4A of the Securities and Futures Act, Chapter 289 of Singapore. This report is intended only for the person to whom Korea Investment & Securities Co., Ltd. has provided this report and such person may not send, forward or transmit in any way this report or any copy of this report to any other person. Please contact Korea Investment & Securities Singapore Pte Ltd in respect of any matters arising from, or in connection with, the analysis or report (Contact Number: 65 6501 5600).

Copyright © 2023 KIS Vietnam Securities Corp. All rights reserved. No part of this report may be reproduced or distributed in any manner without permission of KIS Vietnam Securities Corp.