

VN30 Future

Daily

10 Nov 2022

Spread is widened

VN30 performance

The VN30 index formed the closing price at 980 pts. Energy was the market leader driven by BSR (+1.76%), GAS (+1.75%), PLX (+2.30%), POW (+3.83%), and PVS (+0.87%). Moreover, Banking outperformed the benchmark index, namely BID (+3.58%), CTG (+2.52%), HDB (+2.07%), TCB (+0.83%), VCB (+1.93%), and VPB (+1.74%).

VN30 Future chart: Consolidation phase

The short-term consolidation phase is active on VN30F2211 due to the unbroken 940 pts area. As lower low is not confirmed, the instrument has high probability to enter the short-term consolidation phase. Bearish swing still exists due to the unbroken 1,050 pts area. If this area is broken, the bearish swing would be completely paused. Notably, total OI (Open interest) stayed above 50,000 contracts, implying the active market bearish swing could extend as well as there is the strong major trend. Spread between VN30F2211 and VN30 Index is widened which means market noise and volatility level could increase upcoming sessions. In this case, traders should stay on the sidelines and wait for more accurate signal.

Technical strategy

In this case, traders should stay on the sidelines and wait for more accurate signal which would appear after the consolidation phase. (Hourly chart)

Table 1. Fut	ure statistics			(points, %, contracts)			
	Close Price	% chg. Tra	ding Volume O	pen Interest	Fair Value	Expire Date	
VN30 Index	980	-					
VN30F2211	959	(1.4)	410,480	46,863	974	17/11/22	
VN30F2212	945	(8.0)	2,769	8,102	978	15/12/22	
VN30F2303	942	(0.5)	42	302	990	16/03/23	
VN30F2306	954	0.5	69	219	1,003	15/06/23	

Source: Bloomberg, KIS

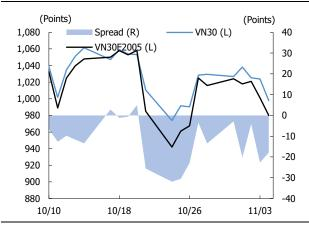
Dang Le dang.lh@kisvn.vn

Figure 1. VN30 Generics hourly chart



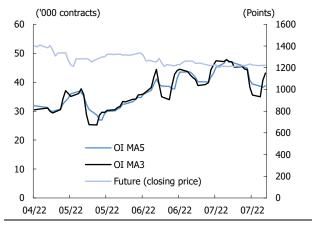
Source: Bloomberg, KIS. Price is adjusted by Continuous Adjustment method

Figure 2. Basis spread



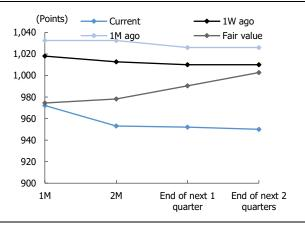
Source: Bloomberg, KIS

Figure 4. Open interest pattern



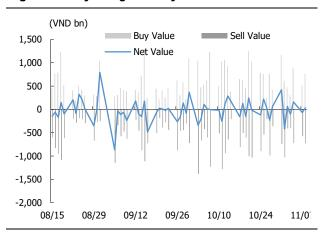
Source: Bloomberg, KIS

Figure 3. Future price curve



Source: Bloomberg, KIS

Figure 5. Daily foreign net buy / sell



Source: Bloomberg, KIS

Table 2. VN30 constituent statistics

(VND bn, VND, %, x, '000 shares)

Quote	Name	Industry	Market Cap	Index Weight	Current Price	1D chg	PER	PBR	3M. Vol	Foreign Owned	52W High	52W Low
ACB	Asia Commercial Bank	Financials	71,939	6.53	21,300	3.1	5.4	1.29	3,347	30.0	29,080	17,450
BID	BIDV	Financials	176,542	0.75	34,900	4.8	10.9	1.83	1,450	16.9	49,950	28,000
BVH	Bao Viet Group	Financials	37,710	0.40	50,800	3.9	21.5	1.69	1,224	26.4	70,000	46,600
CTG	VietinBank	Financials	114,617	1.84	23,850	2.1	7.4	1.09	4,594	26.9	38,200	19,500
FPT	FPT Corp	Information Technology	80,412	7.30	73,300	1.0	15.3	4.04	1,408	49.0	99,083	70,000
GAS	PetroVietnam Gas	Utilities	218,956	1.17	114,400	1.3	16.4	3.87	438	3.0	134,000	91,000
GVR	Viet Nam Rubber Group	Materials	52,200	0.22	13,050	4.8	12.3	1.04	1,872	0.5	42,800	12,200
HDB	HDBank	Financials	36,471	2.73	14,500	1.0	4.8	1.04	2,533	18.1	27,160	13,350
HPG	Hoa Phat Group	Materials	76,464	4.49	13,150	(4.0)	4.9	0.78	27,312	18.5	44,308	13,000
KDH	Khang Dien House	Real Estate	14,552	1.01	20,300	1.8	11.4	1.27	1,891	28.9	52,273	18,700
MBB	MBBank	Financials	77,985	4.58	17,200	1.5	4.4	1.08	10,224	23.2	29,083	15,450
MSN	Masan Group	Consumer Staples	122,440	5.88	86,000	1.8	12.8	4.77	911	29.5	145,833	69,100
MWG	Mobile World Investment	Consumer Discretionary	65,274	5.23	44,600	4.1	12.7	2.80	3,700	49.0	81,400	41,300
NVL	Novaland	Real Estate	101,196	4.32	51,900	(7.0)	35.4	2.71	2,735	5.2	91,000	51,900
PDR	Phat Dat Real Estate	Real Estate	21,829	0.93	32,500	(6.9)	10.0	2.59	2,084	2.7	73,221	32,500
PLX	Petrolimex	Energy	37,419	0.40	29,450	2.1	39.9	1.61	1,270	17.6	65,900	27,300
PNJ	Phu Nhuan Jewelry	Consumer Discretionary	23,838	2.29	96,900	1.5	8.1	2.82	486	49.0	131,100	91,200
POW	PV Power	Utilities	24,473	0.52	10,450	6.7	21.0	0.82	12,504	3.0	20,800	9,470
SAB	SABECO	Consumer Staples	117,354	1.38	183,000	(0.5)	21.7	4.81	147	62.7	203,000	142,900
SSI	SSI Securities Corp.	Financials	22,337	1.67	15,000	4.9	6.7	1.01	18,208	34.1	54,232	13,800
STB	Sacombank	Financials	31,012	3.31	16,450	6.1	7.5	0.84	14,543	19.9	36,700	14,050
TCB	Techcombank	Financials	84,941	5.88	24,150	1.7	4.0	0.78	5,527	22.5	56,000	20,000
TPB	Tien Phong Bank	Financials	32,426	1.90	20,500	2.0	5.4	1.06	2,202	30.0	44,000	18,300
VCB	Vietcombank	Financials	343,581	4.03	72,600	1.1	14.0	1.40	1,128	23.6	96,000	62,000
VHM	Vinhomes	Real Estate	190,721	5.09	43,800	(0.2)	6.1	1.41	2,548	23.0	87,500	41,250
VIC	VinGroup	Real Estate	203,283	5.43	53,300	(0.2)	79.0	1.79	1,250	12.2	109,600	49,700
VJC	Vietjet Air	Industrials	54,378	2.90	100,400	0.2	30.1	3.11	471	16.3	149,000	96,100
VNM	Vinamilk	Consumer Staples	172,212	7.35	82,400	0.2	21.8	5.53	2,246	55.5	91,100	64,500
VPB	VPBank	Financials	115,467	8.01	17,200	0.6	5.7	1.22	17,852	17.7	27,367	14,300
VRE	Vincom Retail	Real Estate	57,376	2.45	25,250	(1.0)	27.8	1.76	1,471	32.5	37,000	21,400

Source: Bloomberg, KIS

Global Disclaimer

■General

This research report and marketing materials for Vietnamese securities are originally prepared and issued by the Research Center of KIS Vietnam Securities Corp., an organization licensed with the State Securities Commission of Vietnam. The analyst(s) who participated in preparing and issuing this research report and marketing materials is/are licensed and regulated by the State Securities Commission of Vietnam in Vietnam only. This report and marketing materials are copyrighted and may not be copied, redistributed, forwarded or altered in any way without the consent of KIS Vietnam Securities Corp..

This research report and marketing materials are for information purposes only. They are not and should not be construed as an offer or solicitation of an offer to purchase or sell any securities or other financial instruments or to participate in any trading strategy. This research report and marketing materials do not provide individually tailored investment advice. This research report and marketing materials do not take into account individual investor circumstances, objectives or needs, and are not intended as recommendations of particular securities, financial instruments or strategies to any particular investor. The securities and other financial instruments discussed in this research report and marketing materials must make their own independent decisions regarding any securities or financial instruments mentioned herein and investors should seek the advice of a financial adviser. KIS Vietnam Securities Corp., does not undertake that investors will obtain any profits, nor will it share with investors any investment profits. KIS Vietnam Securities Corp., its affiliates, or their affiliates and directors, officers, employees or agents of each of them disclaim any and all responsibility or liability whatsoever for any loss (director consequential) or damage arising out of the use of all or any part of this report or its contents or otherwise arising in connection therewith. Information and opinions contained herein are subject to change without notice and may differ or be contrary to opinions expressed by other business areas or KIS Vietnam Securities Corp. The final investment decision is based on the client's judgment, and this research report and marketing materials cannot be used as evidence in any legal dispute related to investment decisions.

■ Country-specific disclaimer

United States: This report is distributed in the U.S. by Korea Investment & Securities America, Inc., a member of FINRA/SIPC, and is only intended for major U.S. institutional investors as defined in Rule 15a-6(a)(2) under the U.S. Securities Exchange Act of 1934. All U.S. persons that receive this document by their acceptance thereof represent and warrant that they are a major U.S. institutional investor and have not received this report under any express or implied understanding that they will direct commission income to Korea Investment & Securities, Co., Ltd. or its affiliates. Pursuant to Rule 15a-6(a)(3), any U.S. recipient of this document wishing to effect a transaction in any securities discussed herein should contact and place orders with Korea Investment & Securities America, Inc., which accepts responsibility for the contents of this report in the U.S. The securities described in this report may not have been registered under the U.S. Securities Act of 1933, as amended, and, in such case, may not be offered or sold in the U.S. or to U.S. person absent registration or an applicable exemption from the registration requirement.

United Kingdom: This report is not an invitation nor is it intended to be an inducement to engage in investment activity for the purpose of section 21 of the Financial Services and Markets Act 2000 of the United Kingdom ("FSMA"). To the extent that this report does constitute such an invitation or inducement, it is directed only at (i) persons who are investment professionals within the meaning of Article 19(5) of the Financial Services and Markets Act 2000 (Financial Promotion) Order 2005 (as amended) of the United Kingdom (the "Financial Promotion Order"); (ii) persons who fall within Articles 49(2)(a) to (d) ("high net worth companies, unincorporated associations etc.") of the Financial Promotion Order; and (iii) any other persons to whom this report can, for the purposes of section 21 of FSMA, otherwise lawfully be made (all such persons together being referred to as "relevant persons"). Any investment or investment activity to which this report relates is available only to relevant persons and will be engaged in only with relevant persons. Persons who are not relevant persons must not act or rely on this report.

Hong Kong: This research report and marketing materials may be distributed in Hong Kong to institutional clients by Korea Investment & Securities Asia Limited (KISA), a Hong Kong representative subsidiary of Korea Investment & Securities Co., Ltd., and may not otherwise be distributed to any other party. KISA provides equity sales service to institutional clients in Hong Kong for Korean securities under its sole discretion, and is thus solely responsible for provision of the aforementioned equity selling activities in Hong Kong. All requests by and correspondence with Hong Kong investors involving securities discussed in this report and marketing materials must be effected through KISA, which is registered with The Securities & Futures Commission (SFC) of Hong Kong. Korea Investment & Securities Co., Ltd. is not a registered financial institution under Hong Kong's SFC.

Singapore: This report is provided pursuant to the financial advisory licensing exemption under Regulation 27(1)(e) of the Financial Advisers Regulation of Singapore and accordingly may only be provided to persons in Singapore who are "institutional investors" as defined in Section 4A of the Securities and Futures Act, Chapter 289 of Singapore. This report is intended only for the person to whom Korea Investment & Securities Co., Ltd. has provided this report and such person may not send, forward or transmit in any way this report or any copy of this report to any other person. Please contact Korea Investment & Securities Singapore Pte Ltd in respect of any matters arising from, or in connection with, the analysis or report (Contact Number: 65 6501 5600).

Copyright © 2022 KIS Vietnam Securities Corp. All rights reserved. No part of this report may be reproduced or distributed in any manner without permission of KIS Vietnam Securities Corp.