

Company

Brief

21 Oct 2022

Phu Nhuan Jewelry (PNJ)

To kill two birds with one stone

On Oct 21, Phu Nhuan Jewelry (PNJ) released the performance report for Sep 2022. Here are some noticeable updates.

Outperformed revenue in 3Q22

- Starting the 2022 Fall wedding season, PNJ's net revenue in Sep 2022 rocketed by 1,017% yoy to VND2.5tn. Net profit in Sep 2022 increased 20% mom to VND94bn (vs loss of VND49 in Sep 2021). PNJ's revenue in Sep 2022 slightly rose by 8% mom, however, GPM dropped by 0.5%p mom to 17.3% driven by the increase of low margin gold bars component in sales.
- As PNJ's performance was seriously damaged by the lockdown policy in 3Q21, PNJ's revenue in 3Q22 jumped sharply by 740% yoy to VND7.3tn. In 3Q22, gross profit increased by 700% yoy to VND1,248bn and NPAT boomed to VND252bn, compared to the loss of VND159bn in 3Q21. GPM dropped by 0.8%p yoy to 16.9% in 3Q22.

PNJ completed 99%/102% of revenue/net profit guidance

- Accumulating 9M22, revenue surged by 104% yoy to VND25.5tn, and NPAT shoot up by +133% yoy to VND1,340bn, correspondingly fulfilling 99% and 102% of guidance.
- In 9M22, retail sales (60% of total sales) increased by 114% yoy to VND15.3tn thanks to a solid recovery after COVID-19 and new jewelry collections. Retail sales in Sep 2022 went up by 6% mom. Meanwhile, wholesale sales (12% of total sales) grew by 82% yoy to VND3.1tn and wholesale in Sep 2022 fell by 11% mom.
- In 9M22, Gold bars sales (26% of total sales) increased by 103% yoy to VND6.7tn, in which, gold bars sales in Sep 2022 surged by 31% mom.
- By the end of Sep 2022, the PNJ chain had 354 stores, including 334 PNJ Gold, 8 PNJ Silver, 3 Cao Fine Jewelry, 4 Style by PNJ and 2 PNJ Watch. In 9M22, the PNJ chain has opened 21 stores and upgraded 19 PNJ Gold stores; opened 2 PNJ Style stores and 1 PNJ Watch; and closed 6 PNJ Gold and 6 PNJ Silver stores. PNJ has opened one more PNJ Watch in Sep 2022.

	2017A	2018A	2019A	2020A	2021A
Sales (VND bn)	10,977	14,571	17,001	17,511	19,547
chg. (% YoY)	14.2	32.7	16.7	3.0	11.6
Operating profit (VND bn)	949	1,263	1,623	1,508	1,409
Net profit (VND bn)	725	960	1,194	1,069	1,029
EPS (VND)	4,184	5,415	4,963	4,325	2,597
chg. (% YoY)	(0.05)	29.4	(8.3)	(12.9)	(40.0)
EBITDA (VND bn)	988	1,305	1,684	1,580	1,484
PE (x)	25.0	19.3	21.1	24.2	40.3
EV/EBITDA (x)	12.0	14.4	15.5	16.0	17.7
PB (x)	3.8	4.7	5.2	4.5	4.0
ROE (%)	49.2	28.7	28.7	21.8	18.3
Dividend yield (%)	1.5	1.4	1.3	1.4	0.7

Note: Net profit, EPS and ROE are based on figures attributed to controlling interest

12M rating Non-rated

12M TP N.A
Up/Downside N.a

Stock Data

NIndex (21 Oct, pt)	1,020	
Stock price (21 Oct, VND) 10	4,700	
Market cap (USD mn)	1,045	
Shares outstanding (mn)	246	
52-Week high/low (VND) 129,500/8	9,656	
6M avg. daily turnover (USD mn)	3.65	
Free float / Foreign ownership (%) 82.4	4/49.0	
Major shareholders (%)		
Dragon Capital Vietfund Management		
JSC	9.65	
VinaCapital Vietnam Opportunity Fund		
Ltd.	8.48	
VinaCapital Fund Management JSC		

Performance

	1M	6M	12M
Absolute (%)	(8.1)	(11.6)	8.6
Relative to VNIndex (%p)	7.6	13.2	33.9

Stock price trend



Source: Bloomberg

Ngoc Pham

ngoc.pt@kisvn.vn

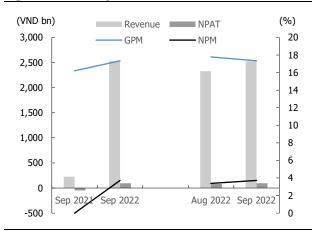
Table 1. Revenue growth by product line

(VND bn, %)

	Monthly					Accumulated		
	Sep 2021	Sep 2022	MoM (%)	YoY (%)	9M21	9M22	YoY (%)	
Retail	129	1,584	6	1,125	7,158	15,344	114	
Wholesale	26	311	(11)	1,082	1,727	3,146	82	
Gold bars	65	595	31	818	3,316	6,726	103	
B2B	5	25	8	432	263	256	-3	
Export	1	10	8	1,017	50	102	104	
Total revenue	226	2,525	8	1,017	12,288	23,049	88	

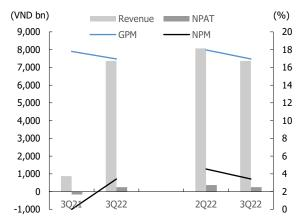
Source: Company data, KIS

Figure 1. Monthly revenue movement



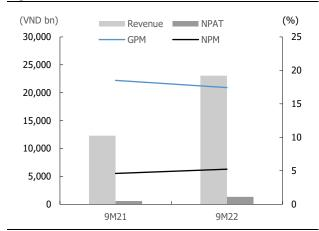
Source: Company data, Finpro

Figure 3. Quarterly revenue movement



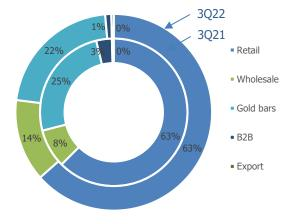
Source: Company data, Finpro

Figure 2. Accumulated revenue movement



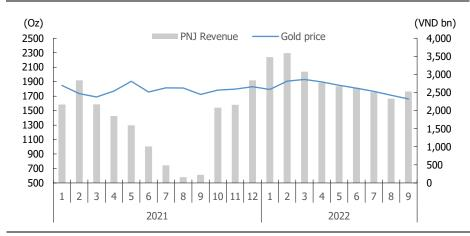
Source: Company data, Finpro

Figure 4. Proportion of product lines in 3Q21 & 3Q22



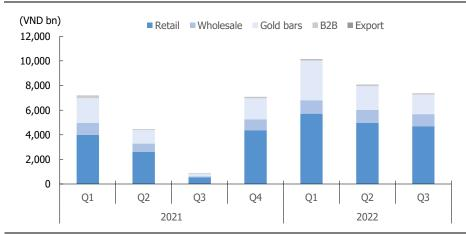
Source: Company data, Finpro

Figure 5. PNJ's revenue moved inverse with gold price in Sep 2022 thanks to the wedding season



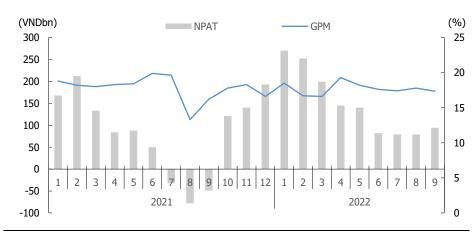
Source: Company data, Bloomberg, KIS

Figure 6. PNJ's quarterly revenue by product line in 2021-3Q22



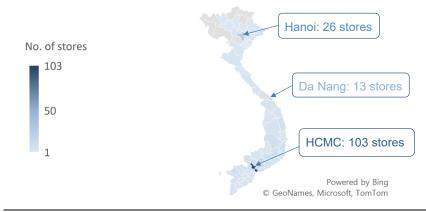
Source: Company data, KIS

Figure 7. PNJ's NPAT and GPM movement in 2021 - 9M22 period



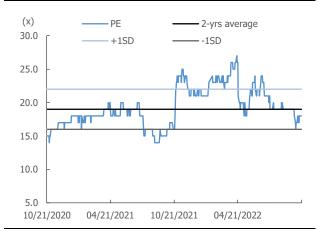
Source: Company data, KIS

Figure 8. Location of PNJ stores in Vietnam by the end of Sep 2022



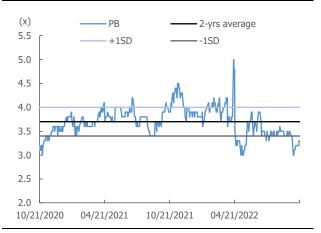
Source: Company data, KIS

Figure 9. PNJ's 2-years PE



Source: Company data, Finpro

Figure 10. PNJ's 2-years PB



Source: Company data, Finpro

■ Guide to KIS Vietnam Securities Corp. stock ratings based on 12-month forward performance

- . BUY: Expected total return will be 15% or more
- Hold: Expected total return will be between -5% and 15%
- Sell: Expected total return will be -5% or less
- KIS Vietnam Securities Corp. does not offer target prices for stocks with Hold or Sell ratings.

■ Guide to KIS Vietnam Securities Corp. sector ratings for the next 12 months

- Overweight: Recommend increasing the sector's weighting in the portfolio compared to its respective weighting in the VNIndex based on market capitalization.
- Neutral: Recommend maintaining the sector's weighting in the portfolio in line with its respective weighting in the VNIndex based on market capitalization.
- Underweight: Recommend reducing the sector's weighting in the portfolio compared to its respective weighting in the VNIndex based on market capitalization.

Analyst Certification

I/We, as the research analyst/analysts who prepared this report, do hereby certify that the views expressed in this research report accurately reflect my/our personal views about the subject securities and issuers discussed in this report. I/We do hereby also certify that no part of my/our compensation was, is, or will be directly or indirectly related to the specific recommendations or views contained in this research report.

■ Important compliance notice

As of the end of the month immediately preceding the date of publication of the research report or the public appearance (or the end of the second most recent month if the publication date is less than 10 calendar days after the end of the most recent month), KIS Vietnam Securities Corp. or its affiliates does not own 1% or more of any class of common equity securities of the companies mentioned in this report.

There is no actual, material conflict of interest of the research analyst or KIS Vietnam Securities Corp. or its affiliates known at the time of publication of the research report or at the time of the public appearance.

KIS Vietnam Securities Corp. or its affiliates has not managed or co-managed a public offering of securities for the companies mentioned in this report in the past 12 months;

KIS Vietnam Securities Corp. or its affiliates has not received compensation for investment banking services from the companies mentioned in this report in the past 12 months; KIS Vietnam Securities Corp. or its affiliates does not expect to receive or intend to seek compensation for investment banking services from the companies mentioned in this report in the next 3 months.

KIS Vietnam Securities Corp. or its affiliates was not making a market in securities of the companies mentioned in this report at the time that the research report was published.

KIS Vietnam Securities Corp. does not own over 1% of shares of the companies mentioned in this report as of 21 Oct 2022.

KIS Vietnam Securities Corp. has not provided this report to various third parties.

Neither the analyst/analysts who prepared this report nor their associates own any shares of the company/companies mentioned in this report as of 21 Oct 2022. KIS Vietnam Securities Corp. has not issued CW with underlying stocks of Phu Nhuan Jewelry (PNJ) and is not the liquidity provider.

Prepared by: Ngoc Pham

Global Disclaimer

■General

This research report and marketing materials for Vietnamese securities are originally prepared and issued by the Research Center of KIS Vietnam Securities Corp., an organization licensed with the State Securities Commission of Vietnam. The analyst(s) who participated in preparing and issuing this research report and marketing materials is/are licensed and regulated by the State Securities Commission of Vietnam in Vietnam only. This report and marketing materials are copyrighted and may not be copied, redistributed, forwarded or altered in any way without the consent of KIS Vietnam Securities Corp..

This research report and marketing materials are for information purposes only. They are not and should not be construed as an offer or solicitation of an offer to purchase or sell any securities or other financial instruments or to participate in any trading strategy. This research report and marketing materials do not provide individually tailored investment advice. This research report and marketing materials do not take into account individual investor circumstances, objectives or needs, and are not intended as recommendations of particular securities, financial instruments or strategies to any particular investor. The securities and other financial instruments discussed in this research report and marketing materials must make their own independent decisions regarding any securities or financial instruments mentioned herein and investors should seek the advice of a financial adviser. KIS Vietnam Securities Corp., does not undertake that investors will obtain any profits, nor will it share with investors any investment profits. KIS Vietnam Securities Corp., its affiliates, or their affiliates and directors, officers, employees or agents of each of them disclaim any and all responsibility or liability whatsoever for any loss (director consequential) or damage arising out of the use of all or any part of this report or its contents or otherwise arising in connection therewith. Information and opinions contained herein are subject to change without notice and may differ or be contrary to opinions expressed by other business areas or KIS Vietnam Securities Corp. The final investment decision is based on the client's judgment, and this research report and marketing materials cannot be used as evidence in any legal dispute related to investment decisions.

■ Country-specific disclaimer

United States: This report is distributed in the U.S. by Korea Investment & Securities America, Inc., a member of FINRA/SIPC, and is only intended for major U.S. institutional investors as defined in Rule 15a-6(a)(2) under the U.S. Securities Exchange Act of 1934. All U.S. persons that receive this document by their acceptance thereof represent and warrant that they are a major U.S. institutional investor and have not received this report under any express or implied understanding that they will direct commission income to Korea Investment & Securities, Co., Ltd. or its affiliates. Pursuant to Rule 15a-6(a)(3), any U.S. recipient of this document wishing to effect a transaction in any securities discussed herein should contact and place orders with Korea Investment & Securities America, Inc., which accepts responsibility for the contents of this report in the U.S. The securities described in this report may not have been registered under the U.S. Securities Act of 1933, as amended, and, in such case, may not be offered or sold in the U.S. or to U.S. person absent registration or an applicable exemption from the registration requirement.

United Kingdom: This report is not an invitation nor is it intended to be an inducement to engage in investment activity for the purpose of section 21 of the Financial Services and Markets Act 2000 of the United Kingdom ("FSMA"). To the extent that this report does constitute such an invitation or inducement, it is directed only at (i) persons who are investment professionals within the meaning of Article 19(5) of the Financial Services and Markets Act 2000 (Financial Promotion) Order 2005 (as amended) of the United Kingdom (the "Financial Promotion Order"); (ii) persons who fall within Articles 49(2)(a) to (d) ("high net worth companies, unincorporated associations etc.") of the Financial Promotion Order; and (iii) any other persons to whom this report can, for the purposes of section 21 of FSMA, otherwise lawfully be made (all such persons together being referred to as "relevant persons"). Any investment or investment activity to which this report relates is available only to relevant persons and will be engaged in only with relevant persons. Persons who are not relevant persons must not act or rely on this report.

Hong Kong: This research report and marketing materials may be distributed in Hong Kong to institutional clients by Korea Investment & Securities Asia Limited (KISA), a Hong Kong representative subsidiary of Korea Investment & Securities Co., Ltd., and may not otherwise be distributed to any other party. KISA provides equity sales service to institutional clients in Hong Kong for Korean securities under its sole discretion, and is thus solely responsible for provision of the aforementioned equity selling activities in Hong Kong. All requests by and correspondence with Hong Kong investors involving securities discussed in this report and marketing materials must be effected through KISA, which is registered with The Securities & Futures Commission (SFC) of Hong Kong. Korea Investment & Securities Co., Ltd. is not a registered financial institution under Hong Kong's SFC.

Singapore: This report is provided pursuant to the financial advisory licensing exemption under Regulation 27(1)(e) of the Financial Advisers Regulation of Singapore and accordingly may only be provided to persons in Singapore who are "institutional investors" as defined in Section 4A of the Securities and Futures Act, Chapter 289 of Singapore. This report is intended only for the person to whom Korea Investment & Securities Co., Ltd. has provided this report and such person may not send, forward or transmit in any way this report or any copy of this report to any other person. Please contact Korea Investment & Securities Singapore Pte Ltd in respect of any matters arising from, or in connection with, the analysis or report (Contact Number: 65 6501 5600).

Copyright © 2022 KIS Vietnam Securities Corp.. All rights reserved. No part of this report may be reproduced or distributed in any manner without permission of KIS Vietnam Securities Corp..