### Fixed-income Perspectives

## The money market is on the way to return stable

#### SBV strengthens the liquidity injection

In the 41<sup>st</sup> week of 2022 (from 10<sup>th</sup> to 16<sup>th</sup> October), SBV continued to pour liquidity into the banking system for the third consecutive week to resolve the money market stress. Accordingly, SBV has sharply increased repo offering to VND89.45tn from VND41.69tn last week, resulting in a net inflow of VND47.76tn to its counterparties this week. As per the T-bill transaction, 41W22 recorded no new offering while witnessing a notable maturity of VND30.40tn, adding significant liquidity to the banking system.

#### Interbank rates decline on SBV's liquidity support

SBV strengthened its liquidity support this week with much more repo offerings, mainly causing interbank rates to decrease sharply. Generally, the interest rate on interbank loans declined sharply with a much lower trading value, indicating that borrowing demand for short-term loans was easing.

#### **USDVND** increases dramatically

USDVND witnessed a significant advance followed by the rise of DXY. In general, the USDVND increased by 0.98% compared with last week with a peak on Friday at VND24,115. SBV has continued to keep their selling rate of USD to 23,925 to stabilize the exchange rate and prevent the VND from depreciating against the U.S dollar. Currently, VND cumulatively depreciated by 5.56% compared with the U.S dollar.

#### **KIS leading economic index**

	4Q21	1Q22	2Q22	3Q22	2020	2021	2022F
GDP (%)	5.22	5.03	7.72	13.67	2.91	2.58	8.50
Trade balance (USD bn)	5.38	1.50	(0.75)	5.78	19.86	4.00	7.71
CPI (%)	1.89	2.50	2.96	3.32	3.24	1.84	3.30
Discount rate (%)	2.50	2.50	2.50	3.50	2.50	2.50	4.00
USD/VND	22,787	22,900	23,139	23,712	23,252	22,936	24,500
US GDP (%)	6.90	(1.60)	NA	NA	(3.40)	5.60	NA
China GDP (%)	4.00	4.80	NA	NA	2.20	8.00	NA

Source: KIS

### **Fixed-income**

Weekly 18 Oct 2022

#### Contents

I. SBV strengthens the liquidity injection1
II. Interbank rates decline on SBV's liquidity support 3 $$
III. Higher offered yields sustain G bond auction
success4
IV. The selling pressure in $2^{\text{nd}}$ G-bond market eases $\ldots . 6$
V. USDVND increases dramatically7
Macro scorecard9

Y Nguyen

Y.nt@kisvn.vn

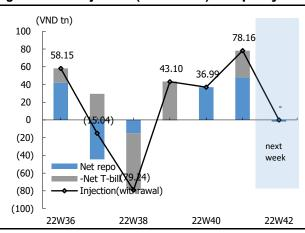
Nhan Tong nhan.tt@kisvn.vn

Analysts who prepared this report are registered as research analysts in Vietnam but not in any other jurisdiction, including the U.S. PLEASE SEE ANALYST CERTIFICATIONS AND IMPORTANT DISCLOSURES & DISCLAIMERS AT THE END OF THIS REPORT.

# I. SBV strengthens the liquidity injection

SBV pours liquidity in third consecutive weeks into the banking system In the 41<sup>st</sup> week of 2022 (from 10th to 16<sup>th</sup> October), SBV continued to pour liquidity into the banking system for the third consecutive week to resolve the money market stress. Accordingly, SBV has sharply increased repo offering with multiple terms, including 7-, 14-, and 28-day, to VND89.45tn from VND41.69tn last week, resulting in a net inflow of VND47.76tn to its counterparties this week. As per the T-bill transaction, 41W22 recorded no new offering while witnessing a notable maturity of VND30.40tn, adding significant liquidity to the banking system.

This week, stabilizing the liquidity condition in the banking system is still SBV's top priority. The winning interest rate notably declined to 5.00% from around 6.0% last week, indicating that SBV was firmly implementing monetary tools to prevent the banking system from liquidity shocks. Hence, we predict that the central bank could pay more attention to the liquidity condition with more money injections.



#### Figure 1. Net injection (withdrawal) of liquidity

#### Table 1. Historical policy rate change

Effective date	Discount rate (%)	Refinancing rate (%)
September 23, 2022	3.5↑	5.0↑
October 1, 2020	2.5↓	4.0↓
May 13, 2020	3.0↓	4.5↓
March 17, 2020	3.5↓	5.0↓
September 16, 2019	4.0↓	6.0↓
July 10, 2017	4.3↓	6.3↓
March 18, 2014	4.5↓	6.5↓
May 13, 2013	5.0↓	7.0↓

Source: SBV, Bloomberg, KIS

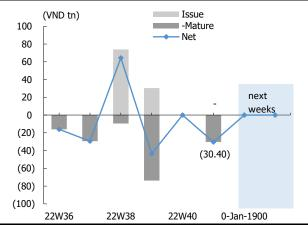
Source: SBV, Bloomberg, KIS

Issue date	Maturity date	Tenor (days)	Issued amount (VND tn)	Winning rate (%)
10-Oct-2022	24-Oct-2022	14	15.00	5.50
10-Oct-2022	7-Nov-2022	28	6.68	5.00
11-Oct-2022	25-Oct-2022	14	4.09	5.00
11-Oct-2022	8-Nov-2022	28	22.00	5.00
12-Oct-2022	26-Oct-2022	14	6.67	5.00
12-Oct-2022	9-Nov-2022	28	20.00	5.00
13-Oct-2022	20-Oct-2022	7	0.64	5.00
13-Oct-2022	27-Oct-2022	14	10.00	5.00
14-Oct-2022	21-Oct-2022	7	1.32	5.00
14-Oct-2022	28-Oct-2022	14	3.06	5.00

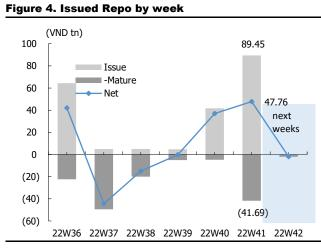
#### Table 2. Daily repo transactions of this week

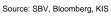
Source: SBV, Bloomberg, KIS



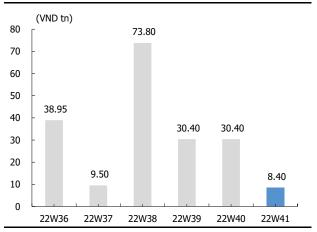


Source: SBV, Bloomberg, KIS



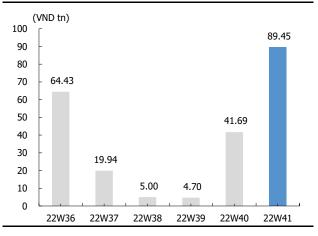


#### Figure 3. Outstanding T-bill by week



Source: SBV, Bloomberg, KIS

#### Figure 5. Outstanding Repo by week

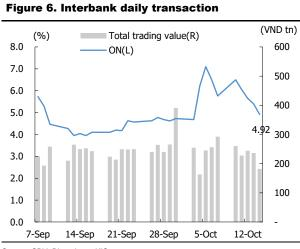


Source: SBV, Bloomberg, KIS

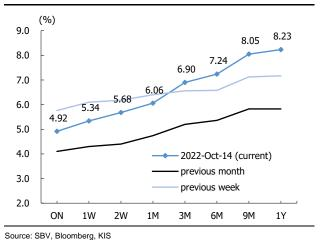
## II. Interbank rates decline on SBV's liquidity support

SBV strengthened its liquidity support this week with much more repo offerings, mainly causing interbank rates to decrease sharply. Generally, the interest rate on interbank loans was lower while transaction value reduced significantly, indicating that suppliers tend to require a higher interest rate to compensate for liquidity risk at this moment.

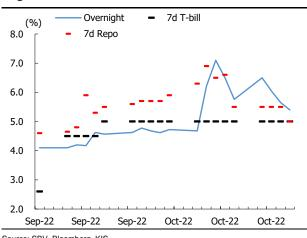
Specifically, overnight (ON) interest rates on the last trading session of this week decreased by 84basis points (bps) to 4.92%. Besides, 1-week, 2-week, and 1-month witnessed the same trend which declined by 76bps, 50bps, and 36bps while the 3-month increased 34bps compared to the previous Friday to 5.34%. The movement of longer-term loans was less notable when 6-month and 9-month interest rates increased by 93bps and 107bps, reaching 7.24% and 8.05%, respectively. Trading value declined slightly by 5.07% compared to the previous week to reach VND1,150.72tn this week, or around VND230.15tn per trading session.



#### Figure 7. Interbank rate curve

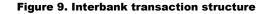


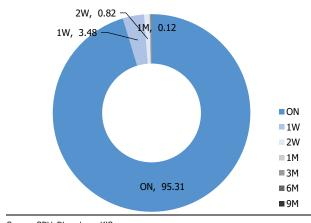
Source: SBV, Bloomberg, KIS



#### Figure 8. Interbank rate corridor

Source: SBV, Bloomberg, KIS





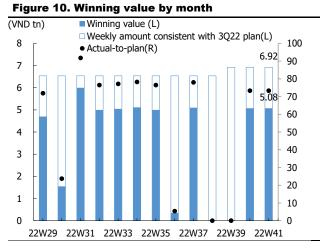
Source: SBV, Bloomberg, KIS

### III. Higher offered yields sustain Gbond auction success

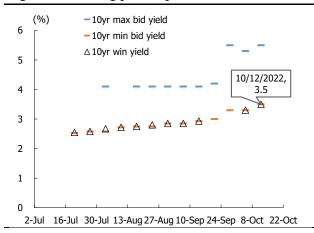
G-bond auction remains successful This week, the government bond (G-bond) auction remained successful when the offered yields rose further, indicating that this fixed-income instrument has become more attractive to investors. Specifically, 41W22 recorded a winning amount of VND5.08tn (VND2.50tn for the 10-year tenor and VND2.58tn for the 15-year tenor) from VND6.50tn offered by VST. 41W22's issuance equals 73.31% of the weekly plan, estimated from the 4Q22 target of VND90.00tn, and resulted in a cumulative amount of VND117.73tn, accounting for 29.43% of the 2022 plan.

Offered yields in the primary G-bond market have increased further under the recent development of the secondary market, mainly contributing to the improvement in the auction result. The interest rate for the 10-year tenor rose by 20basis points (bps) compared to last week, reaching 3.50% and steadily surpassing the anchoring level of 3.0%. Similarly, the 15-year G-bond yield increased by 20bps to 3.80% this week.

The liquidity condition in the money market has become tighter this week after the arrestment of parties related to VTP, one of Vietnam's top real estate developers, transmitting upward pressure to the secondary G-bond market. Hence, fixed-income investors can easily buy G-bond with the same maturity at more attractive prices and consequently put higher bidding rates in the primary market. VST has gradually lifted the 10-year winning yield to regain investors' attention. Therefore, we predict the G-bond auction could be successful further in the coming weeks, especially when the liquidity condition in the money market returns stable.

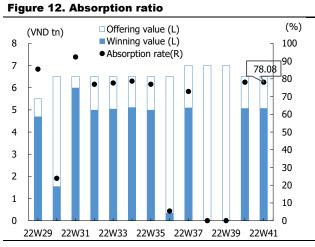


#### Figure 11. Winning yields by week



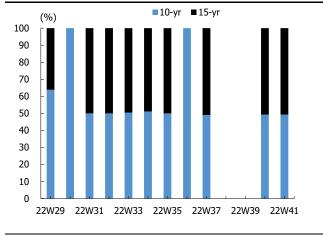
Source: HNX, KIS

Source: HNX, KIS



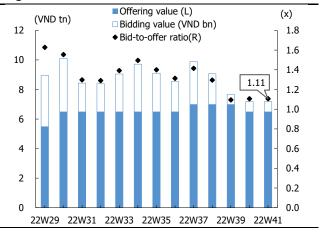
Source: HNX, KIS





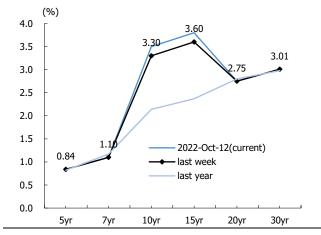
Source: HNX, KIS

#### Figure 13. Bid-to-offer ratio



Source: HNX, KIS



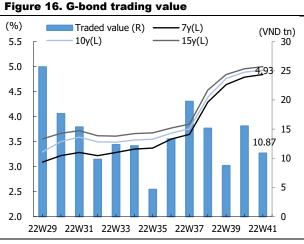


Source: HNX, KIS

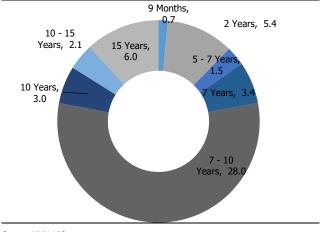
## IV. The selling pressure in 2<sup>nd</sup> G-bond market eases

The selling pressure of Gbond in 2<sup>nd</sup> market eases The G-bond yield slowed down this week with a significantly lower trading volume, indicating that selling pressure eased while buyers remained hesitant in making investment decisions for this fixed-income instrument. Specifically, yields on 7-year, 10-year, and 15-year tenors (most traded tenors) rose by 4basis points (bps), 4bps, and 4bps to reach 4.84%, 4.93%, and 5.00% this week, respectively.

The weekly traded value reached VND10.87tn for five trading sessions, declining by 30.00% compared to the previous week. Short-term loans in the money market have become less expensive as SBV re-directed its open market transactions to resolve the liquidity shortage, mainly explaining the slowdown in G-bond yield this week. Regarding value structure, transactions continued focusing on tenors from 7 to 15 years with a joint portion of 42.40%.



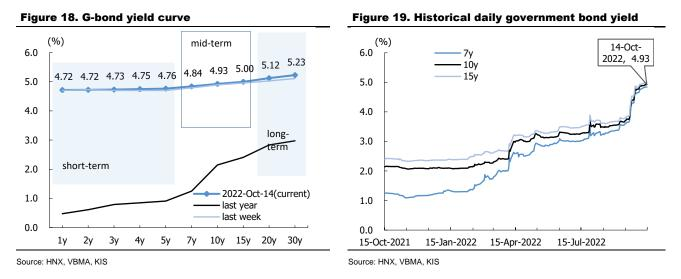




Source: HNX, KIS



The increase in G-bond yield tended to focus on the short end, causing the curve to be less steep this week. Accordingly, short-term tenors (less than seven years), mid-term tenors (7 to 15 years), and long-term (above 15 years) increased by 3bps, 4bps, and 11bps on average this week, respectively.



### V. USDVND increases dramatically

#### USDVND witnessed a significant advance

In comparison with last week's data, the USDVND witnessed a significant advance followed by the rise of DXY. In general, the USDVND increased by 0.98% compared with last week with a peak on Friday at VND24,115. This week, DXY increased 0.46% WoW to over 113 points due to higher-thanexpected inflation data. Specifically, the annual core-inflation rate in the US accelerated to 6.6% in September of 2022, the highest since 1982 from 6.3% in the previous month and above market forecasts of 6.5%. Besides, coreinflation (%MoM) increased 0.6% beating the forecast of 0.5% rise. Rising costs for housing, food, and medical care contributed the most to September's monthly increase. The data showed that the Fed's interest rate hike just has a little impact on controlling the inflation. After the data released, the DXY witnessed a rebound as investors are betting the Fed will keep their hawkish policy to combat inflation. According to the CME Fed-Watch tool, 81.3% investors think that Fed will increase 75bps on November while 18.7% investors are betting that Fed will increase the rate aggressively to 100bps.

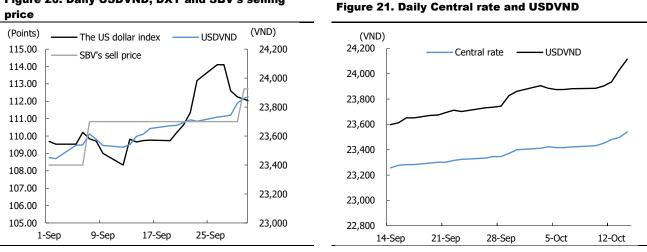


Figure 20. Daily USDVND, DXY and SBV's selling

Source: SBV, Bloomberg

Source: SBV, Bloomberg

Last week, the central rate was lifted significantly by 119bps, from VND23,422 to VND23,541. Meanwhile, the exchange rate at commercial banks at the end of the week also increased dramatically by 0.98% WoW, from VND23,882 to VND24,115.

In addition, SBV has continued to keep its selling price of the greenback at VND23,925 (0.95%-higher compared with previous adjustment). This is the fourth time this year that the State Bank has raised the selling price of USD. The action of SBV this time shows the determination to stabilize the exchange rate and prevent the VND from depreciating against the U.S dollar.

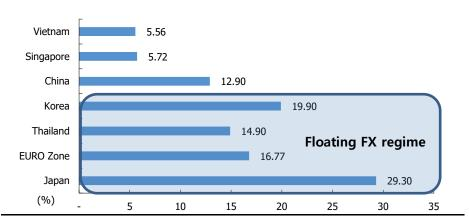


Figure 22. YTD performance of local currencies

Source: Bloomberg, KIS

Last week, Vietnam was depreciated around 5.56% so far this year (YTD) against the greenback. However, Vietnam continued to maintained its position as the nation with the least depreciation against the U.S. dollar while China has dropped to around 12.90% (YTD). In contrast, countries with the floating FX regime, such as Japan and European nations, experienced a severe depreciation against the U.S. dollar. Last week, Japan was depreciated roughly 29.30% (YTD) against the greenback followed by Korea and the Eurozone.

#### Macro scorecard

	22-May	22-Jun	22-Jul	22-Aug	22-Sep	4Q21	1Q22	2Q22	3Q22	2018	2019	2020	2021
Real GDP growth (%)						5.22	5.03	7.72	13.67	7.08	7.03	2.91	2.58
Registered FDI (USD bn)	0.98	2.32	1.51	1.23	1.92	9.01	8.91	5.12	4.67	35.47	38.02	28.53	31.15
GDP per capita (USD)										3,202	3,398	3,521	3,725
Unemployment rate (%)										2.21	2.25	2.48	3.22
Export (USD bn)	30.48	32.65	30.32	33.38	29.94	95.26	86.01	96.83	96.48	243.5	263.6	282.7	335.7
Import (USD bn)	32.21	32.37	30.30	30.96	28.80	88.72	87.45	97.58	90.71	236.7	254.4	263	331.1
Export growth (%)	16.38	19.98	8.87	22.14	10.35	20.43	13.43	21.02	17.22	13.19	8.16	7.02	18.74
Import growth (%)	12.85	16.32	3.42	12.42	6.45	15.42	15.17	15.72	8.12	11.01	7.41	3.81	25.9
Inflation (%)	2.86	3.37	3.14	2.89	3.94	1.89	1.92	2.96	3.32	3.54	2.79	3.24	1.84
USD/VND	23,195	23,254	23,343	23,417	23,712	22,790	22,837	23,139	23,712	23,175	23,173	23,126	22,790
Credit growth (%)	7.62	8.51	9.14	9.62	10.47	12.97	4.13	8.51	10.47	10.77	13.75	12.17	12.97
10Y gov't bond (%)	3.25	3.38	3.50	3.37	4.39	2.11	2.40	3.38	4.39	5.07	3.37	2.01	2.11

Source: GSO, Bloomberg, FIA, IMF

#### \*\*Glossary

\* Winning yield rate = each group's highest bidding rate, ~3.5% \* Absorption rate = winning value / offering value, ~78% \* Bid to offer ratio = offering value / bidding value, ~1.1x \* DXY = U.S. Dollar Index, ~113

- \* OMO = Open market operation
- \* Tenor = due for payment
- \* ON = overnight interbank interest rate, ~4.92%

#### **Global Disclaimer**

#### General

This research report and marketing materials for Vietnamese securities are originally prepared and issued by the Research Center of KIS Vietnam Securities Corp., an organization licensed with the State Securities Commission of Vietnam. The analyst(s) who participated in preparing and issuing this research report and marketing materials is/are licensed and regulated by the State Securities Commission of Vietnam in Vietnam only. This report and marketing materials are copyrighted and may not be copied, redistributed, forwarded or altered in any way without the consent of KIS Vietnam Securities Corp..

This research report and marketing materials are for information purposes only. They are not and should not be construed as an offer or solicitation of an offer to purchase or sell any securities or other financial instruments or to participate in any trading strategy. This research report and marketing materials do not provide individually tailored investment advice. This research report and marketing materials do not provide individually tailored investment advice. This research report and marketing materials do not take into account individual investor circumstances, objectives or needs, and are not intended as recommendations of particular securities, financial instruments or strategies to any particular investor. The securities and other financial instruments discussed in this research report and marketing materials may not be suitable for all investors. The recipient of this research report and marketing materials must make their own independent decisions regarding any securities or financial instruments mentioned herein and investors should seek the advice of a financial adviser. KIS Vietnam Securities Corp. does not undertake that investors will obtain any profits, nor will it share with investors any investment profits. KIS Vietnam Securities Corp. Its affiliates, or their affiliates and directors, officers, employees or agents of each of them disclaim any and all responsibility or liability whatsoever for any loss (director consequential) or damage arising out of the use of all or any part of this report or its contents or otherwise arising in connection therewith. Information and opinions contained herein are subject to change without notice and may differ or be contrary to opinions expressed by other business areas or KIS Vietnam Securities Corp. The final investment decision is based on the client's judgment, and this research report and marketing materials cannot be used as evidence in any legal dispute related to investment decisions.

#### Country-specific disclaimer

**United States:** This report is distributed in the U.S. by Korea Investment & Securities America, Inc., a member of FINRA/SIPC, and is only intended for major U.S. institutional investors as defined in Rule 15a-6(a)(2) under the U.S. Securities Exchange Act of 1934. All U.S. persons that receive this document by their acceptance thereof represent and warrant that they are a major U.S. institutional investor and have not received this report under any express or implied understanding that they will direct commission income to Korea Investment & Securities, Co., Ltd. or its affiliates. Pursuant to Rule 15a-6(a)(3), any U.S. recipient of this document wishing to effect a transaction in any securities discussed herein should contact and place orders with Korea Investment & Securities America, Inc., which accepts responsibility for the contents of this report in the U.S. The securities described in this report may not have been registered under the U.S. Securities Act of 1933, as amended, and, in such case, may not be offered or sold in the U.S. or to U.S. person absent registration or an applicable exemption from the registration requirement.

**United Kingdom:** This report is not an invitation nor is it intended to be an inducement to engage in investment activity for the purpose of section 21 of the Financial Services and Markets Act 2000 of the United Kingdom ("FSMA"). To the extent that this report does constitute such an invitation or inducement, it is directed only at (i) persons who are investment professionals within the meaning of Article 19(5) of the Financial Services and Markets Act 2000 (Financial Promotion) Order 2005 (as amended) of the United Kingdom (the "Financial Promotion Order"); (ii) persons who fall within Articles 49(2)(a) to (d) ("high net worth companies, unincorporated associations etc.") of the Financial Promotion Order; and (iii) any other persons to whom this report can, for the purposes of section 21 of FSMA, otherwise lawfully be made (all such persons to gether being referred to as "relevant persons"). Any investment or investment activity to which this report relates is available only to relevant persons who are not relevant persons must not act or rely on this report.

Hong Kong: This research report and marketing materials may be distributed in Hong Kong to institutional clients by Korea Investment & Securities Asia Limited (KISA), a Hong Kong representative subsidiary of Korea Investment & Securities Co., Ltd., and may not otherwise be distributed to any other party. KISA provides equity sales service to institutional clients in Hong Kong for Korean securities under its sole discretion, and is thus solely responsible for provision of the aforementioned equity selling activities in Hong Kong. All requests by and correspondence with Hong Kong investors involving securities discussed in this report and marketing materials must be effected through KISA, which is registered with The Securities & Futures Commission (SFC) of Hong Kong. Korea Investment & Securities Co., Ltd. is not a registered financial institution under Hong Kong's SFC.

**Singapore:** This report is provided pursuant to the financial advisory licensing exemption under Regulation 27(1)(e) of the Financial Advisers Regulation of Singapore and accordingly may only be provided to persons in Singapore who are "institutional investors" as defined in Section 4A of the Securities and Futures Act, Chapter 289 of Singapore. This report is intended only for the person to whom Korea Investment & Securities Co., Ltd. has provided this report and such person may not send, forward or transmit in any way this report or any copy of this report to any other person. Please contact Korea Investment & Securities Singapore Pte Ltd in respect of any matters arising from, or in connection with, the analysis or report (Contact Number: 65 6501 5600).

Copyright © 2022 KIS Vietnam Securities Corp. All rights reserved. No part of this report may be reproduced or distributed in any manner without permission of KIS Vietnam Securities Corp.



#### VIET NAM

JAE HEUNG LEE, Business Director (jhlee@kisvn.vn +8428 3914 8585 - 1466) UYEN LAM, Head of Institutional Brokerage (uyen.lh@kisvn.vn +8428 3914 8585 - 1444) KIS Vietnam Securities Corporation 3rd floor, 180-192 Nguyen Cong Tru, Nguyen Thai Binh Ward, District 1, Ho Chi Minh City. Fax: 8428 3821-6898

#### SOUTH KOREA

YEONG KEUN JOO, Managing Director, Head of International Business Division (ykjoo@truefriend.com, +822 3276 5157) PAUL CHUNG, Sales Trading (pchung@truefriend.com +822 3276 5843) 27-1 Yoido-dong, Youngdeungpo-ku, Seoul 150-745, Korea Toll free: US 1 866 258 2552 HK 800 964 464 SG 800 8211 320 Fax: 822 3276 5681~3 Telex: K2296

#### **NEW YORK**

DONG KIM, Managing Director (dkim@kisamerica.com +1 212 314 0681) HOON SULL, Head of Sales (hoonsull@kisamerica.com +1 212 314 0686) Korea Investment & Securities America, Inc. 1350 Avenue of the Americas, Suite 1110 New York, NY 10019 Fax: 1 212 314 0699

#### HONG KONG

GREGORY KIM, Managing Director, Head of HK Sales (greg.kim @kisasia.com +852 2530 8915) Korea Investment & Securities Asia, Ltd. Suite 2220, Jardine House 1 Connaught Place, Central, Hong Kong Fax: 852-2530-1516

#### SINGAPORE

ALEX JUN, Managing Director, Head of Singapore Sales (alex@kisasia.com.sg +65 6501 5602) CHARLES AN, Sales (alex.jun@kisasia.com.sg +65 6501 5601) Korea Investment & Securities Singapore Pte Ltd 1 Raffles Place, #43-04, One Raffles Place Singapore 048616 Fax: 65 6501 5617

#### LONDON

Min Suk Key, Managing Director (peterkey@kiseurope.com +44 207 065 2766) Korea Investment & Securities Europe, Ltd. 2nd Floor, 35-39 Moorgate London EC2R 6AR Fax: 44-207-236-4811

This report has been prepared by KIS Vietnam Securities Corp. and is provided for information purposes only. Under no circumstances is it to be used or considered as an offer to sell, or a solicitation of any offer to buy. While all reasonable care has been taken to ensure that the information contained herein is not untrue or misleading at the time of publication, we make no representation as to its accuracy or completeness and it should not be relied upon as such. This report is provided solely for the information of professional investors who are expected to make their own investment decisions without undue reliance on this report and the company accepts no liability whatsoever for any direct or consequential loss arising from any use of this report or its contents. This report is not intended for the use of private investors.

Copyright © 2020 KIS Vietnam Securities Corp. All rights reserved. No part of this report may be reproduced or distributed in any manner without permission of KIS Vietnam Securities Corp.