

Covered warrant

18 May 2022

Foreign demand comes back

Market overview

Last week, trading activity increased across the covered warrant market. Particularly, trading volume ticked up, recorded at 125mn shares, approximately VND87bn, up 25% WoW. With trading value by underlying asset, covered warrants which have FPT as the underlying asset attractted the most trading activity, followed by HPG and VPB. By tickers, CFPT2203 (-38.3%) had the highest trading value, followed by CHPG2203 (-48.2%) and CMWG2202 (-61.1%).

Foreign trading activity

Relating to foreign trading activity, the market has turned around to be net bought after being net sold for 8 consecutive months, net buy value was VND0.5bn. By underlying asset, covered warrants which have HPG as the underlying asset kept absorbing the highest trading value from foreigners, followed by VJC and MSN.

By tickers, CFPT2202 (-40%), CHPG2201 (-46.3%), and CNVL2202 (-34.3%) attracted most of foreign demand whilst large sell orders were placed on CPOW2201 (-51.7%), CHDB2203 (-43.2%), and CVNM2203 (-26.8%).

Note: The cover warrant market is commonly used for short-term trading which means volatility level is extremely high. Notably, covered warrant has the positive correllation with its underlying, the short-term fluctuation in the underlying price could lead to the big move in cover warrant.

Figure 1. CW trading value by underlying asset



Source: FiinPro, KIS

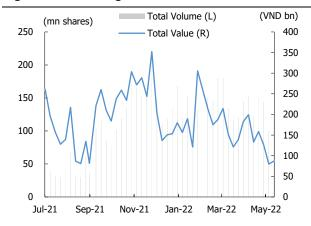
Table 1. Market overview

Number of CW	87
Trading volume (share mn)	125
Trading value (VND bn)	87
Increasing CW	1
Decreasing CW	77
Unchanged CW	1

Source: Fiinpro, KIS

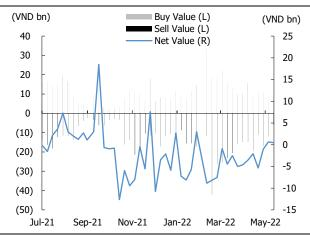
Dang Le dang.lh@kisvn.vn

Figure 2. CW trading value and volume



Source: FiinPro, KIS

Figure 3. Weekly net foreign buy/sell



Source: FiinPro, KIS

Table 3. Top 10 foreign net buy

Table 3. Top 10 foreign net buy (VND, %WoW, VND to										
Ticker	Last Trading Date	Price	% Chg	Buy	Sell	Net				
CFPT2202	24/06/2022	1,020	(40.0)	404	-	404				
CHPG2201	21/10/2022	360	(46.3)	1,309	1,020	289				
CNVL2202	15/08/2022	460	(34.3)	392	169	223				
CVHM2205	15/08/2022	310	(24.4)	346	137	209				
CVJC2201	15/08/2022	410	(8.9)	782	599	182				
CSTB2201	21/09/2022	400	(42.9)	249	91	158				
CVNM2201	21/09/2022	270	(32.5)	162	64	99				
CFPT2201	20/09/2022	920	(38.7)	67	17	50				
CFPT2203	01/08/2022	2,500	(38.3)	41	8	33				
CSTB2202	20/09/2022	720	(55.0)	29	-	29				

Source: FiinPro, KIS Data as of 09-13 May 2022

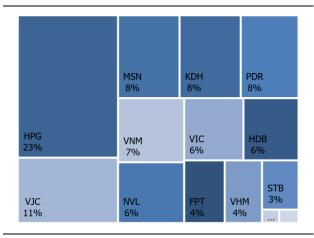
Table 2. Top 10 trading value

(VND, %WoW, VND, VND bn)

Ticker	Last Trading Date	Price	% Chg	Trading value
CFPT2203	01/08/2022	2,500	(38.3)	23.99
CHPG2203	20/09/2022	430	(48.2)	4.52
CMWG2202	01/08/2022	1,090	(61.1)	4.31
CFPT2201	20/09/2022	920	(38.7)	3.85
CVPB2202	18/07/2022	280	(73.1)	3.59
CFPT2202	24/06/2022	1,020	(40.0)	3.41
CHPG2201	21/10/2022	360	(46.3)	2.42
CKDH2203	18/07/2022	340	(77.5)	2.17
CHPG2208	07/10/2022	1,100	-	2.07
CPNJ2201	20/09/2022	1,750	(31.4)	2.06

Source: FiinPro, KIS

Figure 4. Foreign trading by underlying asset



Source: FiinPro, KIS

Table 4. Top 10 foreign net sell

(VND, %WoW, VND bn)

Ticker	Last Trading Date	Price	% Chg	Buy	Sell	Net
CPOW2201	15/07/2022	140	(51.7)	46	514	(468)
CHDB2203	15/08/2022	250	(43.2)	163	456	(293)
CVNM2203	15/08/2022	300	(26.8)	223	447	(225)
CPOW2202	15/11/2022	320	(40.7)	473	691	(218)
CVRE2203	15/08/2022	360	(53.8)	303	519	(216)
CHPG2206	15/08/2022	280	(42.9)	193	336	(143)
CPDR2202	15/08/2022	290	(43.1)	381	510	(129)
CKDH2201	05/10/2022	230	(48.9)	233	335	(102)
CVIC2202	15/08/2022	620	(12.7)	333	416	(83)
CNVL2201	05/10/2022	370	(31.5)	114	170	(56)

Source: FiinPro, KIS Data as of 09-13 May 2022

Table 5. Covered warrant statistic by VN30 constituent

(VND bn, %, Shares)

Underlying asset	Name	Industry	Market Cap	Foreign ownership	CW number	CW market cap	CW trading value	CW trading volume
ACB	Asia Commercial Bank	Financials	74,574	30.0	4	7	2.0	5,432,600
BID	BIDV	Financials	162,884	16.8	-	-	-	-
BVH	Bao Viet Group	Financials	35,557	26.3	-	-	-	-
CTG	VietinBank	Financials	117,981	25.9	-	-	-	-
FPT	FPT Corp	Information Technology	85,203	49.0	5	32	31.6	14,142,700
GAS	PetroVietnam Gas	Utilities	181,825	2.9	-	-	-	-
GVR	Viet Nam Rubber Group	Materials	87,400	0.5	-	-	-	-
HDB	HDBank	Financials	45,275	16.0	4	4	1.0	3,168,300
HPG	Hoa Phat Group	Materials	162,367	21.7	10	33	10.9	22,091,900
KDH	Khang Dien House	Real Estate	25,267	32.8	5	5	3.5	6,961,900
MBB	MBBank	Financials	92,947	23.2	2	10	0.8	546,700
MSN	Masan Group	Consumer Staples	127,781	28.6	3	6	1.4	2,795,800
MWG	Mobile World Investment	Consumer Discretionary	90,039	49.0	5	23	6.1	5,034,700
NVL	Novaland	Real Estate	146,229	6.4	3	8	0.9	1,933,500
PDR	Phat Dat Real Estate	Real Estate	36,672	2.3	2	3	1.0	2,188,300
PLX	Petrolimex	Energy	49,680	17.2	-	-	-	-
PNJ	Phu Nhuan Jewelry	Consumer Discretionary	23,752	49.0	2	9	2.1	1,448,300
POW	PV Power	Utilities	27,166	2.0	2	2	1.8	5,656,000
SAB	SABECO	Consumer Staples	101,194	62.7	-	-	-	-
SSI	SSI Securities Corp.	Financials	27,102	37.4	-	-	-	-
STB	Sacombank	Financials	35,913	21.3	6	11	2.0	7,309,600
TCB	Techcombank	Financials	114,456	22.5	5	9	3.2	10,554,000
TPB	Tien Phong Bank	Financials	49,034	30.0	2	4	1.5	4,265,500
VCB	Vietcombank	Financials	351,153	23.6	-	-	-	-
VHM	Vinhomes	Real Estate	286,517	23.4	8	11	4.0	12,073,500
VIC	VinGroup	Real Estate	293,673	12.4	4	7	2.2	3,411,300
VJC	Vietjet Air	Industrials	68,243	16.8	1	1	1.4	3,326,700
VNM	Vinamilk	Consumer Staples	137,519	54.4	5	7	1.7	4,851,500
VPB	VPBank	Financials	128,919	17.5	4	9	4.5	8,792,300
VRE	Vincom Retail	Real Estate	59,648	31.0	5	8	2.3	6,652,200

Source: Bloomberg, Fiinpro, KIS

CW: Covered warrant

Table 6. Trading Covered warrant on HSX

(VND, %)

	Covered			Underlying asset				Time to	Last Trading	
No CW Code	Executive ratio	Issue price	Closing price	Underlying	Exercise price	Breakeven price	Closing %	% Premium	maturity	Date
1 CFPT2202	10.00000 : 1	1,700	1,020	FPT	89,700	99,900	93,600	(3.4)	26	22/06/2022
2 CPNJ2201	8.00000 : 1	2,300	1,790	PNJ	95,500	109,820	97,500	(7.7)	88	16/09/2022
3 CFPT2203	4.00000 : 1	3,800	2,550	FPT	95,000	105,200	93,600	(8.2)	53	29/07/2022
4 CFPT2111	5.00000 : 1	1,990	220	FPT	106,000	107,100	93,600	(9.9)	3	20/05/2022
5 CPNJ2110	4.96890 : 1	2,000	100	PNJ	112,298	112,795	97,500	(10.2)	3	20/05/2022
6 CMWG2202	6.00000 : 1	4,000	1,010	MWG	145,000	151,060	125,100	(12.1)	53	29/07/2022
7 CNVL2202	16.00000 : 1	1,000	500	NVL	79,999	87,999	75,000	(13.0)	63	12/08/2022
8 CMWG2201	10.00000 : 1	2,600	1,860	MWG	134,500	153,100	125,100	(13.3)	88	16/09/2022
9 CMWG2113	6.00000 : 1	2,250	40	MWG	154,000	154,240	125,100	(14.0)	3	20/05/2022
10 CVIC2202	16.00000 : 1	1,100	620	VIC	82,222	92,142	78,000	(14.3)	63	12/08/2022
11 CFPT2108	6.00000 : 1	3,280	1,060	FPT	106,835	113,195	93,600	(14.7)	34	04/07/2022
12 CFPT2201	8.00000 : 1	2,100	970	FPT	106,000	113,760	93,600	(15.1)	88	16/09/2022
13 CMWG2204	10.00000 : 1	3,000	1,150	MWG	145,000	156,500	125,100	(15.2)	101	05/10/2022
14 CMWG2203	7.00000 : 1	1,990	1,230	MWG	148,000	156,610	125,100	(15.3)	93	23/09/2022
15 CHPG2208	5.00000 : 1	2,500	1,120	HPG	40,000	45,600	35,900	(15.7)	101	05/10/2022
16 CVIC2203	10.00000 : 1	1,200	780	VIC	86,000	93,800	78,000	(15.8)	101	05/10/2022
17 CVNM2204	10.00000 : 1	1,500	760	VNM	73,000	80,600	66,100	(16.0)	101	05/10/2022
18 CACB2102	2.00000 : 1	2,900	190	ACB	35,000	35,380	27,500	(16.9)	31	29/06/2022
19 CACB2202	3.00000 : 1	2,150	140	ACB	35,100	35,520	27,500	(17.2)	15	07/06/2022
20 CVPB2203	16.00000 : 1	1,000	550	VPB	28,888	37,688	29,000	(17.3)	41	13/07/2022
21 CHPG2204	5.00000 : 1	1,900	400	HPG	44,500	46,500	35,900	(17.3)	26	22/06/2022
22 CVHM2204	4.00000 : 1	2,700	260	VHM	82,000	83,040	68,000	(17.4)	53	29/07/2022
23 CVHM2205	16.00000 : 1	1,000	300	VHM	78,888	83,688	68,000	(18.0)	63	12/08/2022
24 CVHM2203	10.00000 : 1	1,450	160	VHM	83,000	84,600	68,000	(18.9)	26	22/06/2022
25 CMBB2201	2.00000 : 1	2,700	1,180	MBB	29,500	31,860	24,100	(19.1)	88	16/09/2022
26 CPDR2202	11.72960 : 1	1,200	340	PDR	67,608	71,596	53,600	(19.6)	63	12/08/2022
27 CVNM2202	10.00000 : 1	1,300	150	VNM	83,500	85,000	66,100	(20.4)	26	22/06/2022
28 CVRE2114	1.00000 : 1	3,160	30	VRE	34,000	34,030	25,300	(20.4)	3	20/05/2022
29 CACB2201	4.00000 : 1	1,500	370	ACB	35,500	36,980	27,500	(20.5)	88	16/09/2022
30 CACB2103	1.00000 : 1	3,700	30	ACB	37,000	37,030	27,500	(20.6)	3	20/05/2022
31 CNVL2203	5.00000 : 1	2,150	910	NVL	92,500	97,050	75,000	(21.1)	93	23/09/2022
32 CVPB2202	2.00000 : 1	3,500	320	VPB	39,000	39,640	29,000	(21.4)	43	15/07/2022
33 CVHM2206	5.00000 : 1	1,790	390	VHM	86,000	87,950	68,000	(22.0)	93	23/09/2022
34 CMSN2111	5.82830 : 1	2,950	10	MSN	133,217	133,275	96,900	(22.1)	3	20/05/2022
35 CVNM2203	20.00000 : 1	1,000	290	VNM	81,111	86,911	66,100	(22.1)	63	12/08/2022
36 CMSN2202	8.33670 : 1	2,220	700	MSN	127,552	133,388	96,900	(22.2)	101	05/10/2022
37 CVRE2201	4.00000 : 1	1,200	250	VRE	34,000	35,000	25,300	(22.6)	88	16/09/2022
38 CVIC2109	5.00000 : 1	2,500	20	VIC	102,000	102,100	78,000	(22.6)	3	20/05/2022
39 CVPB2201	5.00000 : 1	1,300	700	VPB	37,000	40,500	29,000	(23.1)	88	16/09/2022
40 CVRE2202	3.00000 : 1	2,400	120	VRE	34,900	35,260	25,300	(23.2)	15	07/06/2022
41 CVRE2204	5.00000 : 1	1,000	460	VRE	33,000	35,300	25,300	(23.3)	101	05/10/2022
42 CHDB2203	5.00000 : 1	1,100	270	HDB	28,888	30,238	22,200	(23.3)	63	12/08/2022
43 CKDH2202	4.00000 : 1	2,080	660	KDH	52,000	54,640	39,300	(23.9)	26	22/06/2022
44 CVHM2113	5.00000 : 1	3,270	90	VHM	90,000	90,450	68,000	(24.1)	31	29/06/2022
45 CVRE2203	4.00000 : 1	1,600	450	VRE	33,979	35,779	25,300	(24.3)	63	12/08/2022
	8.00000 : 1	1,300	210	KDH	53,333	55,013	39,300	(24.4)	63	
46 CKDH2204	0.00000 . 1	1,500			55.555	33.013	39.300	(24.4)	03	12/08/2022

								We	ekly cove	red warrant
48 CHDB2202	3.00000 : 1	2,220	120	HDB	30,500	30,860	22,200	(24.9)	15	07/06/2022
49 CTPB2202	2.00000 : 1	3,700	280	TPB	42,000	42,560	30,000	(25.1)	43	15/07/2022
50 CNVL2201	20.00000 : 1	1,100	420	NVL	93,979	102,379	75,000	(25.2)	99	03/10/2022
51 CTCB2204	5.00000 : 1	2,400	710	TCB	45,000	48,550	33,800	(25.7)	101	05/10/2022
52 CHPG2206	10.00000 : 1	1,000	300	HPG	48,888	51,888	35,900	(25.9)	63	12/08/2022
53 CVPB2204	16.00000 : 1	1,000	700	VPB	30,888	42,088	29,000	(26.0)	128	11/11/2022
54 CVHM2201	16.00000 : 1	1,300	330	VHM	87,678	92,958	68,000	(26.2)	89	19/09/2022
55 CTPB2201	4.00000 : 1	1,800	360	TPB	42,000	43,440	30,000	(26.6)	89	19/09/2022
56 CHPG2119	2.00000 : 1	3,380	20	HPG	53,000	53,040	35,900	(27.5)	3	20/05/2022
57 CHPG2203	4.00000 : 1	2,200	420	HPG	51,500	53,180	35,900	(27.7)	88	16/09/2022
58 CMBB2203	2.00000 : 1	1,900	100	MBB	35,500	35,700	24,100	(27.8)	93	23/09/2022
59 CHPG2207	3.00000 : 1	2,200	580	HPG	51,500	53,240	35,900	(27.8)	93	23/09/2022
60 CKDH2203	2.00000 : 1	5,000	300	KDH	57,000	57,600	39,300	(27.8)	43	15/07/2022
61 CVHM2202	8.00000 : 1	1,700	270	VHM	93,000	95,160	68,000	(27.9)	88	16/09/2022
62 CVNM2201	16.00000 : 1	1,200	270	VNM	89,988	94,308	66,100	(28.2)	89	19/09/2022
63 CHPG2201	10.00000 : 1	1,300	390	HPG	49,666	53,566	35,900	(28.2)	111	19/10/2022
64 CVNM2114	4.91780 : 1	1,780	40	VNM	94,423	94,620	66,100	(28.5)	3	20/05/2022
65 CHDB2204	2.00000 : 1	1,700	490	HDB	31,500	32,480	22,200	(28.6)	93	23/09/2022
66 CVHM2115	10.00000 : 1	1,230	260	VHM	94,000	96,600	68,000	(29.0)	64	15/08/2022
67 CHDB2201	5.00000 : 1	1,500	360	HDB	30,999	32,799	22,200	(29.3)	89	19/09/2022
68 CSTB2202	2.00000 : 1	2,700	670	STB	29,500	30,840	20,450	(29.4)	88	16/09/2022
69 CKDH2205	3.00000 : 1	1,750	290	KDH	58,000	58,870	39,300	(29.4)	93	23/09/2022
70 CMSN2201	16.67340 : 1	2,000	330	MSN	141,723	147,225	96,900	(29.5)	89	19/09/2022
71 CPOW2201	5.00000 : 1	1,000	190	POW	16,666	17,616	11,450	(29.8)	41	13/07/2022
72 CSTB2112	1.00000 : 1	3,800	20	STB	31,000	31,020	20,450	(29.8)	3	20/05/2022
73 CVIC2201	16.00000 : 1	1,500	580	VIC	103,979	113,259	78,000	(30.3)	89	19/09/2022
74 CSTB2201	5.00000 : 1	1,500	350	STB	29,888	31,638	20,450	(31.2)	89	19/09/2022
75 CTCB2203	2.00000 : 1	4,300	260	TCB	52,000	52,520	33,800	(31.3)	53	29/07/2022
76 CTCB2202	5.00000 : 1	2,080	150	TCB	52,000	52,750	33,800	(31.6)	15	07/06/2022
77 CPDR2201	3.66550 : 1	3,000	720	PDR	83,084	85,723	53,600	(32.9)	99	03/10/2022
78 CHPG2202	10.00000 : 1	1,100	410	HPG	53,888	57,988	35,900	(33.7)	89	19/09/2022
79 CKDH2201	8.00000 : 1	1,500	230	KDH	61,618	63,458	39,300	(34.5)	99	03/10/2022
80 CTCB2112	5.00000 : 1	1,970	70	TCB	55,000	55,350	33,800	(34.8)	31	29/06/2022
81 CTCB2201	4.00000 : 1	2,100	260	TCB	55,000	56,040	33,800	(35.6)	88	16/09/2022
82 CHPG2117	5.00000 : 1	2,320	90	HPG	60,000	60,450	35,900	(36.4)	31	29/06/2022
83 CPOW2202	5.00000 : 1	1,000	320	POW	17,999	19,599	11,450	(36.9)	128	11/11/2022
84 CSTB2203	3.00000 : 1	2,680	30	STB	34,800	34,890	20,450	(37.6)	15	07/06/2022
85 CHPG2116	4.00000 : 1	2,830	300	HPG	61,410	62,610	35,900	(38.6)	34	04/07/2022
86 CSTB2205	8.00000 : 1	1,000	200	STB	34,567	36,167	20,450	(39.8)	63	12/08/2022
87 CSTB2206	2.00000 : 1	2,390	270	STB	37,500	38,040	20,450	(42.7)	93	23/09/2022

Source: Bloomberg, Fiinpro, KIS

CW: Covered warrant, Sort by % Premium

Global Disclaimer

■General

This research report and marketing materials for Vietnamese securities are originally prepared and issued by the Research Center of KIS Vietnam Securities Corp., an organization licensed with the State Securities Commission of Vietnam. The analyst(s) who participated in preparing and issuing this research report and marketing materials is/are licensed and regulated by the State Securities Commission of Vietnam in Vietnam only. This report and marketing materials are copyrighted and may not be copied, redistributed, forwarded or altered in any way without the consent of KIS Vietnam Securities Corp..

This research report and marketing materials are for information purposes only. They are not and should not be construed as an offer or solicitation of an offer to purchase or sell any securities or other financial instruments or to participate in any trading strategy. This research report and marketing materials do not provide individually tailored investment advice. This research report and marketing materials do not take into account individual investor circumstances, objectives or needs, and are not intended as recommendations of particular securities, financial instruments or strategies to any particular investor. The securities and other financial instruments discussed in this research report and marketing materials must make their own independent decisions regarding any securities or financial instruments mentioned herein and investors should seek the advice of a financial adviser. KIS Vietnam Securities Corp. does not undertake that investors will obtain any profits, nor will it share with investors any investment profits. KIS Vietnam Securities Corp., its affiliates, or their affiliates and directors, officers, employees or agents of each of them disclaim any and all responsibility or liability whatsoever for any loss (director consequential) or damage arising out of the use of all or any part of this report or its contents or otherwise arising in connection therewith. Information and opinions contained herein are subject to change without notice and may differ or be contrary to opinions expressed by other business areas or KIS Vietnam Securities Corp. The final investment decision is based on the client's judgment, and this research report and marketing materials cannot be used as evidence in any legal dispute related to investment decisions

■ Country-specific disclaimer

United States: This report is distributed in the U.S. by Korea Investment & Securities America, Inc., a member of FINRA/SIPC, and is only intended for major U.S. institutional investors as defined in Rule 15a-6(a)(2) under the U.S. Securities Exchange Act of 1934. All U.S. persons that receive this document by their acceptance thereof represent and warrant that they are a major U.S. institutional investor and have not received this report under any express or implied understanding that they will direct commission income to Korea Investment & Securities, Co., Ltd. or its affiliates. Pursuant to Rule 15a-6(a)(3), any U.S. recipient of this document wishing to effect a transaction in any securities discussed herein should contact and place orders with Korea Investment & Securities America, Inc., which accepts responsibility for the contents of this report in the U.S. The securities described in this report may not have been registered under the U.S. Securities Act of 1933, as amended, and, in such case, may not be offered or sold in the U.S. or to U.S. person absent registration or an applicable exemption from the registration requirement.

United Kingdom: This report is not an invitation nor is it intended to be an inducement to engage in investment activity for the purpose of section 21 of the Financial Services and Markets Act 2000 of the United Kingdom ("FSMA"). To the extent that this report does constitute such an invitation or inducement, it is directed only at (i) persons who are investment professionals within the meaning of Article 19(5) of the Financial Services and Markets Act 2000 (Financial Promotion) Order 2005 (as amended) of the United Kingdom (the "Financial Promotion Order"); (ii) persons who fall within Articles 49(2)(a) to (d) ("high net worth companies, unincorporated associations etc.") of the Financial Promotion Order; and (iii) any other persons to whom this report can, for the purposes of section 21 of FSMA, otherwise lawfully be made (all such persons together being referred to as "relevant persons"). Any investment or investment activity to which this report relates is available only to relevant persons and will be engaged in only with relevant persons. Persons who are not relevant persons must not act or rely on this report.

Hong Kong: This research report and marketing materials may be distributed in Hong Kong to institutional clients by Korea Investment & Securities Asia Limited (KISA), a Hong Kong representative subsidiary of Korea Investment & Securities Co., Ltd., and may not otherwise be distributed to any other party. KISA provides equity sales service to institutional clients in Hong Kong for Korean securities under its sole discretion, and is thus solely responsible for provision of the aforementioned equity selling activities in Hong Kong. All requests by and correspondence with Hong Kong investors involving securities discussed in this report and marketing materials must be effected through KISA, which is registered with The Securities & Futures Commission (SFC) of Hong Kong. Korea Investment & Securities Co., Ltd. is not a registered financial institution under Hong Kong's SFC.

Singapore: This report is provided pursuant to the financial advisory licensing exemption under Regulation 27(1)(e) of the Financial Advisers Regulation of Singapore and accordingly may only be provided to persons in Singapore who are "institutional investors" as defined in Section 4A of the Securities and Futures Act, Chapter 289 of Singapore. This report is intended only for the person to whom Korea Investment & Securities Co., Ltd. has provided this report and such person may not send, forward or transmit in any way this report or any copy of this report to any other person. Please contact Korea Investment & Securities Singapore Pte Ltd in respect of any matters arising from, or in connection with, the analysis or report (Contact Number: 65 6501 5600).

Copyright © 2022 KIS Vietnam Securities Corp. All rights reserved. No part of this report may be reproduced or distributed in any manner without permission of KIS Vietnam Securities Corp.