

Fund Flow Weekly

24 May 2022

Inflow across Vietnam reaches the all-time high

Vietnam foreign flow

Foreign supply overwhelmed demand but selling pressure was not strong. Net sell value was USD4mn.

Particularly, selling activity has turned around to be absorbed the most by Financials and Real Estate due to large sell orders on SSI, STB, VCB, VIC, VHM, and KDH. Besides, Materials continued to be divested the most, mainly driven by solid selling activity on HPG. On the contrary, buying activity kept focusing on Consumer Staples thanks to large buy orders on VNM, MSN, and VHC.

South East Asia ETF flow

Last week, SEA attracted the massive flow of money. Net inflow was USD106mn, fully covered the outflow of the previous week. The inflow of money was mainly driven by the strong money inflow across Vietnam and the stable flow of money across Singapore. However, other countries such as Indonesia and Thailand continued to experience the outflow.

Money inflow across Vietnam reached the all-time high. Net inflow was USD115mn. The positive flow of money was mainly absorbed by VFMVN Diamond and Fubon FTSE Vietnam. Notably, demand on VFMVN Diamond and Fubon FTSE reached the all-time high. Besides, the flow of money also spread to other major ETFs such as VNFIN Lead, FTSE Vietnam, and VFMVN30 which has turned on the signal for the stable flow across Vietnam.

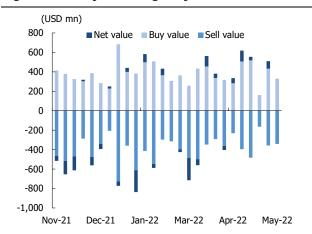
Table 1. Vietnam ETF net flow

Name	Туре	Total AUM	NAV/share	Price	% 1W	% Premium		und I	low (U	ISDmn)
		(USDmn)	(USD)	(USD)	chg	FIGIIIUIII	1W	1M	6M	1Y
X FTSE VIETNAM SWAP	Swap ETF	282.2	36.1	35.3	2.0	(2.3)	1.0	(4.2)	(25.3)	(107.9)
VFMVN30 ETF FUND	ETF	331.4	0.9	0.9	0.8	0.5	2.5	11.7	(44.7)	(9.1)
VANECK VIETNAM ETF	ETF	404.1	15.5	15.5	1.6	(0.2)	(2.3)	(5.7)	(39.5)	(24.7)
SSIAM VNX50 ETF	ETF	13.7	1.0	0.8	8.3	(14.7)	0.0	0.0	0.0	0.0
PREMIA MSCI VIETNAM	ETF	23.8	10.5	10.4	1.6	(1.5)	0.0	(0.5)	(1.8)	1.1
SSIAM VNFIN LEAD	ETF	120	0.7	0.8	(1.1)	2.4	0.7	2.3	13.0	29.9
VFMVN DIAMOND ETF	ETF	672	1.1	1.1	2.5	(0.3)	40.2	59.2	107.3	80.3
VINACAPITAL VN100 ETF	ETF	8.3	0.7	0.7	(7.2)	2.8	0.0	0.3	2.9	2.9
SSIAM VN30 ETF	ETF	3.7	0.7	0.7	(5.0)	0.7	0.0	0.0	(2.1)	(1.6)
MAFM VN30 ETF	ETF	28	0.6	0.6	4.4	5.9	0.0	2.2	(7.3)	(2.3)
FUBON FTSE VIETNAM ETF	ETF	491.0	0.5	0.5	(0.2)	1.2	72.5	72.5	137.4	177.6
KIM GROWTH VN30 ETF	ETF	4	0.4	0.3	(10.3)	(4.9)	0.0	0.0	1.8	1.8

Source: Bloomberg, KIS

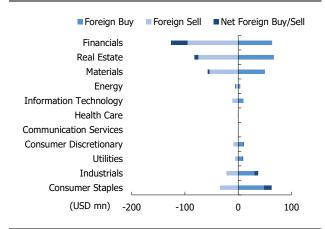
Dang Le dang.lh@kisvn.vn

Figure 1. Weekly net foreign buy/sell



Source: FiinPro, KIS

Figure 3. Net buy/sell by sector, 16-20 May



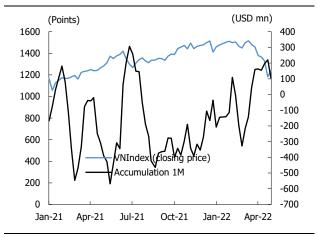
Source: Bloomberg, FiinPro, KIS

Table 2. Top 10 foreign net buys

Table 2. Top 10 foreign net buys				(VND, %WoW, USD mn)			
Ticker	Sector	Price	% Chg	Buy	Sell	Net	
DPM	Materials	55,500	12.1	13.0	3.4	9.6	
VNM	Cons Staples	68,100	3.0	13.3	6.9	6.4	
MSN	Cons Staples	107,800	11.2	16.8	10.9	5.8	
FUEVFVND		26,130	2.5	17.3	11.7	5.6	
DCM	Materials	32,600	16.2	5.9	1.3	4.5	
CTG	Financials	25,900	8.4	7.7	3.3	4.4	
VHC	Cons Staples	89,100	1.8	5.5	2.0	3.5	
HDB	Financials	24,350	9.7	5.1	2.0	3.2	
GMD	Industrials	49,800	(4.2)	3.7	1.1	2.7	
DXG	Real Estate	26,950	0.4	10.3	8.1	2.1	

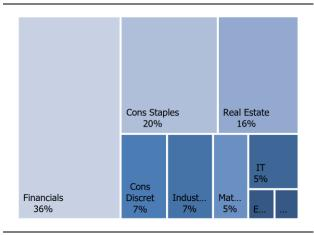
Source: FiinPro, KIS Data as of 16-20 May 2022

Figure 2. VNIndex and 1M accumulative foreign flow



Source: FiinPro, KIS

Figure 4. Foreign holdings by sector



Source: Bloomberg, FiinPro, KIS

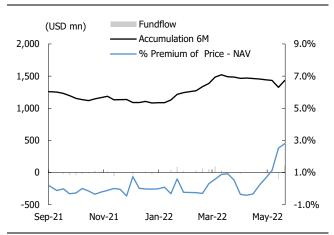
Table 3. Top 10 foreign net sells

(VND, %WoW, USD mn)

Ticker	Sector	Price	% Chg	Buy	Sell	Net
SSI	Financials	28,450	10.3	7.1	32.2	(25.0)
HPG	Materials	37,650	4.9	26.5	44.8	(18.4)
STB	Financials	21,600	5.6	13.0	21.4	(8.4)
VIC	Real Estate	77,800	(0.3)	8.9	14.8	(5.9)
VCB	Financials	75,300	3.2	7.2	12.9	(5.8)
VHM	Real Estate	66,800	(1.8)	16.8	19.7	(2.9)
SHS	Financials	17,400	23.4	0.2	2.3	(2.2)
DGC	Cons Staples	213,000	16.1	7.1	9.0	(1.9)
KDH	Real Estate	41,400	5.3	1.8	3.7	(1.8)
TPB	Financials	31,400	4.7	0.9	2.6	(1.7)

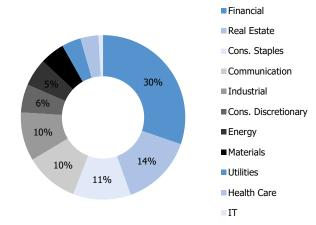
Source: FiinPro, KIS Data as of 16-20 May 2022

Figure 5. Weekly ETF net flow to SEA



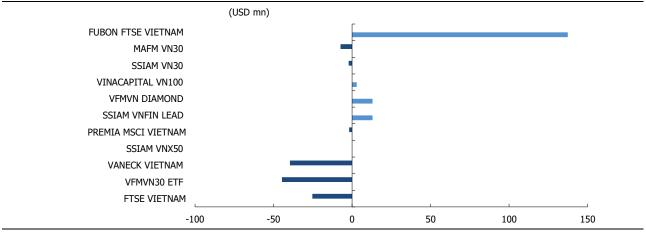
Source: Bloomberg.
Note: SEA includes Indonesia, Malaysia, Philippines, Singapore, Thailand and Vietnam

Figure 7. ETF focus by sector



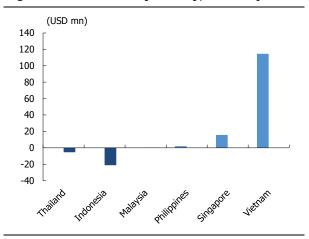
Source: Bloomberg, KIS

Figure 9. Vietnam ETF net flow (6M accumulated)



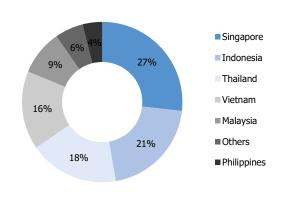
Source: Bloomberg, KIS

Figure 6. ETF net flow by country, 16-20 May



Source: Bloomberg, KIS

Figure 8. ETF focus by country



Source: Bloomberg, KIS

Table 4. ETFs investing in Southeast Asia markets

(USD mn)

Ticker	Name	AUM	Fund focus
1 2810 HK Equity	Premia Dow Jones Emerging Asea	52	ASEAN Countries
2 9810 HK Equity	Premia Dow Jones Emerging Asea	52	ASEAN Countries
3 ASEA US Equity	Global X FTSE Southeast Asia E	43	ASEAN Countries
4 ASEAN SP Equity	CIMB FTSE ASEAN 40	8	ASEAN Countries
5 3099 HK Equity	Xtrackers MSCI Indonesia Swap	90	Indonesia
6 EIDO US Equity	iShares MSCI Indonesia ETF	445	Indonesia
7 H4ZT GR Equity	HSBC MSCI INDONESIA UCITS ETF	75	Indonesia
8 IDX US Equity	VanEck Vectors Indonesia Index	62	Indonesia
9 INDO FP Equity	Lyxor MSCI Indonesia UCITS ETF	41	Indonesia
0 R/LQ45X IJ Equity	Premier ETF LQ-45	138	Indonesia
11 XIIC IJ Equity	Premier ETF Indonesia Consumer	2	Indonesia
12 XIIF IJ Equity	Premier ETF Indonesia Financia	4	Indonesia
13 XIIT IJ Equity	Premier ETF IDX30	172	Indonesia
14 XIJI IJ Equity	Premier ETF Syariah JII		Indonesia
15 XISC IJ Equity	Premier ETF Indonesia State-Ow		Indonesia
6 XISI IJ Equity	Premier ETF SMINFRA18		Indonesia
7 XISR IJ Equity	Premier ETF Sri Kehati		Indonesia
8 XMID LN Equity	Xtrackers MSCI Indonesia Swap		Indonesia
	·		Indonesia
9 XPDV IJ Equity	Pinnacle CORE High Dividend ET		Indonesia
0 XPLC IJ Equity	Pinnacle Indonesia Large-Cap E	·	
1 XPLQ IJ Equity	Pinnacle Enhanced Liquid ETF		Indonesia
2 1560 JP Equity	NEXT FUNDS FTSE Bursa Malaysia		Malaysia
3 3082 HK Equity	Xtrackers MSCI Malaysia UCITS		Malaysia
24 EWM US Equity	iShares MSCI Malaysia ETF		Malaysia
5 FBM30 MK Equity	FTSE BURSA MALAYSIA KLCI ETF F		Malaysia
6 H4ZV GR Equity	HSBC MSCI MALAYSIA UCITS ETF	5	Malaysia
7 MAL FP Equity	Lyxor MSCI Malaysia UCITS ETF	15	Malaysia
8 XCS3 GR Equity	Xtrackers MSCI Malaysia UCITS	25	Malaysia
9 3016 HK Equity	Xtrackers MSCI Philippines UCI	29	Philippines
0 EPHE US Equity	iShares MSCI Philippines ETF	117	Philippines
1 FMETF PM Equity	First Metro Philippine Equity	45	Philippines
2 XPQP GR Equity	Xtrackers MSCI Philippines UCI	37	Philippines
3 3065 HK Equity	Xtrackers MSCI Singapore UCITS	50	Singapore
4 316300 KS Equity	KIM KINDEX Singapore REITs ETF	7	Singapore
5 342140 KS Equity	KIM KINDEX Morningstar Singapo	4	Singapore
6 DBSSTI SP Equity	Nikko AM Singapore STI ETF	27	Singapore
7 EWS US Equity	iShares MSCI Singapore ETF	601	Singapore
8 SINGINC SP Equity	Phillip SING Income ETF		Singapore
9 SREITS SP Equity	Lion-Phillip S-REIT ETF		Singapore
0 STTF SP Equity	SPDR Straits Times Index ETF		Singapore
1 XBAS GR Equity	Xtrackers MSCI Singapore UCITS		Singapore
2 1559 JP Equity	NEXT FUNDS Thai Equity SET50 E		Thailand
3 1DIV TB Equity	ThaiDEX SET High Dividend ETF		Thailand
4 3092 HK Equity	Xtrackers MSCI Thailand UCITS		Thailand
5 BMSCG TB Equity	BCAP Mid Small CG ETF		Thailand
6 BSET100 TB Equity	BCAP SET100 ETF		Thailand
, ,			Thailand
7 BMSCITH TB Equity	BCAP MSCI Thailand ETF		
8 EBANK TB Equity	KTAM SET Garage and ETF Tracker		Thailand
9 ECOMM TB Equity	KTAM SET Commerce ETF Tracker		Thailand
60 EFOOD TB Equity	KTAM SET FOOD and Beverage ETF		Thailand
1 EICT TB Equity	KTAM SET ICT ETF Tracker		Thailand
2 ENGY TB Equity	MTrack Energy ETF		Thailand
3 ENY TB Equity	KTAM SET Energy ETF Tracker	2	Thailand
4 ESET50 TB Equity	KTAM SET50 ETF Tracker	0	Thailand
55 TDEX TB Equity	ThaiDEX SET50 ETF	105	Thailand
66 TH100 TB Equity	ThaiDEX SET100 ETF	0	Thailand
57 THA FP Equity	Lyxor MSCI Thailand UCITS ETF	17	Thailand

Week	W f	fund	fl	NAZ
TYCCK	P. T.	ullu	ш	

59 XCS4 GR Equity	Xtrackers MSCI Thailand UCITS	80	Thailand
60 2804 HK Equity	Premia MSCI Vietnam ETF	24	Vietnam
61 E1VFVN30 VN Equity	VFMVN30 ETF Fund	331	Vietnam
62 FUESSV50 VN Equity	SSIAM VNX50 ETF	14	Vietnam
63 VNM US Equity	VanEck Vectors Vietnam ETF	404	Vietnam
64 XFVT GR Equity	Xtrackers FTSE Vietnam Swap UC	282	Vietnam
65 FUESSVFL VN Equity	SSIAM VNFIN LEAD ETF	120	Vietnam
66 FUEVFVND VN Equity	VFMVN DIAMOND ETF	672	Vietnam
67 FUEVN100 VN Equity	VINACAPITAL VN100 ETF	8	Vietnam
68 FUESSV30 VN Equity	SSIAM VN30 ETF	4	Vietnam
69 FUEMAV30 VN Equity	MAFM VN30 ETF	28	Vietnam
70 00885 TT Equity	FUBON FTSE VIETNAM ETF	491	Vietnam
71 FUEKIV30 VN EQUITY	KIM GROWTH VN30 ETF	4	Vietnam

Global Disclaimer

■ General

This research report and marketing materials for Vietnamese securities are originally prepared and issued by the Research Center of KIS Vietnam Securities Corp., an organization licensed with the State Securities Commission of Vietnam. The analyst(s) who participated in preparing and issuing this research report and marketing materials is/are licensed and regulated by the State Securities Commission of Vietnam in Vietnam only. This report and marketing materials are copyrighted and may not be copied, redistributed, forwarded or altered in any way without the consent of KIS Vietnam Securities Corp...

This research report and marketing materials are for information purposes only. They are not and should not be construed as an offer or solicitation of an offer to purchase or sell any securities or other financial instruments or to participate in any trading strategy. This research report and marketing materials do not provide individually tailored investment advice. This research report and marketing materials do not take into account individual investor circumstances, objectives or needs, and are not intended as recommendations of particular securities, financial instruments or strategies to any particular investor. The securities and other financial instruments discussed in this research report and marketing materials must make their own independent decisions regarding any securities or financial instruments mentioned herein and investors should seek the advice of a financial adviser. KIS Vietnam Securities Corp. does not undertake that investors will obtain any profits, nor will it share with investors any investment profits. KIS Vietnam Securities Corp., its affiliates, or their affiliates and directors, officers, employees or agents of each of them disclaim any and all responsibility or liability whatsoever for any loss (director consequential) or damage arising out of the use of all or any part of this report or its contents or otherwise arising in connection therewith. Information and opinions contained herein are subject to change without notice and may differ or be contrary to opinions expressed by other business areas or KIS Vietnam Securities Corp. The final investment decision is based on the client's judgment, and this research report and marketing materials cannot be used as evidence in any legal dispute related to investment decisions

■ Country-specific disclaimer

United States: This report is distributed in the U.S. by Korea Investment & Securities America, Inc., a member of FINRA/SIPC, and is only intended for major U.S. institutional investors as defined in Rule 15a-6(a)(2) under the U.S. Securities Exchange Act of 1934. All U.S. persons that receive this document by their acceptance thereof represent and warrant that they are a major U.S. institutional investor and have not received this report under any express or implied understanding that they will direct commission income to Korea Investment & Securities, Co., Ltd. or its affiliates. Pursuant to Rule 15a-6(a)(3), any U.S. recipient of this document wishing to effect a transaction in any securities discussed herein should contact and place orders with Korea Investment & Securities America, Inc., which accepts responsibility for the contents of this report in the U.S. The securities described in this report may not have been registered under the U.S. Securities Act of 1933, as amended, and, in such case, may not be offered or sold in the U.S. or to U.S. person absent registration or an applicable exemption from the registration requirement.

United Kingdom: This report is not an invitation nor is it intended to be an inducement to engage in investment activity for the purpose of section 21 of the Financial Services and Markets Act 2000 of the United Kingdom ("FSMA"). To the extent that this report does constitute such an invitation or inducement, it is directed only at (i) persons who are investment professionals within the meaning of Article 19(5) of the Financial Services and Markets Act 2000 (Financial Promotion) Order 2005 (as amended) of the United Kingdom (the "Financial Promotion Order"); (ii) persons who fall within Articles 49(2)(a) to (d) ("high net worth companies, unincorporated associations etc.") of the Financial Promotion Order and (iii) any other persons to whom this report can, for the purposes of section 21 of FSMA, otherwise lawfully be made (all such persons together being referred to as "relevant persons"). Any investment or investment activity to which this report relates is available only to relevant persons and will be engaged in only with relevant persons. Persons who are not relevant persons must not act or rely on this report.

Hong Kong: This research report and marketing materials may be distributed in Hong Kong to institutional clients by Korea Investment & Securities Asia Limited (KISA), a Hong Kong representative subsidiary of Korea Investment & Securities Co., Ltd., and may not otherwise be distributed to any other party. KISA provides equity sales service to institutional clients in Hong Kong for Korean securities under its sole discretion, and is thus solely responsible for provision of the aforementioned equity selling activities in Hong Kong. All requests by and correspondence with Hong Kong investors involving securities discussed in this report and marketing materials must be effected through KISA, which is registered with The Securities & Futures Commission (SFC) of Hong Kong. Korea Investment & Securities Co., Ltd. is not a registered financial institution under Hong Kong's SFC.

Singapore: This report is provided pursuant to the financial advisory licensing exemption under Regulation 27(1)(e) of the Financial Advisers Regulation of Singapore and accordingly may only be provided to persons in Singapore who are "institutional investors" as defined in Section 4A of the Securities and Futures Act, Chapter 289 of Singapore. This report is intended only for the person to whom Korea Investment & Securities Co., Ltd. has provided this report and such person may not send, forward or transmit in any way this report or any copy of this report to any other person. Please contact Korea Investment & Securities Singapore Pte Ltd in respect of any matters arising from, or in connection with, the analysis or report (Contact Number: 65 6501 5600).

Copyright © 2022 KIS Vietnam Securities Corp. All rights reserved. No part of this report may be reproduced or distributed in any manner without permission of KIS Vietnam Securities Corp.