

VN30 Future

Daily

19 May 2022

Expiration date

VN30 performance

The VN30 index formed the closing price at 1,286 pts. Relating to foreign trading activities, supply kept overwhelming with net sell value recorded at VND190bn. Notably, foreign selling pressure spread to HPG, STB, and VCB.

VN30 Future chart: Consolidation phase is needed to accumulate demand

VN30F2205 kept following the intraday rebound phase when the 1,200 pts zone -the medium-term demand zone is approached. However, selling pressure above is still strong and demand would need time to be accumulated. Therefore, volatility level would continue to increase in upcoming sessions. As major MAs are sloping downward, the bearish market is still not faded. Notably, consolidation is needed in order to accumulate demand. Traders should stay on the sidelines and wait for the next accurate trading signal on the upcoming contract which would provide the favorable risk/reward ratio.

Technical strategy

Although there is the intraday rebound phase, demand needs time to be accumulated. Thus, traders should stay on the sidelines and wait for the next accurate trading signal which would come after the consolidation/fluctuation phase.

Table 1. Future statistics

(points, %, contracts)

	Close Price	% chg.	Trading Volume	Open Interest	Fair Value	Expire Date
VN30 Index	1,286.4	0.5				
VN30F2205	1,281.0	0.01	411,543	18,983	1,280	19/05/22
VN30F2206	1,281.5	(0.02)	15,632	11,008	1,282	16/06/22
VN30F2209	1,286.8	0.9	109	152	1,289	15/09/22
VN30F2212	1,281.5	0.6	30	123	1,296	15/12/22

Source: Bloomberg, KIS

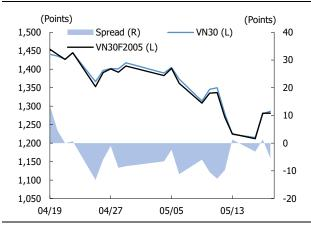
Dang Le dang.lh@kisvn.vn

Figure 1. VN30 Generics hourly chart



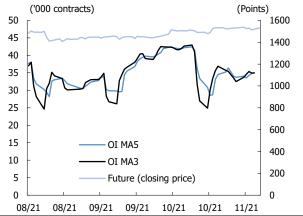
Source: Bloomberg, KIS. Price is adjusted by Continuous Adjustment method

Figure 2. Basis spread



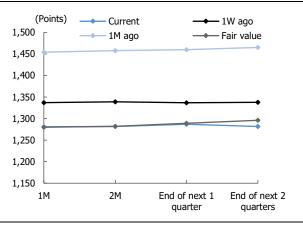
Source: Bloomberg, KIS

Figure 4. Open interest pattern



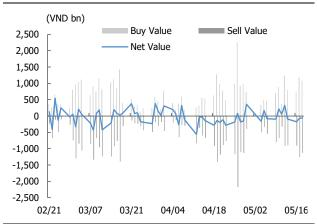
Source: Bloomberg, KIS

Figure 3. Future price curve



Source: Bloomberg, KIS

Figure 5. Daily foreign net buy / sell



Source: Bloomberg, KIS

Table 2. VN30 constituent statistics

(VND bn, VND, %, x, '000 shares)

Quote	Name	Industry	Market Cap	Index Weight	Current Price	1D chg	PER	PBR	3M. Vol	Foreign Owned	52W High	52W Low
ACB	Asia Commercial Bank	Financials	78,221	5.43	28,950	(1.0)	7.5	1.62	4,872	30.0	38,200	27,500
BID	BIDV	Financials	176,542	0.58	34,900	1.3	15.4	2.04	2,242	16.8	49,950	30,055
BVH	Bao Viet Group	Financials	37,636	0.31	50,700	(1.0)	19.8	1.74	1,681	26.3	70,000	47,000
CTG	VietinBank	Financials	127,833	1.57	26,600	1.3	10.4	1.31	6,259	26.0	42,535	23,500
FPT	FPT Corp	Information Technology	89,317	6.16	97,700	(2.0)	19.0	4.62	2,577	49.0	118,900	74,957
GAS	PetroVietnam Gas	Utilities	200,965	0.82	105,000	4.1	20.6	3.68	866	2.9	128,400	79,800
GVR	Viet Nam Rubber Group	Materials	93,400	0.31	23,350	0.0	21.2	1.88	2,349	0.6	43,300	21,000
HDB	HDBank	Financials	48,293	2.73	24,000	0.0	7.5	1.54	3,994	16.2	33,950	21,500
HPG	Hoa Phat Group	Materials	170,866	7.68	38,200	0.0	5.1	1.73	21,378	21.7	58,400	35,750
KDH	Khang Dien House	Real Estate	26,682	1.42	41,500	(0.5)	22.1	2.54	1,237	32.8	57,500	31,818
MBB	MBBank	Financials	100,692	4.53	26,650	1.3	7.4	1.57	14,496	23.2	34,900	24,100
MSN	Masan Group	Consumer Staples	146,197	4.78	103,200	6.9	14.7	5.32	1,156	28.6	145,833	85,700
MWG	Mobile World Investment	Consumer Discretionary	97,725	5.59	133,500	1.4	19.0	4.37	1,857	49.0	162,800	90,000
NVL	Novaland	Real Estate	152,664	4.32	78,300	0.0	36.1	4.19	4,120	6.4	94,351	72,500
PDR	Phat Dat Real Estate	Real Estate	37,478	1.22	55,800	(2.1)	20.1	5.13	4,055	2.3	73,221	50,624
PLX	Petrolimex	Energy	52,603	0.43	41,400	(1.0)	21.2	2.06	2,240	17.3	65,900	37,050
PNJ	Phu Nhuan Jewelry	Consumer Discretionary	24,746	1.72	102,100	(1.0)	8.1	3.09	1,175	52.2	124,000	84,900
POW	PV Power	Utilities	29,625	0.61	12,650	2.0	14.7	1.01	14,259	2.1	20,800	9,980
SAB	SABECO	Consumer Staples	103,567	0.93	161,500	(2.4)	27.1	4.84	179	62.7	181,400	139,800
SSI	SSI Securities Corp.	Financials	28,443	1.63	28,650	(1.7)	9.5	1.90	10,553	37.5	57,700	23,055
STB	Sacombank	Financials	41,003	3.18	21,750	6.9	10.4	1.16	16,255	21.4	36,700	18,600
TCB	Techcombank	Financials	126,568	6.72	36,050	3.4	6.6	1.30	7,648	22.5	58,600	32,550
TPB	Tien Phong Bank	Financials	50,933	2.29	32,200	(2.4)	9.7	1.86	4,675	30.0	44,000	23,259
VCB	Vietcombank	Financials	356,832	3.21	75,400	(0.8)	15.5	3.05	1,258	23.6	96,000	73,000
VHM	Vinhomes	Real Estate	291,307	6.62	66,900	0.0	7.6	2.25	4,489	23.4	93,769	59,200
VIC	VinGroup	Real Estate	297,487	7.89	78,000	0.0	79	2.84	2,829	12.6	112,444	72,700
VJC	Vietjet Air	Industrials	68,081	2.78	125,700	(1.8)	30.1	3.98	815	16.8	149,000	105,800
VNM	Vinamilk	Consumer Staples	146,924	4.80	70,300	0.4	16.0	4.56	2,616	54.4	93,600	65,200
VPB	VPBank	Financials	137,587	7.87	30,950	(0.2)	8.0	1.58	18,373	17.5	41,050	28,950
VRE	Vincom Retail	Real Estate	62,262	1.89	27,400	0.0	68.3	2.01	5,011	31.1	37,000	25,100

Source: Bloomberg, KIS

Global Disclaimer

■General

This research report and marketing materials for Vietnamese securities are originally prepared and issued by the Research Center of KIS Vietnam Securities Corp., an organization licensed with the State Securities Commission of Vietnam. The analyst(s) who participated in preparing and issuing this research report and marketing materials is/are licensed and regulated by the State Securities Commission of Vietnam in Vietnam only. This report and marketing materials are copyrighted and may not be copied, redistributed, forwarded or altered in any way without the consent of KIS Vietnam Securities Corp..

This research report and marketing materials are for information purposes only. They are not and should not be construed as an offer or solicitation of an offer to purchase or sell any securities or other financial instruments or to participate in any trading strategy. This research report and marketing materials do not provide individually tailored investment advice. This research report and marketing materials do not take into account individual investor circumstances, objectives or needs, and are not intended as recommendations of particular securities, financial instruments or strategies to any particular investor. The securities and other financial instruments discussed in this research report and marketing materials must make their own independent decisions regarding any securities or financial instruments mentioned herein and investors should seek the advice of a financial adviser. KIS Vietnam Securities Corp., does not undertake that investors will obtain any profits, nor will it share with investors any investment profits. KIS Vietnam Securities Corp., its affiliates, or their affiliates and directors, officers, employees or agents of each of them disclaim any and all responsibility or liability whatsoever for any loss (director consequential) or damage arising out of the use of all or any part of this report or its contents or otherwise arising in connection therewith. Information and opinions contained herein are subject to change without notice and may differ or be contrary to opinions expressed by other business areas or KIS Vietnam Securities Corp. The final investment decision is based on the client's judgment, and this research report and marketing materials cannot be used as evidence in any legal dispute related to investment decisions.

■ Country-specific disclaimer

United States: This report is distributed in the U.S. by Korea Investment & Securities America, Inc., a member of FINRA/SIPC, and is only intended for major U.S. institutional investors as defined in Rule 15a-6(a)(2) under the U.S. Securities Exchange Act of 1934. All U.S. persons that receive this document by their acceptance thereof represent and warrant that they are a major U.S. institutional investor and have not received this report under any express or implied understanding that they will direct commission income to Korea Investment & Securities, Co., Ltd. or its affiliates. Pursuant to Rule 15a-6(a)(3), any U.S. recipient of this document wishing to effect a transaction in any securities discussed herein should contact and place orders with Korea Investment & Securities America, Inc., which accepts responsibility for the contents of this report in the U.S. The securities described in this report may not have been registered under the U.S. Securities Act of 1933, as amended, and, in such case, may not be offered or sold in the U.S. or to U.S. person absent registration or an applicable exemption from the registration requirement.

United Kingdom: This report is not an invitation nor is it intended to be an inducement to engage in investment activity for the purpose of section 21 of the Financial Services and Markets Act 2000 of the United Kingdom ("FSMA"). To the extent that this report does constitute such an invitation or inducement, it is directed only at (i) persons who are investment professionals within the meaning of Article 19(5) of the Financial Services and Markets Act 2000 (Financial Promotion) Order 2005 (as amended) of the United Kingdom (the "Financial Promotion Order"); (ii) persons who fall within Articles 49(2)(a) to (d) ("high net worth companies, unincorporated associations etc.") of the Financial Promotion Order; and (iii) any other persons to whom this report can, for the purposes of section 21 of FSMA, otherwise lawfully be made (all such persons together being referred to as "relevant persons"). Any investment or investment activity to which this report relates is available only to relevant persons and will be engaged in only with relevant persons. Persons who are not relevant persons must not act or rely on this report.

Hong Kong: This research report and marketing materials may be distributed in Hong Kong to institutional clients by Korea Investment & Securities Asia Limited (KISA), a Hong Kong representative subsidiary of Korea Investment & Securities Co., Ltd., and may not otherwise be distributed to any other party. KISA provides equity sales service to institutional clients in Hong Kong for Korean securities under its sole discretion, and is thus solely responsible for provision of the aforementioned equity selling activities in Hong Kong. All requests by and correspondence with Hong Kong investors involving securities discussed in this report and marketing materials must be effected through KISA, which is registered with The Securities & Futures Commission (SFC) of Hong Kong. Korea Investment & Securities Co., Ltd. is not a registered financial institution under Hong Kong's SFC.

Singapore: This report is provided pursuant to the financial advisory licensing exemption under Regulation 27(1)(e) of the Financial Advisers Regulation of Singapore and accordingly may only be provided to persons in Singapore who are "institutional investors" as defined in Section 4A of the Securities and Futures Act, Chapter 289 of Singapore. This report is intended only for the person to whom Korea Investment & Securities Co., Ltd. has provided this report and such person may not send, forward or transmit in any way this report or any copy of this report to any other person. Please contact Korea Investment & Securities Singapore Pte Ltd in respect of any matters arising from, or in connection with, the analysis or report (Contact Number: 65 6501 5600).

Copyright © 2022 KIS Vietnam Securities Corp. All rights reserved. No part of this report may be reproduced or distributed in any manner without permission of KIS Vietnam Securities Corp.