# VN30 Future Daily

25 Nov 2021

# **Follow the trend**

## **VN30 performance**

The VN30 index formed the closing price at 1,565 pts. Relating to foreign trading activities, selling activities came back with net sell value recorded at VND400bn. Notably, foreign selling pressure focused on VPB, HPG, and VIC.

# VN30 Future chart: Upward resumption phase

VN30F2112 skyrocketed, testing the all-time high (1,560 pts zone) and there is high probability for breakout to occur. Major short-term MAs continue to stay below the closing price, confirming the active bullish leg. With congestion zone, 1,480-1,490 pts zone is the short-term support zone whilst 1,560 pts zone is the last resistance for the upward resumption phase. In this case, traders should hold the current long positions.

# **Technical strategy**

The captured long positions on VN30F2112 should not be closed and stop the loss when there is the closing price below 1,500 pts level (Hourly chart).

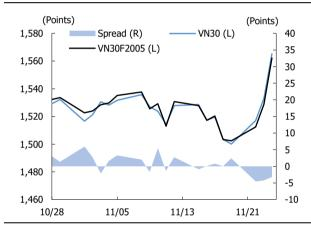
Table 1. Future statistics (points, %, contracts)										
	Close Price	% chg.	Trading Volume	Open Interest	Fair Value	Expire Date				
VN30 Index	1,565.3	2.1								
VN30F2112	1,562.1	2.2	146,245	30,176	1,566	16/12/2021				
VN30F2201	1,560.5	2.3	315	216	1,567	20/01/2022				
VN30F2203	1,551.5	1.9	119	165	1,568	17/03/2022				
VN30F2206	1,552.0	2.1	117	135	1,570	16/06/2022				

Source: Bloomberg, KIS

Figure 1. VN30 Generics hourly chart



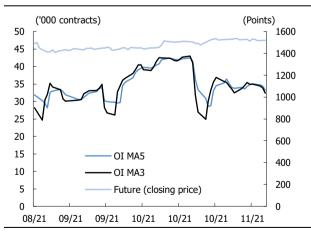
Source: Bloomberg, KIS. Price is adjusted by Proportional Adjustment method



Source: Bloomberg, KIS

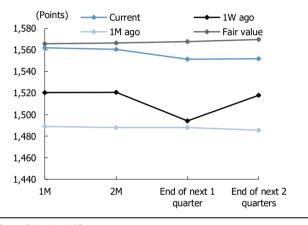
Figure 2. Basis spread

#### Figure 4. Open interest pattern



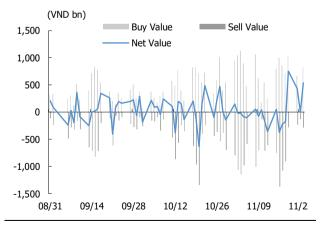
Source: Bloomberg, KIS

#### Figure 3. Future price curve



Source: Bloomberg, KIS

### Figure 5. Daily foreign net buy / sell



Source: Bloomberg, KIS

## Daily VN30 future

### Table 2. VN30 constituent statistics

(VND bn, VND, %, x, '000 shares)

Quote	Name	Industry	Market Cap	Index Weight	Current Price	1D chg	PER	PBR	3M. Vol	Foreign Owned	52W High	52W Low
ACB	Asia Commercial Bank	Financials	95,514	5.64	35,350	4.1	9.8	2.25	5,488	30.0	38,200	19,600
BID	BIDV	Financials	185,214	0.51	46,050	3.0	18.8	2.24	1,802	16.6	50,600	36,500
BVH	Bao Viet Group	Financials	46,618	0.32	62,800	0.6	25.4	2.19	1,522	26.5	71,200	47,000
CTG	VietinBank	Financials	170,124	1.77	35,400	3.8	10.3	1.79	11,139	25.0	42,535	22,314
FPT	FPT Corp	Information Technology	88,841	5.24	97,900	1.3	22.0	5.23	2,078	49.0	101,500	47,652
GAS	PetroVietnam Gas	Utilities	197,137	0.68	103,000	(1.5)	24.0	4.01	1,605	2.8	128,400	72,500
GVR	Viet Nam Rubber Group	Materials	148,800	0.41	37,200	(0.8)	29.9	3.03	4,645	0.6	43,300	17,800
HDB	HDBank	Financials	66,739	3.24	33,500	5.3	11.9	2.42	3,667	17.6	33,950	15,884
HPG	Hoa Phat Group	Materials	217,608	8.15	48,650	(1.8)	6.9	2.59	27,451	24.8	58,400	25,407
KDH	Khang Dien House	Real Estate	30,154	1.36	46,900	3.1	25.3	3.09	2,931	31.3	51,100	23,455
MBB	MBBank	Financials	116,750	4.46	30,900	6.9	10.5	2.08	12,183	23.2	32,926	14,092
MSN	Masan Group	Consumer Staples	185,344	5.15	157,000	0.3	77.3	8.61	1,283	32.3	159,700	80,000
MWG	Mobile World Investment	Consumer Discretionary	102,658	4.63	144,000	0.7	23.5	5.46	1,440	49.0	144,000	74,000
NVL	Novaland	Real Estate	156,792	3.81	106,400	0.2	44.8	4.58	2,585	8.1	123,600	43,724
PDR	Phat Dat Real Estate	Real Estate	44,547	1.22	90,400	(0.3)	27.9	7.11	3,957	3.2	99,700	32,148
PLX	Petrolimex	Energy	72,424	0.50	57,000	0.0	21.5	2.95	1,864	17.2	62,400	45,500
PNJ	Phu Nhuan Jewelry	Consumer Discretionary	24,033	1.34	105,700	0.0	8.1	4.32	672	48.1	112,000	73,000
POW	PV Power	Utilities	31,849	0.44	13,600	(1.4)	11.0	1.06	16,717	3.1	15,200	9,800
SAB	SABECO	Consumer Staples	107,735	0.82	168,000	0.0	28.6	5.08	152	62.8	211,000	139,800
SSI	SSI Securities Corp.	Financials	52,261	2.36	53,200	2.3	24.5	3.87	15,101	39.6	54,400	12,287
STB	Sacombank	Financials	57,405	3.79	30,450	6.8	16.3	1.72	14,545	16.9	33,900	14,200
тсв	Techcombank	Financials	194,856	8.80	55,500	5.5	11.2	2.22	13,474	22.5	58,600	23,400
TPB	Tien Phong Bank	Financials	57,529	2.40	49,100	0.8	11.1	2.32	5,317	29.9	49,850	20,216
VCB	Vietcombank	Financials	388,690	2.97	104,800	5.8	18.4	3.55	973	23.6	117,200	85,500
VHM	Vinhomes	Real Estate	364,461	6.20	83,700	1.5	10.1	4.15	8,894	23.1	93,769	62,000
VIC	VinGroup	Real Estate	358,071	7.11	94,100	(0.7)	75.4	3.53	2,449	13.6	129,689	82,222
VJC	Vietjet Air	Industrials	71,601	2.49	132,200	0.2	30.1	4.22	922	16.8	138,500	105,800
VNM	Vinamilk	Consumer Staples	182,871	5.08	87,500	1.4	19.4	5.88	3,446	54.5	117,200	84,000
VPB	VPBank	Financials	165,816	7.48	37,300	2.9	13.4	2.66	11,118	15.2	40,722	14,028
VRE	Vincom Retail	Real Estate	70,669	1.60	31,100	3.2	32.6	2.32	5,989	29.5	38,300	25,100

Source: Bloomberg, KIS

# **Global Disclaimer**

#### ∎General

This research report and marketing materials for Vietnamese securities are originally prepared and issued by the Research Center of KIS Vietnam Securities Corp., an organization licensed with the State Securities Commission of Vietnam. The analyst(s) who participated in preparing and issuing this research report and marketing materials is/are licensed and regulated by the State Securities Commission of Vietnam in Vietnam only. This report and marketing materials are copyrighted and may not be copied, redistributed, forwarded or altered in any way without the consent of KIS Vietnam Securities Corp..

This research report and marketing materials are for information purposes only. They are not and should not be construed as an offer or solicitation of an offer to purchase or sell any securities or other financial instruments or to participate in any trading strategy. This research report and marketing materials do not provide individually tailored investment advice. This research report and marketing materials do not provide individually tailored investment advice. This research report and marketing materials do not take into account individual investor circumstances, objectives or needs, and are not intended as recommendations of particular securities, financial instruments or strategies to any particular investor. The securities and other financial instruments discussed in this research report and marketing materials may not be suitable for all investors. The recipient of this research report and marketing materials must make their own independent decisions regarding any securities or financial instruments mentioned herein and investors should seek the advice of a financial adviser. KIS Vietnam Securities Corp. does not undertake that investors will obtain any profits, nor will it share with investors any investment profits. KIS Vietnam Securities Corp., its affiliates, or their affiliates and directors, officers, employees or agents of each of the m disclaim any and all responsibility or liability whatsoever for any loss (director consequential) or damage arising out of the use of all or any p art of this report or its contents or otherwise arising in connection therewith. Information and opinions contained herein are subject to change without notice and may differ or be contrary to opinions expressed by other business areas or KIS Vietnam Securities Corp. The final investment decision is based on the client's judgment, and this research report and marketing materials cannot be used as evidence in any legal dispute related to investment decisions.

#### Country-specific disclaimer

United States: This report is distributed in the U.S. by Korea Investment & Securities America, Inc., a member of FINRA/SIPC, and is only intended for major U.S. institutional investors as defined in Rule 15a-6(a)(2) under the U.S. Securities Exchange Act of 1934. All U.S. persons that receive this document by their acceptance thereof represent and warrant that they are a major U.S. institutional investor and have not received this report under any express or implied understanding that they will direct commission income to Korea Investment & Securities, Co., Ltd. or its affiliates. Pursuant to Rule 15a-6(a)(3), any U.S. recipient of this document wishing to effect a transaction in any securities discussed herein should contact and place orders with Korea Investment & Securities America, Inc., which accepts responsibility for the contents of this report in the U.S. The securities described in this report may not have been registered under the U.S. Securities Act of 1933, as amended, and, in such case, may not be offered or sold in the U.S. or to U.S. person absent registration or an applicable exemption from the registration requirement.

**United Kingdom:** This report is not an invitation nor is it intended to be an inducement to engage in investment activity for the purpose of section 21 of the Financial Services and Markets Act 2000 of the United Kingdom ("FSMA"). To the extent that this report does constitute such an invitation or inducement, it is directed only at (i) persons who are investment professionals within the meaning of Article 19(5) of the Financial Services and Markets Act 2000 (Financial Promotion) Order 2005 (as amended) of the United Kingdom (the "Financial Promotion Order"); (ii) persons who fall within Articles 49(2)(a) to (d) ("high net worth companies, unincorporated associations etc.") of the Financial Promotion Order; and (iii) any other persons to whom this report can, for the purposes of section 21 of FSMA, otherwise lawfully be made (all such persons together being referred to as "relevant persons"). Any investment or investment activity to which this report relates is available only to relevant persons who are not relevant persons must not act or rely on this report.

Hong Kong: This research report and marketing materials may be distributed in Hong Kong to institutional clients by Korea Investment & Securities Asia Limited (KISA), a Hong Kong representative subsidiary of Korea Investment & Securities Co., Ltd., and may not otherwise be distributed to any other party. KISA provides equity sales service to institutional clients in Hong Kong for Korean securities under its sole discretion, and is thus solely responsible for provision of the aforementioned equity selling activities in Hong Kong. All requests by and correspondence with Hong Kong investors involving securities discussed in this report and marketing materials must be effected through KISA, which is registered with The Securities & Futures Commission (SFC) of Hong Kong. Korea Investment & Securities Co., Ltd. is not a registered financial institution under Hong Kong SFC.

**Singapore:** This report is provided pursuant to the financial advisory licensing exemption under Regulation 27(1)(e) of the Financial Advisers Regulation of Singapore and accordingly may only be provided to persons in Singapore who are "institutional investors" as defined in Section 4A of the Securities and Futures Act, Chapter 289 of Singapore. This report is intended only for the person to whom Korea Investment & Securities Co., Ltd. has provided this report and such person may not send, forward or transmit in any way this report or any copy of this report to any other person. Please contact Korea Investment & Securities Singapore Pte Ltd in respect of any matters arising from, or in connection with, the analysis or report (Contact Number: 65 6501 5600).

Copyright © 2021 KIS Vietnam Securities Corp. All rights reserved. No part of this report may be reproduced or distributed in any manner without permission of KIS Vietnam Securities Corp.