

# VN30 Future

Daily

20 Jun 2023

# **Minor correction**

### **VN30** performance

The VN30 index formed the closing price at 1,099 pts. To be specific, NVL (-6.0%), PDR (-4.2%), and VCB (-3.1%) were top 3 index laggards. Relating to foreign trading activity, selling pressure came back with net sell value was VND500bn, mainly driven by large buy orders on NVL, VNM, and VCB.

### VN30 Future chart: Selling pressure near 1,120 pts zone

VN30F2307 has approached 1,120 pts zone, failing to break this level due to the active selling pressure. Although demand has come back to the market, respecting the 1,050 pts level, forming the higher low and higher high pattern, but the selling pressure near 1,120 pts zone needs time to be absorbed. Short-term volatile trading period could occur. On Daily chart, the instrument is traded above major MAs, signaling the stable bullish momentum. Selling pressure is still strong near 1,120 pts zone which means the volatile period could occur. Major MAs on wider charts show the weakness of selling pressure. 1,050 pts zone is the demand zone for the rebound phase which has low probability to be broken in the short-term, followed by 1,080 pts level. Due to the unfavorable risk/reward ratio, traders wait for the minor correction is needed to have good entry point.

#### **Technical strategy**

Due to the unfavorable risk/reward ratio, traders wait for the minor correction is needed to have good entry point (Hourly chart).

Table 1. Future statistics	(points, %, contracts)

	Close Price	% chg. Trac	ding Volume Op	en Interest	Fair Value	<b>Expire Date</b>
VN30 Index	1,098.9	(0.9)				
VN30F2307	1,096.5	(0.6)	187,012	54,971	1,111	20/07/23
VN30F2308	1,093.0	(0.7)	424	324	1,114	17/08/23
VN30F2309	1,091.0	(0.9)	86	465	1,116	21/09/23
VN30F2312	1,079.1	(0.6)	145	644	1,123	21/12/23

Source: Bloomberg, KIS

**Research Dept** 

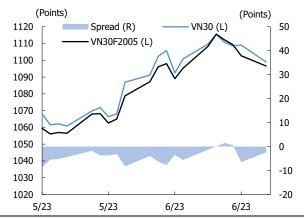
Researchdept@kisvn.vn

Figure 1. VN30 Generics hourly chart



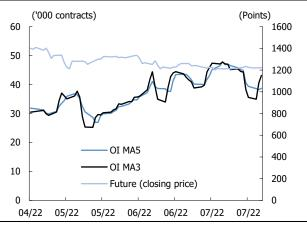
Source: Bloomberg, KIS. Price is adjusted by Continuous Adjustment method

Figure 2. Basis spread



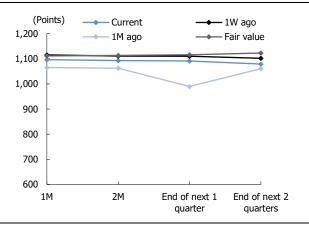
Source: Bloomberg, KIS

Figure 4. Open interest pattern



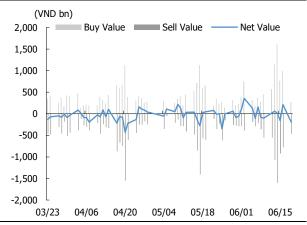
Source: Bloomberg, KIS

Figure 3. Future price curve



Source: Bloomberg, KIS

Figure 5. Daily foreign net buy / sell



Source: Bloomberg, KIS

**Table 2. VN30 constituent statistics** 

(VND bn, VND, %, x, '000 shares)

Quote	Name	Industry	Market Cap	Index Weight	Current Price	1D chg	PER	PBR	3M. Vol	Foreign Owned	52W High	52W Low
ACB	Asia Commercial Bank	Financials	84,090	6.72	21,650	(0.7)	5.8	1.34	7,256	30.0	23,043	15,174
BID	BIDV	Financials	219,034	0.82	43,300	(0.9)	10.9	2.09	757	17.2	48,000	28,000
BVH	Bao Viet Group	Financials	32,440	0.30	43,700	(8.0)	20.2	1.55	476	26.9	60,300	41,200
CTG	VietinBank	Financials	137,444	1.94	28,600	0.4	8.1	1.23	3,207	27.2	31,250	19,500
FPT	FPT Corp	Information Technology	93,537	7.47	84,700	0.2	16.7	4.11	710	49.0	94,500	61,300
GAS	PetroVietnam Gas	Utilities	182,208	0.86	95,200	(0.3)	12.5	2.88	383	2.9	132,000	91,600
GVR	Viet Nam Rubber Group	Materials	71,600	0.27	17,900	0.6	21.5	1.44	3,021	0.5	27,350	9,300
HDB	HDBank	Financials	46,155	3.04	18,350	(1.3)	5.8	1.18	2,278	19.8	21,800	13,050
HPG	Hoa Phat Group	Materials	135,775	7.02	23,350	(0.4)	204.5	1.41	18,576	24.8	24,700	11,800
BCM	Becamex IDC Corp	Materials	83,835	0.32	81,000	(0.2)	69.2	4.94	105	2.8	101,800	58,200
MBB	MBBank	Financials	88,639	4.58	19,550	(8.0)	4.9	1.10	8,805	23.2	23,950	13,200
MSN	Masan Group	Consumer Staples	106,067	4.48	74,500	(2.7)	48.4	4.02	1,159	30.2	117,500	69,100
MWG	Mobile World Investment	Consumer Discretionary	60,715	4.28	41,500	0.4	22.6	2.54	2,655	49.0	78,000	35,250
NVL	Novaland	Real Estate	27,301	1.41	14,000	(6.0)	38.6	0.74	25,295	5.3	86,800	10,050
PDR	Phat Dat Real Estate	Real Estate	10,847	0.46	16,150	(4.2)	12.2	1.32	9,747	2.9	58,700	9,940
PLX	Petrolimex	Energy	47,266	0.44	37,200	0.0	25.9	1.89	832	17.8	44,400	22,950
VIB	VIBBank	Financials	48,687	2.29	23,100	0.0	8.1	1.49	5,463	20.5	27,300	16,200
POW	PV Power	Utilities	31,732	0.75	13,550	0.4	16.9	1.02	7,123	7.9	16,400	8,910
SAB	SABECO	Consumer Staples	100,553	1.04	156,800	1.2	20.5	4.17	135	62.5	203,000	149,000
SSI	SSI Securities Corp.	Financials	39,577	2.60	26,400	1.1	23.6	1.73	20,187	58	27,200	13,050
STB	Sacombank	Financials	54,200	5.09	28,750	(0.9)	9.6	1.34	16,131	25.9	29,600	14,050
TCB	Techcombank	Financials	112,903	6.90	32,100	(1.4)	5.9	0.97	4,308	22.5	39,950	19,300
TPB	Tien Phong Bank	Financials	40,290	2.27	18,300	0.5	6.3	1.20	5,734	29.8	21,050	13,148
VCB	Vietcombank	Financials	481,297	4.97	101,700	(3.1)	14.0	1.40	676	23.6	106,400	62,000
VHM	Vinhomes	Real Estate	239,490	5.63	55,000	(1.8)	6.6	1.52	1,713	24.5	66,000	39,400
VIC	VinGroup	Real Estate	198,706	5.60	52,100	(2.6)	79.0	1.75	1,932	13.1	76,600	49,700
VJC	Vietjet Air	Industrials	51,778	2.43	95,600	0.1	30.1	3.42	455	17.5	133,200	94,000
VNM	Vinamilk	Consumer Staples	137,519	5.17	65,800	(0.5)	19.0	4.37	1,811	54.3	85,600	65,500
VPB	VPBank	Financials	130,572	8.59	19,450	(0.5)	10.8	1.31	13,237	17.2	21,733	13,650
VRE	Vincom Retail	Real Estate	60,330	2.27	26,550	0.2	17.6	1.75	2,883	33.0	31,650	21,400

Source: Bloomberg, KIS

#### **Global Disclaimer**

#### ■General

This research report and marketing materials for Vietnamese securities are originally prepared and issued by the Research Center of KIS Vietnam Securities Corp., an organization licensed with the State Securities Commission of Vietnam. The analyst(s) who participated in preparing and issuing this research report and marketing materials is/are licensed and regulated by the State Securities Commission of Vietnam in Vietnam only. This report and marketing materials are copyrighted and may not be copied, redistributed, forwarded or altered in any way without the consent of KIS Vietnam Securities Corp..

This research report and marketing materials are for information purposes only. They are not and should not be construed as an offer or solicitation of an offer to purchase or sell any securities or other financial instruments or to participate in any trading strategy. This research report and marketing materials do not provide individually tailored investment advice. This research report and marketing materials do not take into account individual investor circumstances, objectives or needs, and are not intended as recommendations of particular securities, financial instruments or strategies to any particular investor. The securities and other financial instruments discussed in this research report and marketing materials must make their own independent decisions regarding any securities or financial instruments mentioned herein and investors should seek the advice of a financial adviser. KIS Vietnam Securities Corp., does not undertake that investors will obtain any profits, nor will it share with investors any investment profits. KIS Vietnam Securities Corp., its affiliates, or their affiliates and directors, officers, employees or agents of each of them disclaim any and all responsibility or liability whatsoever for any loss (director consequential) or damage arising out of the use of all or any part of this report or its contents or otherwise arising in connection therewith. Information and opinions contained herein are subject to change without notice and may differ or be contrary to opinions expressed by other business areas or KIS Vietnam Securities Corp. The final investment decision is based on the client's judgment, and this research report and marketing materials cannot be used as evidence in any legal dispute related to investment decisions.

#### ■ Country-specific disclaimer

United States: This report is distributed in the U.S. by Korea Investment & Securities America, Inc., a member of FINRA/SIPC, and is only intended for major U.S. institutional investors as defined in Rule 15a-6(a)(2) under the U.S. Securities Exchange Act of 1934. All U.S. persons that receive this document by their acceptance thereof represent and warrant that they are a major U.S. institutional investor and have not received this report under any express or implied understanding that they will direct commission income to Korea Investment & Securities, Co., Ltd. or its affiliates. Pursuant to Rule 15a-6(a)(3), any U.S. recipient of this document wishing to effect a transaction in any securities discussed herein should contact and place orders with Korea Investment & Securities America, Inc., which accepts responsibility for the contents of this report in the U.S. The securities described in this report may not have been registered under the U.S. Securities Act of 1933, as amended, and, in such case, may not be offered or sold in the U.S. or to U.S. person absent registration or an applicable exemption from the registration requirement.

**United Kingdom:** This report is not an invitation nor is it intended to be an inducement to engage in investment activity for the purpose of section 21 of the Financial Services and Markets Act 2000 of the United Kingdom ("FSMA"). To the extent that this report does constitute such an invitation or inducement, it is directed only at (i) persons who are investment professionals within the meaning of Article 19(5) of the Financial Services and Markets Act 2000 (Financial Promotion) Order 2005 (as amended) of the United Kingdom (the "Financial Promotion Order"); (ii) persons who fall within Articles 49(2)(a) to (d) ("high net worth companies, unincorporated associations etc.") of the Financial Promotion Order; and (iii) any other persons to whom this report can, for the purposes of section 21 of FSMA, otherwise lawfully be made (all such persons together being referred to as "relevant persons"). Any investment or investment activity to which this report relates is available only to relevant persons and will be engaged in only with relevant persons. Persons who are not relevant persons must not act or rely on this report.

Hong Kong: This research report and marketing materials may be distributed in Hong Kong to institutional clients by Korea Investment & Securities Asia Limited (KISA), a Hong Kong representative subsidiary of Korea Investment & Securities Co., Ltd., and may not otherwise be distributed to any other party. KISA provides equity sales service to institutional clients in Hong Kong for Korean securities under its sole discretion, and is thus solely responsible for provision of the aforementioned equity selling activities in Hong Kong. All requests by and correspondence with Hong Kong investors involving securities discussed in this report and marketing materials must be effected through KISA, which is registered with The Securities & Futures Commission (SFC) of Hong Kong. Korea Investment & Securities Co., Ltd. is not a registered financial institution under Hong Kong's SFC.

Singapore: This report is provided pursuant to the financial advisory licensing exemption under Regulation 27(1)(e) of the Financial Advisers Regulation of Singapore and accordingly may only be provided to persons in Singapore who are "institutional investors" as defined in Section 4A of the Securities and Futures Act, Chapter 289 of Singapore. This report is intended only for the person to whom Korea Investment & Securities Co., Ltd. has provided this report and such person may not send, forward or transmit in any way this report or any copy of this report to any other person. Please contact Korea Investment & Securities Singapore Pte Ltd in respect of any matters arising from, or in connection with, the analysis or report (Contact Number: 65 6501 5600).

Copyright © 2023 KIS Vietnam Securities Corp. All rights reserved. No part of this report may be reproduced or distributed in any manner without permission of KIS Vietnam Securities Corp.